#### **EASY-PEASY-LEMON-SQUEEZY**

## FRAME PACK FIT-O-MATIC™

#### YOU WILL NEED THE FOLLOWING:

- 1) SCISSORS
- 2) CLEAR TAPE
- 3) RULER OR TAPE MEASURE

4) PIECE OF CARDBOARD OR CARD STOCK

5) 8.5" x 11" PAPER

- 6) A WORKING PRINTER
- 7) A BIKE OR 2 IN NEED OF A FRAME PACK
- 8) COLD BEER\*
- 9) SPRAY ADHESIVE\*
- 10) GLUE STICK\*

### **INSTRUCTIONS:**

## HAVE A SIP OF BEER.\*

SELECT 8.5 x 11 PORTRAIT MODE TO PRINT THIS PDF.

PRINT ALL PAGES AT 100% - BE SURE NOT TO SCALE.

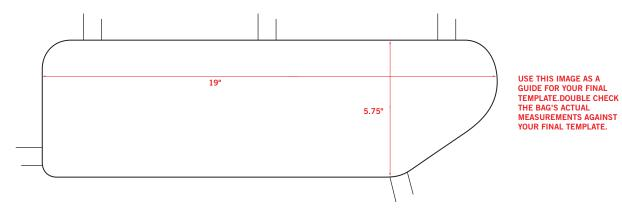
TAPE TOGETHER PAGES 2, 3, 4 USING MARKS TO ALIGN.

DOUBLE CHECK MEASUREMENTS BEFORE TESTING FIT.

OPTIONAL: THE PAPER TEMPLATE WORKS GREAT, BUT IF YOU WANT A MORE RIGID MODEL, PASTE TAPED-TOGETHER PIECES TO A PIECE OF CARDBOARD OR CARDSTOCK USING SPRAY ADHESIVE FOR A GLUE STICK.\*

CUT-OUT THE BAG SHAPE TO CREATE TEMPLATE TO DETERMINE BIKE FIT. GOOD LUCK FRIEND.

<sup>\*</sup> optional items & steps, but helpful





E-MAIL US A PHOTO OF YOU USING THIS TEMPLATE AND WE'LL GIVE YOU A HIGH-FIVE. E-MAIL US A PHOTO OF YOU USING THIS TEMPLATE AND A PHOTO OF YOUR INSTALLED FRAME PACK ON YOUR BIKE AND WE'LL SEND YOU A SPECIAL "BROS" HOOK-UP. GOOD LUCK. SEND SUBMISSIONS TO: banjobrothers.warrantydude@gmail.com

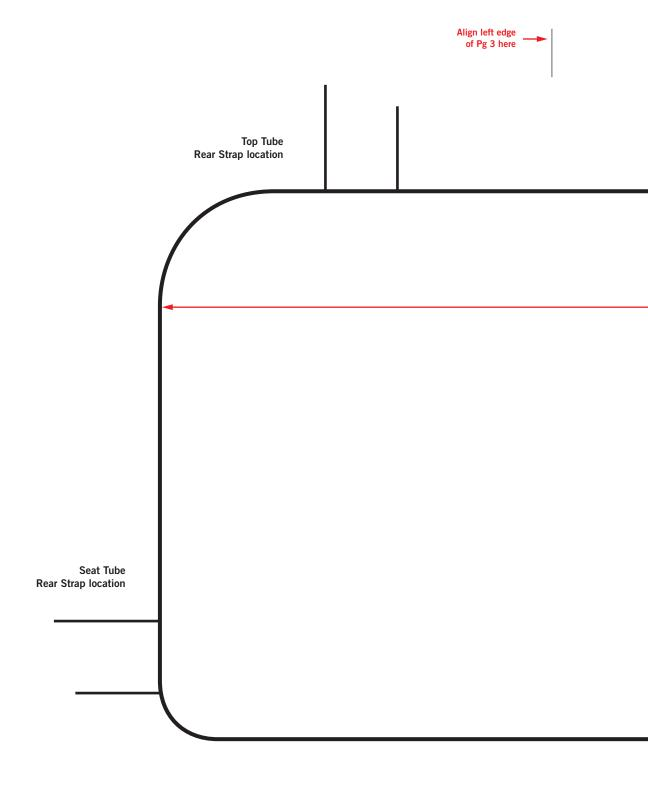


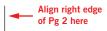
## **LARGE FRAME PACK #01071**

Weight: 1.0 lb.

Dimensions: 19" L x 5.75" H x 2" W Capacity: 200 cubic inches / 3.3 liters

Cut-to-length straps fit oversized tubes to 3" diameter







Cut out bag shape to determine proper frame fit



Top Tube Center Strap location

19"

# BANJO BROTHERS LARGE FRAME PACK #01071

Fit Tips: Banjo Brothers Frame Packs can be installed a couple of different ways; fat end of the bag toward the seat, or fat part toward the head tube, depending on your frame configuration.



5.75"