





RACER

STREETER

SPRINTER

Being rebellious is all about showing that desire to resist authority, control and convention. It's thumping V8s, burning rubber and rock music. It's the ultimate expression of personal freedom in a world of endless rules and regulations for those who enjoy classic muscle cars, love what they stand for and the way of life that era represents. It's about styling, substance and attitude that only vehicles with a muscular persona and cool heritage can deliver.

WHAT'S IN THE NAMES?

American car culture was born on the Saturday night cruise route, local drive-in, small town drag strips and dry lake beds across the country. With names like CRUISER, STREETER, SPRINTER and RACER, American Legend's 1-piece *CLASSIC MUSCLE SERIES* wheels reflect this enduring legacy.

STYLING: Modern edge on classic designs, with a signature deep dish and smooth lip look.

FITMENT: Specific offsets and backspacing for that muscular stance on your American classic.

FINISH: Precision crafted finishes and unsurpassed quality that must be seen in-the-flesh to be appreciated.



Visit our website for more finish options, information, galleries and to see how our wheels look on your car with our unique VISUALIZER tool!



The late '60's to the early '70's was the glory years of the muscle car era. Manufacturers slugged it out with crazy colors, wild styling, screaming engines and muscle-bound wheels. American Legend's **SPRINTER** captures all this power 'n' passion and merges it into a truly timeless design. Featuring a machined wheel face and lip with inner wheel spokes accented in black. Center cap included – Upgraded center caps also available.



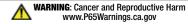
SPRINTER CAP INCLUDED

PART #	FINISH	SIZE	BOLT PATTERN	BACK SPACE	FRONT SPACE	RETAIL/EACH
ALS177006PBM	Gloss / Black	17x7	5x4	4.25" *	3.75"	\$180.00
ALS177006PBF	Gloss / Black	17x7	5x4.5	4.25" *	3.75"	\$180.00
ALS177006PBC	Gloss / Black	17x7	5x4.75	4.25" *	3.75"	\$180.00
ALS177006PBT	Gloss / Black	17x7	5x5	4.25" *	3.75"	\$180.00
ALS178000PBM	Gloss / Black	17x8	5x4	4.5"	4.5"	\$185.00
ALS178006PBF	Gloss / Black	17x8	5x4.5	4.75" *	4.25"	\$185.00
ALS178000PBC	Gloss / Black	17x8	5x4.75	4.5"	4.5"	\$185.00
ALS178000PBT	Gloss / Black	17x8	5x5	4.5"	4.5"	\$185.00
ALS187006PBM	Gloss / Black	18x7	5x4	4.25" *	3.75"	\$203.00
ALS187006PBF	Gloss / Black	18x7	5x4.5	4.25" *	3.75"	\$203.00
ALS187006PBC	Gloss / Black	18x7	5x4.75	4.25" *	3.75"	\$203.00
ALS187006PBT	Gloss / Black	18x7	5x5	4.25" *	3.75"	\$203.00
ALS18800PBM	Gloss / Black	18x8	5x4	4.5"	4.5"	\$207.00
ALS188006PBF	Gloss / Black	18x8	5x4.5	4.75" *	4.25"	\$207.00
ALS188000PBC	Gloss / Black	18x8	5x4.75	4.5"	4.5"	\$207.00
ALS188000PBT	Gloss / Black	18x8	5x5	4.5"	4.5"	\$207.00



GLOSS CLEAR / BLACK





#STAYREBELLIONS

CRUISER

American Legend **CRUISER** is the ultimate finishing touch for your street rod or custom. By combining original styling cues with a new millennia twist, it just looks right. No wonder it's a favorite! Features 10 bolt holes to accommodate 2 different bolt patterns. Includes flat wheel cap. Upgraded center caps also available.

PART #	FINISH	SIZE	BOLT PATTERN	BACK SPACE	FRONT SPACE	RETAIL/EACH
AC177006PPC	Polished	17x7	10-hole (5x4.75, 5x5)	4.25" *	3.75"	\$180.00
AC178000PPC	Polished	17x8	10-hole (5x4.75, 5x5)	4.5"	4.5"	\$185.00
AC187006PPC	Polished	18x7	10-hole (5x4.75, 5x5)	4.25" *	3.75"	\$203.00
AC188000PPDC	Polished	18x8	10-hole (5x4.75, 5x5)	4.5"	4.5"	\$207.00
AC189006PPDC	Polished	18x9	10-hole (5x4.75, 5x5)	5.25" *	4.75"	\$216.00
AC208512PPC	Polished	20x8.5	10-hole (5x4.75, 5x5)	5.25" **	4.25	\$300.00
AC201000PPC	Polished	20x10	10-hole (5x4.75, 5x5)	5.5"	5.5"	\$284.00
AC177006PSC	Silver	17x7	10-hole (5x4.75, 5x5)	4.25" *	3.75"	\$180.00
AC178000PSC	Silver	17x8	10-hole (5x4.75, 5x5)	4.5"	4.5"	\$185.00
AC187006PSC	Silver	18x7	10-hole (5x4.75, 5x5)	4.25" *	3.75"	\$203.00
AC188000PSDC	Silver	18x8	10-hole (5x4.75, 5x5)	4.5"	4.5"	\$207.00
AC189006PSDC	Silver	18x9	10-hole (5x4.75, 5x5)	5.25" *	4.75"	\$216.00
AC208512PSC	Silver	20x8.5	10-hole (5x4.75, 5x5)	5.25" **	4.25	\$300.00
AC201000PSC	Silver	20x10	10-hole (5x4.75, 5x5)	5.5"	5.5"	\$284.00
AC177006PCC	Chrome	17x7	10-hole (5x4.75, 5x5)	4.25" *	3.75"	\$280.00
AC188000PCDC	Chrome	18x8	10-hole (5x4.75, 5x5)	4.5"	4.5"	\$305.00
AC189006PCDC	Chrome	18x9	10-hole (5x4.75, 5x5)	5.25" *	4.75"	\$316.00
AC208512PCC	Chrome	20x8.5	10-hole (5x4.75, 5x5)	5.25" **	4.25	\$390.00
AC201000PCC	Chrome	20x10	10-hole (5x4.75, 5x5)	5.5"	5.5"	\$400.00
						-



POLISHED



SILVER W/ MACHINED LIP



CHROME



Rally Wheel Cap upgrades, replacement Wheel Caps, Lug nuts and Accessories also available. For options, details and more: **SEE PAGE 8**

PROJECT SPEC'S

1985 CHEVY C10 CRUISER / SILVER

TIRE SIZE

255/55 R18

275/45 R20

SUSPENSION

LOWERED

LOWERED

CHROME CAP INCLUDED (SHOWN WITH CUSTOM STRIPING)

SIZE (IN)

18 X 8

20 X 10

FR:

RR:



CAP1002C



* Wheel Offset - * = 6+, ** = 12+













RAVER Americ

American Legend RACER has a nostalgic design inspired by those postwar speed junkies who quenched their need for speed by hurtling across the endless expanses of Bonneville, El Mirage and Black Rock. American Legend's modern incarnation is old-school cool, looking equally at home on a traditional Jalopy as it does on a modern-day fairgrounds brawler. Includes chrome center cap.





GREY W/ MACHINED LIP



PART #	FINISH	SIZE	BOLT PATTERN	BACK SPACE	FRONT SPACE	RETAIL/EACH
ALR177006PGM	Grey	17x7	5x4	4.25" *	3.75"	\$180.00
ALR177006PGF	Grey	17x7	5x4.5	4.25" *	3.75"	\$180.00
ALR177006PGC	Grey	17x7	5x4.75	4.25" *	3.75"	\$180.00
ALR177006PGT	Grey	17x7	5x5	4.25" *	3.75"	\$180.00
ALR178000PGM	Grey	17x8	5x4	4.5"	4.5"	\$185.00
ALR178006PGF	Grey	17x8	5x4.5	4.75" *	4.25"	\$185.00
ALR178000PGC	Grey	17x8	5x4.75	4.5"	4.5"	\$185.00
ALR178000PGT	Grey	17x8	5x5	4.5"	4.5"	\$185.00
ALR187006PGM	Grey	18x7	5x4	4.25" *	3.75"	\$203.00
ALR187006PGF	Grey	18x7	5x4.5	4.25" *	3.75"	\$203.00
ALR187006PGC	Grey	18x7	5x4.75	4.25" *	3.75"	\$203.00
ALR187006PGT	Grey	18x7	5x5	4.25" *	3.75"	\$203.00
ALR188000PGM	Grey	18x8	5x4	4.5"	4.5"	\$207.00
ALR188006PGF	Grey	18x8	5x4.5	4.75" *	4.25"	\$207.00
ALR188000PGC	Grey	18x8	5x4.75	4.5"	4.5"	\$207.00
ALR188000PGT	Grey	18x8	5x5	4.5"	4.5"	\$207.00
ALR189006PGM	Grey	18x9	5x4	5.25" *	4.75"	\$216.00
ALR189006PGF	Grey	18x9	5x4.5	5.25" *	4.75"	\$216.00
ALR189006PGC	Grey	18x9	5x4.75	5.25" *	4.75"	\$216.00
ALR189006PGT	Grey	18x9	5x5	5.25" *	4.75"	\$216.00
				* 14/1	04	10.

4. #STAYREBELLIONS

* Wheel Offset - * = 6+, ** = 12+

American RAVER



* Wheel Offset - * = 6+, ** = 12+

PART #	FINISH	SIZE	BOLT PATTERN	BACK SPACE	FRONT SPACE	RETAIL/EACH
ALR177006PPM	Polished	17x7	5x4	4.25" *	3.75"	\$180.00
ALR177006PPF	Polished	17x7	5x4.5	4.25" *	3.75"	\$180.00
ALR177006PPC	Polished	17x7	5x4.75	4.25" *	3.75"	\$180.00
ALR177006PPT	Polished	17x7	5x5	4.25" *	3.75"	\$180.00
ALR178000PPM	Polished	17x8	5x4	4.5"	4.5"	\$185.00
ALR178006PPF	Polished	17x8	5x4.5	4.75" *	4.25"	\$185.00
ALR178000PPC	Polished	17x8	5x4.75	4.5"	4.5"	\$185.00
ALR178000PPT	Polished	17x8	5x5	4.5"	4.5"	\$185.00
ALR187006PPM	Polished	18x7	5x4	4.25" *	3.75"	\$203.00
ALR187006PPF	Polished	18x7	5x4.5	4.25" *	3.75"	\$203.00
ALR187006PPC	Polished	18x7	5x4.75	4.25" *	3.75"	\$203.00
ALR187006PPT	Polished	18x7	5x5	4.25" *	3.75"	\$203.00
ALR188000PPM	Polished	18x8	5x4	4.5"	4.5"	\$207.00
ALR188006PPF	Polished	18x8	5x4.5	4.75" *	4.25"	\$207.00
ALR188000PPC	Polished	18x8	5x4.75	4.5"	4.5"	\$207.00
ALR188000PPT	Polished	18X8	5x5	4.5"	4.5"	\$207.00
ALR189006PPM	Polished	18x9	5x4	5.25" *	4.75"	\$216.00
ALR189006PPF	Polished	18x9	5x4.5	5.25" *	4.75"	\$216.00
ALR189006PPC	Polished	18x9	5x4.75	5.25" *	4.75"	\$216.00
ALR189006PPT	Polished	18x9	5x5	5.25" *	4.75"	\$216.00



POLISHED

AMERICANLEGENDWHEELS.COM 5



American Legend's **STREETER** is the quintessential muscle car wheel. It's classic, yet fresh design takes the popular five-spoke configuration to a whole other level. Enabling it to look equally at home on a fastidious restoration, as it does on a full-house pro-touring machine. A wheel for all ages, which will never grow old. Polished center cap included.

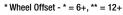




POLISHED



PART #	FINISH	SIZE	BOLT PATTERN	BACK SPACE	FRONT SPACE	RETAIL/EACH
S1177006PPM	Polished	17x7	5x4	4.25" *	3.75"	\$180.00
S1177006PPF	Polished	17x7	5x4.5	4.25" *	3.75"	\$180.00
S1177006PPC	Polished	17x7	5x4.75	4.25" *	3.75"	\$180.00
S1177006PPT	Polished	17x7	5x5	4.25" *	3.75"	\$180.00
S1178000PPM	Polished	17x8	5x4	4.5"	4.5"	\$185.00
S1178000PPF	Polished	17X8	5x4.5	4.5"	4.5"	\$185.00
S1178006PPF	Polished	17x8	5x4.5	4.75" *	4.25"	\$185.00
S1178000PPC	Polished	17x8	5x4.75	4.5"	4.5"	\$185.00
S1178000PPT	Polished	17x8	5x5	4.5"	4.5"	\$185.00
S1187006PPM	Polished	18x7	5x4	4.75" *	4.25"	\$185.00
S1187006PPF	Polished	18x7	5x4.5	4.75" *	4.25"	\$185.00
S1187006PPC	Polished	18x7	5x4.75	4.75" *	4.25"	\$185.00
S1187006PPT	Polished	18x7	5x5	4.75" *	4.25"	\$185.00
S1188000PPM	Polished	18x8	5x4	4.5"	4.5"	\$207.00
S1188000PPF	Polished	18X8	5x4.5	4.5"	4.5"	\$207.00
S1188006PPF	Polished	18x8	5x4.5	4.75" *	4.25"	\$207.00
S1188000PPC	Polished	18x8	5x4.75	4.5"	4.5"	\$207.00
S1188006PPC	Polished	18X8	5x4.75	4.75" *	4.25"	\$207.00
S1188000PPT	Polished	18x8	5x5	4.5"	4.5"	\$207.00



3





American STREETER



PART #	FINISH	SIZE	BOLT PATTERN	BACK SPACE	FRONT SPACE	RETAIL/EACH
S1189006PPM	Polished	18x9	5x4	5.25" *	4.75"	\$216.00
S1189006PPF	Polished	18x9	5x4.5	5.25" *	4.75"	\$216.00
S1189006PPC	Polished	18x9	5x4.75	5.25" *	4.75"	\$216.00
S1189006PPT	Polished	18x9	5x5	5.25" *	4.75"	\$216.00
S1208512PPF	Polished	20X8.5	5x4.5	5.25" **	4.25"	\$270.00
S1208512PPC	Polished	20X8.5	5x4.75	5.25" **	4.25"	\$270.00
S1208512PPT	Polished	20X8.5	5x5	5.25" **	4.25"	\$270.00
S1201000PPF	Polished	20x10	5x4.5	5.5"	5.5"	\$284.00
S1201000PPC	Polished	20X10	5x4.75	5.5"	5.5"	\$284.00
S1201000PPT	Polished	20X10	5x5	5.5"	5.5"	\$284.00





* Wheel Offset - * = 6+, ** = 12+

NHEEL CAPS & ACCESSORIES

				0	K	60	SPRCAP
CAP1002C	CAP1000	DC WK1012	WK101	3	WK	10120	
NHEEL L	APS						W
PART #	DESCRIPTION	STYLE / LOGO	MATERIAL	FINISH	QTY.	RETAIL	SPRMCAP
CRUISER							
CAP1002C	Cruiser Cap	No Logo	Metal	Chrome	EACH	\$29.00	
CAP1000C	Cruiser Cap	Chevy Bowtie	Metal	Chrome	EACH	\$39.00	1
WK1012	Rally Wheel Cap, Tall	Chevy Bowtie / Chevrolet Motor Division	Plastic	Chrome	EACH	\$50.00	V-
WK1012-4	Rally Wheel Cap, Tall	Chevy Bowtie / Chevrolet Motor Division	Plastic	Chrome	4 pc	\$180.00	OTODAD
WK1013	Rally Wheel Cap, Tall	No Logo	Plastic	Chrome	EACH	\$29.00	STCCAP
WK1013-4	Rally Wheel Cap, Tall	No Logo	Plastic	Chrome	4 pc	\$110.00	
WK10120	Rally Wheel Cap, Tall	Chevrolet Motor Division	Plastic	Chrome	EACH	\$50.00	
WK10120-4	Rally Wheel Cap, Tall	Chevrolet Motor Division	Plastic	Chrome	4 pc	\$180.00	
RACER / STREETE	R						STPCAP
STCCAP	Streeter / Racer Cap	No Logo	Metal	Chrome	EACH	\$29.00	INGLUDED
STPCAP	Streeter / Racer Cap	American Legend	Metal	Polished	EACH	\$39.00	
SPRINTER							536
SPRCAP	Sprinter Cap	American Legend	Plastic	Chrome	EACH	\$20.00	CODEWR
SPRMCAP	Sprinter Cap	Mustang	Metal	Chrome	EACH	\$39.00	SCREW & WRENCH SET





AMESSORIES

PART #	DESCRIPTION	MATERIAL	FINISH	RETAIL/EACH
VALVE STEMS				
VSC	Valve Stem	METAL	CHROME	\$1.50
VSB	Valve Stem	RUBBER	BLACK	\$1.50

DEALERINFO

INTERESTED IN BECOMING A DEALER?

At American Legend Wheels, we understand the importance of forging long-lasting and beneficial partnerships. We also know that the products you choose to sell and the businesses you partner with are a big decision. That's why we give you the power of choice, with options that are flexible enough to work with your business.

Our pricing level programs offer different tier discounts depending on your type of business. We are opening these programs to wholesale distributors, retailers, independent garages, body shops and dealership parts departments. Becoming an American Legend Wheel dealer allows you to receive the following benefits:

- Consumer Referrals and Dealer Listing on American Legend Wheels Website
- Displays, Banners and Marketing Material
- Usage of Images for Websites and Printed Material
- Customized Shipments (drop shipping, LTL, shipping company of your choice)











Unla Nuts



#901140



#371148S









#341140 #11496-16BLK

PART #	DESCRIPTION/ SEAT STYLE	LENGTH	HEX/SOCKET SIZE	THREAD	QTY / Each	RETAIL 5 PACK
OPEN END LUG NUT					LAGI	JFAUK
901140	OE Bulge Acorn	.75"	3/4"	7/16-18	\$2.00	\$10.00
901142	OE Bulge Acorn	.75"	3/4"	1/2-20	\$2.00	\$10.00
901145	OE Bulge Acorn	.75"	3/4"	12mm x 1.5	\$2.00	\$10.00
901148	OE Bulge Acorn	.75"	3/4"	14mm x 1.5	\$2.00	\$10.00
CLOSED END LUG N	IUTS - CHROME FI	NISH				
371140	Bulge Acorn	1.5"	3/4"	7/16-18	\$2.00	\$10.00
371142	Bulge Acorn	1.5"	3/4"	1/2-20	\$2.00	\$10.00
371145	Bulge Acorn	1.5"	3/4"	12mm x 1.5	\$2.00	\$10.00
371148	Bulge Acorn	1.5"	3/4"	14mm x 1.5	\$2.00	\$10.00
Coming Soon	Bulge Acorn	1.75"	3/4"	7/16-18	\$2.00	\$10.00
301142S	Bulge Acorn	1.75"	3/4"	1/2-20	\$2.00	\$10.00
301145S	Bulge Acorn	1.75"	3/4"	12mm x 1.5	\$2.00	\$10.00
301148S	Bulge Acorn	1.75"	3/4"	14mm x 1.5	\$2.00	\$10.00
Coming Soon	Bulge Acorn	2"	3/4"	7/16-18	\$2.00	\$10.00
701142B	Bulge Acorn	2"	3/4"	1/2-20	\$2.00	\$10.00
701145B	Bulge Acorn	2"	3/4"	12mm x 1.5	\$2.00	\$10.00
301173	Bulge Acorn	2"	3/4"	14mm x 2	\$2.00	\$10.00
SPLINE LUG NUTS						
341140	Spline, Chrome	1.5"	6 Spline	7/16-18	\$2.00	\$10.00
11496-16BLK	Spline Adapter	3.5"	Dual: 3/4", 13/16"		\$2.00	



1955 CHEVY BEL AIR 18" X 7" RACER - GREY W/ PLAIN RACER CAP #STCCAP & LUG NUTS INSTALLED



ACCOUNT REQUIREMENTS:

We will require your business to provide the following:

- 1. Completed American Legend Wheels Dealer Account Application Form
- 2. A letter on company letterhead stating your desire to become a Dealer for American Legend Wheels
- 3. A copy of your federal or state business license and resellers permit
- 4. Provide storefront photo of your business ("virtual or online businesses" do not qualify) and marketing strategy (how you plan on selling our products)
- 5. Copies of a local or national advertisement
- 6. Meet initial buy-in amount

CONTACT OUR DEALER TEAM:

Toll Free: 855.924.3100

Fax Line: 714.276.9908

Email:

mail: info@americanlegendwheels.com

Mailing 378 E. Orangethorpe Ave. Address: Placentia, CA 92870



WHEEL FITMENT (MIDE



With the help of our Visualizer, you can see just how good a set of American Legend Wheels will look on your car.

Either, pick from our huge archive of images by clicking, 'Year, Make, Model'. Or, upload a photo of your own car using the following simple steps;

- 1. Take a photo of your car (phone or camera) at a low, front 3/4 angle (See our video on choosing the best angle, plus other hints 'n' tips)
- 2. Transfer saved image to your desktop or laptop computer.
- 3. Click 'Add Photo' button on our Visualizer page, then either click to upload or drag 'n' drop your image.
- 4. Once photo is uploaded, simply select the year, make, model, submodel and wheel size to ensure correct fitment.
- 5. Your car not in our archive? Not a problem! Just select the closest year, make, model, submodel – then substitute archive image by uploading your own image. Done!



SEE HOW OUR WHEELS LOOK ON YOUR CAR!

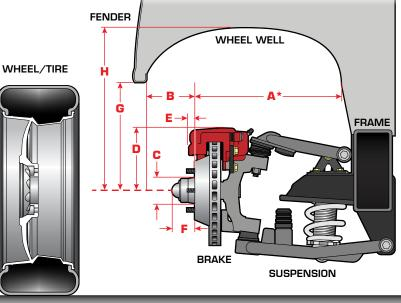




WHEEL & SUSPENSION MEASURING WORKSHEET

Determine the proper wheel & tire combination for your vehicle by using the worksheet below. A measuring tape, straight edge (such as a yard stick) and dial calipers are recommended for more accurate results.

FR	FRONT WHEEL SECTIONS							
		DRIVER SIDE	PASSENGER SIDE					
A	Mounting surface to first obstruction frame side*							
в	Mounting Surface to Inner Fender lip							
С	Hub Diameter							
D	"Brake Diameter: (Center of hub to top of caliper/drum x 2)"							
E	Protrusion of caliper past mounting surface							
F	Hub Length							
G	Fender Height from center of hub							
н	Wheel Well Height from center of hub							



*first obstruction that wheel ϑ tire may come in contact

CURRENT TIRE SIZE

GROUND

R	EAR WHEEL SECTION	DNS			
		DRIVER SIDE	PASSENGER SIDE]	FENDER
A	Mounting surface to first obstruction frame side*			WHEEL/TIRE	G WHEEL WELL
в	Mounting Surface to Inner Fender lip				$\square \qquad \longleftarrow \qquad \mathbf{B} \rightarrow \longleftarrow \qquad \mathbf{A}^* \longrightarrow \square$
С	Hub Diameter				F E→ ←
D	"Brake Diameter: (Center of hub to top of caliper/drum x 2)"				
E	Protrusion of caliper past mounting surface				
F	Fender Height from center of hub				
G	Wheel Well Height from center of hub				BRAKE
*firs	t obstruction that wheel &	tire may come in con	tact		SUSPENSION
A	DDITIONAL VEHICL	e info			GROUND
		FRONT	REAR		
	OLT PATTERN OLT # X DIAMETER)			NOTES	
W	HEEL STUD LENGTH				
_	AKE SYSTEM & DIA. ISC OR DRUM)				
	IRRENT WHEEL SIZE IAMETER X WIDTH)				
W	HEEL BACK SPACE				

NOTE: Wheel fitments derived from this form are based on your measurments and are strictly suggested sizes. It is crucial that you review all fitment information before ordering your wheels. American Legend Wheels is not responsible for errors in special fitments.

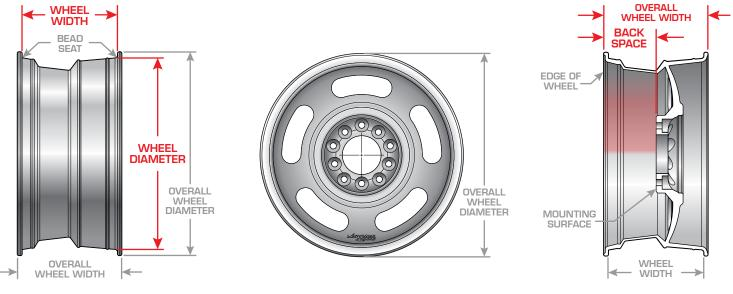
WHEEL FITMENT (MIDE

WHEEL WIDTH, DIAMETER, & BACKSPACE

Wheel width is the distance, in inches, measured from bead seat to bead seat across the barrel of the wheel. Wheel width is used to determine compatible tire sizes and directly affects a tire's contact patch with the ground. Depending on the width of the wheel, it will either enlarge or shrink your tire's contact patch, leading to changes in your vehicle's handling characteristics. The "overall wheel width" is used to determine the wheel backspace and front space measurements.

Wheel **diameter** is the distance, measured in inches, across the face of the wheel, from bead seat to bead seat and is used to determine compatible tire sizes. Only wheels and tires of the same diameter can be safely mounted and paired together along the same axle. As little as a half-inch difference in diameter can lead to unsafe and undesired results. The overall wheel diameter can vary depending on the wheel design and affect clearance.

Backspace is the measured distance from the wheel's mounting surface to the very back edge of the overall wheel width (not the inner bead face) and is often incorrectly referred to as offset (see Wheel Offsets). This measurement is important when identifying inner wheel clearance closest to the vehicle's frame and suspension components. Although related, backspace should not be confused with offset.



TIRE SIZES

TIRE SIZE CODE

Markings on the tire sidewall identifying standardized tire specifications and performance ratings. These include the vehicle class(P=Passenger Car, LT=Light Truck), section width(mm), aspect ratio(%), maximum speed rating, construction (R=Radial) and wheel diameter(inch).

SECTION WIDTH

The overall distance in millimeters measured from sidewall-to-sidewall of the tire when inflated – and not under load. Always wider than the tread width, although natural flex in the tire can allow the overall tire width to change depending on the wheel width it's being mounted to. Section width is labeled as the first number on the tire size code.

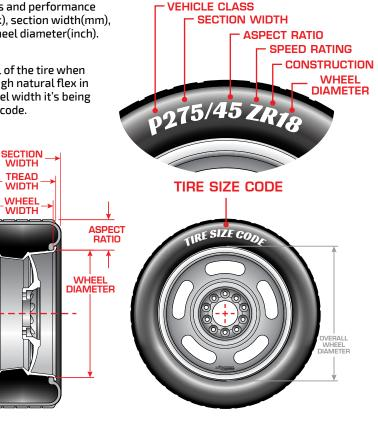
TREAD WIDTH

The distance between the two outer edges of a tire's tread. This is the tire's shoulder-to-shoulder width and is the section of tire that contacts the road surface.

ASPECT RATIO

The percentage of a tire's sidewall height to its section width (i.e. the 45 in 275/45 ZR18 indicates the height of the tire's sidewall is 45% of its section width.) This distance is measured from the top of the tire tread to the bottom of the tire bead. Also referred to as a tire's profile or series.

RECOMMENDED TIRE SECTION WIDTHS (MM)							
WHEEL WIDTH (IN.)	MINIMUM	IDEAL	MAXIMUM				
7.0"	195	205 or 215	225				
8.0"	215	225 or 235	245				
8.5"	225	235 or 245	255				
9.0"	235	245 or 255	265				
10.0"	255	265 or 275	285				

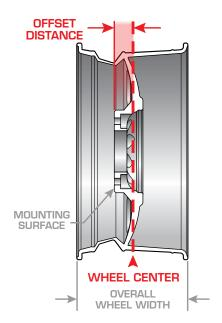


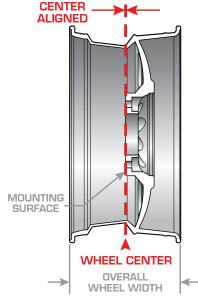


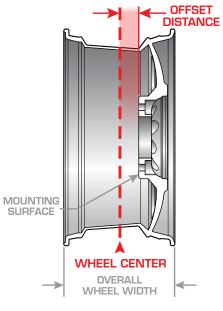
WHEEL FITMENT (MIDE

WHEEL OFFSETS

Wheel **offset** is the distance measured in millimeters from the wheel's centerline and the mounting surface of the wheel. Having the right offset is essential to proper wheel fitment. The offset distance determines where the tire and wheel assembly sit in relation to suspension components and the vehicle fenders. There are different types of offsets **negative**, **zero**, and **positive**. We offer specific offsets and backspacing for that muscular stance on your American classic.







NEGATIVE OFFSET

The mounting surface is positioned before the wheel's centerline, closer to the back of the wheel and the vehicles suspension.

ZERO OFFSET

The mounting surface position is aligned with the wheel's centerline. Back space and front space measurements will have equal dimensions.

POSITIVE OFFSET

The mounting surface is positioned past the wheel's centerline, closer to the face of the wheel. This layout commonly results in a higher backspace measurement.

OFFSET / BACKSPACE CONVERSION CHART



OFFSET/BACKSPACE CONVERSION CHART

	OFFSET (mm) TO BACKSPACE (inches) / 25.4 mm = 1 inch																										
		BACKSPACE																									
		3.25"	3.50"	3.75"	4.00"	4.25"	4.50"	4.75	5.00"	5.25"	5.50"	5.75"	6.00"	6.25"	6.50"	6.75"	7.00"	7.25"	7.50"	7.75"	8.00"	8.25"	8.50"	8.75"	9.00"	9.25"	9.50"
	5"	6	12	19	25	32	38	44	51	57	63	69	76		1												
	5.5"	0	6	12	19	25	32	38	44	51	57	62	69	76													
	6"	-6	0	6	12	19	25	32	38	44	51	57	62	69	76		,										
	6.5"	-12	-6	0	6	12	19	25	32	38	44	51	57	62	69	76		,									
	7"	-19	-12	-6	0	6	12	19	25	32	38	41	51	57	62	69	76		-								
	7.5"	-25	-19	-12	-6	0	6	12	19	25	32	38	41	51	57	62	69	76									
WIDTH	8"	-32	-25	-19	-12	-6	0	6	12	19	25	32	38	41	51	57	62	69	76								
ž	8.5"	-38	-32	-25	-19	-12	-6	0	6	12	19	25	32	38	41	51	57	62	69	76							
	9"	-44	-38	-32	-25	-19	-12	-6	0	6	12	19	25	32	38	41	51	57	62	69	76						
WHEEL	9.5"	-51	-44	-38	-32	-25	-19	-12	-6	0	6	12	19	25	32	38	41	51	57	62	69	76		-			
≥	10"	-57	-51	-44	-38	-32	-25	-19	-12	-6	0	6	12	19	25	32	38	41	51	57	62	69	76		_		
	10.5"	-63	-57	-51	-44	-38	-32	-25	-19	-12	-6	0	6	12	19	25	32	38	41	51	57	62	69	76			
	11"	-69	-63	-57	-51	-44	-38	-32	-25	-19	-12	-6	0	6	12	19	25	32	38	41	51	57	62	69	76		
	11.5"	-75	-69	-63	-57	-51	-44	-38	-32	-25	-19	-12	-6	0	6	12	19	25	32	38	41	51	57	62	69	76	
	12"	-81	-75	-69	-63	-57	-51	-44	-38	-32	-25	-19	-12	-6	0	6	12	19	25	32	38	41	51	57	62	69	76
	12.5"	-87	-81	-75	-69	-63	-57	-51	-44	-38	-32	-25	-19	-12	-6	0	6	12	19	25	32	38	41	51	57	62	69
	13"	-93	-87	-81	-75	-69	-63	-57	-51	-44	-38	-32	-25	-19	-12	-6	0	6	12	19	25	32	38	41	51	57	62
		3.25"	3.50"	3.75"	4.00"	4.25"	4.50"	4.75"	5.00"	5.25"	5.50"	5.75"	6.00"	6.25"	6.50"	6.75"	7.00"	7.25"	7.50"	7.75"	8.00"	8.25"	8.50"	8.75"	9.00"	9.25"	9.50"
			BACKSPACE																								

WHEEL FITMENT (MIDE

WHEEL BOLT PATTERNS

Bolt patterns are also referred to as stud pattern, bolt circle, or PCD(Pitch Circle Diameter). The first number refers to the number of studs/bolt holes, while the second number is the diameter of the imaginary circle that passes through the center of each stud(or bolt hole). Generally stated as 5 on 4 ½, or 5x4 ¾ – metric equivalents include 5x114.3 and 5x120.65. Some wheels have more than one set of bolt holes such as dual pattern wheels(total of 10 holes), which allows the same wheel to be fitted to vehicles with a different bolt pattern or PCD.





5-LUG PATTERN

DUAL PATTERN 5-LUG (10 HOLE)

5-lug bolt patterns can be difficult to measure since the bolt holes are not positioned directly across from each other. You can estimate the measurement by using a straight line from the backside of one hole to the center of the third bolt hole. To accurately measure and identify your bolt pattern, use the American Legend Wheels Bolt Pattern Template.

American Legend		5-LUG BOLT PATTERN CONVERSIONS (MM TO INCH)												
5 x 100 mm = 5	x 3.94" 5	(112 mm =	5 x 4.41"	5 X	127 mm = 5 x 5.5"	5)	150 mm =	5	x 5.91"					
5 x 101.6 mm = 5	x 4" 5	(114.3 mm =	5 x 4.5"	5 X	130 mm = 5 x 5.12	5 >	155 mm =	5	x 6.1"					
5 x 108 mm = 5	x 4.25" 5	(115 mm =	5 x 4.52"	5 X	135 mm = 5 x 5.3"	5 >	165.1 mm =	5	x 6.5"					
5 x 110 mm = 5	x 4.33" 5	120.65 mm =	5 x 4.75"	5 X	139.7 mm = 5 x 5.5"	5)	205 mm =	5	x 8.07"					

COMMON LUG NUT STYLES

IMPORTANT: It is crucial that the lug nut seat and the wheel lug seat match. If the lug nut seat type does not match the wheel seat type, it is possible that the lug nut could damage the wheel, or possibly cause the lug nut to loosen and the wheel to become unsecure.



TAPERED SEAT

Also known as Acorn or conical wheel nut. They're a modern, OEMstyle wheel nut that utilizes a tapered, cone-section on the end that matches the conical seat machined into the wheel's lug hole.



MAG SEAT

Also known as a flange nut. While often incorrectly used to describe a tapered seat, conical seat, or Acorn style wheel nut, Mag seat lug nuts can be identified by the long parallel shank section that extends into the wheel's center. This type of wheel nut is still commonly used on drag racing style wheels, as well as older-style mag wheels and must be used with a flat washer. Not to be used with wheels machined for tapered/conical seat wheel nuts.



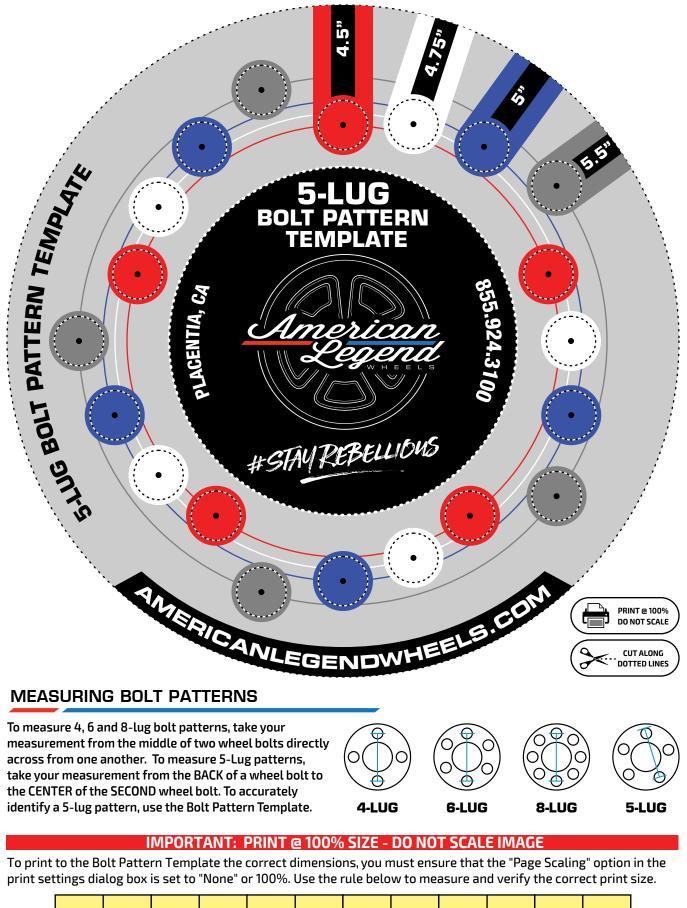
Before you install your wheels, It is very important to check your vehicle's recommended torque specifications and make sure the lug nut is torqued correctly. If overtightened, both the lug nut and the stud can be fatigued, possibly leading to failure.



FLAT SEAT A fairly common type of lug nut that has a flat, washer-like seat.

American

WHEEL FITMENT UMPE







EXCITING NEWS :: Classic Performance Products, Inc. (CPP) Acquires American Legend Wheels

Classic Performance Products, Inc. is pleased to announce the acquisition of American Legend Wheels from Motoractive USA, the US subsidiary of Motoractive Australia. "We have known Jim Ries and his team for several years, this purchase becomes both a logical and valuable addition to his current automotive operations," said Bruce Morrison, President of Motoractive USA. "In the meantime, we would like to thank our customers - we have enjoyed serving you over many years and we know that Jim and the CPP team will take the American Legend business to new levels of excitement." Classic Performance Products, Inc. (CPP) has been serving the classic car and truck industry since 1991. A leader in steering, brakes and suspension, Classic Performance Products, Inc. is excited to add a wide offering of cast wheels to the classic car and truck market with the same goal in mind – high quality parts at an affordable price. "This was an easy decision for us," owner Jim Ries said. "There are so many wheel options in the market but we feel that American Legend Wheels had all the qualities we were looking to offer in style, fitment and finish." As of April 1, 2019, Classic Performance Products, Inc. is the new home of American Legend Wheels. Day to day operations and contact information will remain the same at this time.

Toll Free: (855) 924-3100 | Email: info@americanlegendwheels.com 378 E. Orangethorpe Ave. Placentia, CA 92870









378 E. Orangethorpe Avenue Placentia, CA 92870

AMERICANLEGENDWHEELS.com



#STAY REBELLIOUS