

Building Codes & Inspection for Solar PV

Tuesday 11 May 2021



David Barrett – MPhil, MSc., CEM®











Codes





- If not correctly installed, commercial solar PV systems can cause damage to roof-tops, present serious hazards to beneficiaries and 3rd parties due to high voltages and currents and condition of panels always generating in sunlight. Ground mounted systems carry the same risks.
- Codes are therefore a preventative measure for system failures that could otherwise pose a hazard to life and property.
- SPV installation requires more than one type of code or specification for general safety.
- Inspections for compliance are then done against such codes or specifications.

Building Related Codes





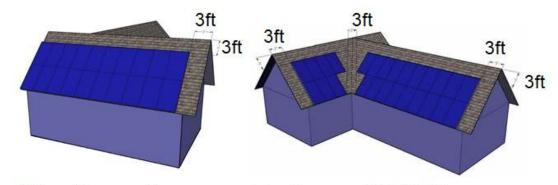
- Many of the building specific codes in the Caribbean do not incorporate grid-integrated solar PV into design, though under consideration.
- Various international standards can therefore be used as proxy for safe building integrated SPV systems and inspection procedures.
 - International Building Code (IBC) article 1503.2 and article 1507.2.9 make provisions for ensuring water proofing after roof penetrations.
 - *IBC article 1509.7.2* requires rooftop-mounted PV systems to not diminish fire classification of a roof system.
 - *IBC section 3403* requires that solar mounted solar PV systems not compromise the structural integrity of the original roofing structure. (In some cases a Structural Integrity Assessment [SIA] would be needed followed by structural reinforcement).







• International Fire Code (IFC) - article 605.11.3.2.1 and article 605.11.3.2.4 makes provisions for firefighters to access roofs and conduct ventilation operations by creating ft pathway for firefighters and leaving clearance from the apex to 3 ft below the ridge for fire department ventilation operations.




https://www.solarpowerworldonline.com/2018/04/know-your-codesfor-solar-mounting/

• National Electrical Code (NEC) 690 defines electrical safety requirements for PV systems including.

Building Code

- CARICOM Energy Efficiency Building Code provides guidance for new buildings under "Appendix CA-Solar ready Zone-Commercial" for commercial roof top under 5 stories (CA 101.1 – 103.8)
- Technical features for inspection include:
 - · Mechanical live and dead loads.
 - Conduit Interconnection Pathways.
 - International Fire Codes.
 - Electrical Service Reserved Space.
 - Other.





Electricity Codes





- Electricity Codes cover the guiding principles, operating procedures, and technical standards governing operation of the Grid and all interconnected Generating Facilities.
- Electricity Generation Codes and Supply Codes are part of the inspection tools to protect the grid and assure people safety during normal operations.





- Against the Codes, pre-commissioning and post-operation inspections can be executed to include end-to end verification of;
 - inputs to protective and control systems (breakers, fuses, transformers etc.);
 - correct processing of the inputs by protective and control systems and clearance of faults (e.g. anti-islanding systems); and
 - all outputs (breaker tripping and initiation, alarms, SCADA and telemetry etc.).
- Process may include physical inspection and testing of hardwired equipment and controls for effectiveness, and operation of software for functionality.
- Visual and programmatic performance testing may be applicable.





Transformer:

• Adequate insulation, required excitation and resistance level and polarity etc are achieved (verifiable equipment specifications may be required; limited testing).

Safety Equipment:

• Lightening arrestors, breakers and fuses, motorized switches, fireman "switch" should all be in place and operational (sample testing may be done).

Grounding:

 Verification of the plant's correct ground integration and interconnection with the T&D system. Confirmation of grounding method, connection points and rating etc.

System Relay:

Relay element settings to be calibrated and confirmed at AC connections.





Cables:

 Confirmation of correct AC and DC cable types, sizes and current/voltage capacities. Cables and enclosures should satisfy appropriate standards (e.g. 10 gauge [AWG] wires) (possible visible inspection and measurement).

Conduits and External Enclosures:

- Impact, water and UV resistant conduits (possible surface visual inspections).
- Enclosures should satisfy appropriate standards (e.g. weather resistant NEMA 3 4 gasketed enclosure; indoor or outdoor; protection against dust and rain).

<u>Software Protection, Control Logic and Timer Settings:</u>

Functional testing may be done.









Inverters:

 Performance tests to confirm parameters and correct grid sensing/responses.

Anti-Islanding:

• Anti-islanding features tested to ensure no leaks to grid during outage or other grid faults (possible live testing).

Fault Indicators:

• Test trips for alarms, switches and light indicators for system faults, breakers etc. (possibly live testing).

Synchronizing Systems:

• Verification of correct parameters for grid synchronizing controls (possible live measurement testing).







Voltage Phasing:

System check before delivery of power.

Operational Metering:

Confirmation that generator complies with technical standards, procedure and hardware for the required onsite metering as applicable (onsite inspection).

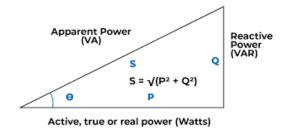
SCADA Interfacing:

Verification by the utility that the generator meets the requisite technical requirements for connections to the Operator's Supervisory Control and Data Acquisition (SCADA) system outstation in terms of electrical characteristics.



Secondary Load Testing:

 Confirmation of voltages, phasing and currents parameters for grid connection; confirmation of Power (MW), reactive power (MVAr) parameters.



12

<u>Transfer Trip</u>:

 Testing and verification of the communications software upstream system signaling for disconnect from grid distribution system; also SPV system generation braker responses (possible live testing).



Top-down or T-clamp cascading failure of module retention

Lack of vibration-resistant connections

Corner of the array overturned due to incorrect design for wind

Insufficient structural connection strength

Roof attachment connection failure

System struck by debris/impact damage, especially from liberated (dislodged) modules

Failure of the structural integrity of the roof membrane

PV module design pressure too low for environment

Similarities of Surviving Systems

Appropriate use/reliance on ballast and mechanical attachments

Sufficient structural connection strength

Through-bolted module retention or four top-down clips per module

Structural calculations on record

Owner's engineer with QA/QC program

Vibration-resistant module bolted connections





- Potentially > 571 MW of SPV installed (rooftops, parking canopies, and ground mounted) (Rocky Mountain Institute 2020).
- 2017 Hurricane season events with sustained wind speeds > 180 mph (290 km/hr.) category 5+ require new standards for exposed SPV systems.
- Inspections will consider the results for failed and intact systems to develop new resilient standards.

Source: Rocky Mountain Institute 2020





APPENDIX D PROJECT RESILIENCE CHECKLIS

Pre-inspection	n of the Rooftop
Roof type	Skylight locations are marked un the planual
Roof age	Equipment locations are marked on the plainer
Roof numbries	Other distruction locations we marked on the plannet
Building parapet well/height	Neerby debris risk meanby loose items on rooflog, avertisinging trees, etc.)
Drain locations are marked on the planted	
Project Win	d Load Inputs
Building beight assumptions are occurring	Project wind speed is accurate
Project ina company, topographic factor, and depresure offegory are occurate	Building joint tocarbons and sizes are accurate
Mischance Indicorn should be utilized in high wind to discurrent). No ballacted only systems.	essional Engineer of Record
Mischance Indicorn should be utilized in high wind to discurrent). No ballacted only systems.	essional Engineer of Record Has the project ongreser verified whether the local which persons from the wholl furnishes a required collections exceeds the market appearance for
Mechanical factorers should be utilized in high wind to discurrently. No bathetic-ently systems. Discussions with the Prof. [Does the project engineer have access to the bridding.]	essional Engineer of Record His the project organic will during best and project.
Mechanical factorers should be utilized in high wind to discurrent. No ballested only systems. Discussions with the Prof. Discussions with the Prof. Discussions with the professional design calculations to determine capacity? Has the project engineer reviewed the wind turner uniting of the receiving worder and its application to	essional Engineer of Record His the project originary writed whether the local wind pressure from the wind furner best and project calculations received the market page (feather tooking). His the project originary writed that the machinism and statistic footing? His the project originary writed that the machinism and statishing the character of the project originary or exceeds the applicable privacy in the harvor attachment recommendation?
Mechanical factorers should be utilized at high wind to obscurrent. No builded-any systems. Discussions with the Prof. Discussions with the Prof. Discussions to the facilities design calculations to determine capacity? Has the project engineer reviewed the wind burned leading of the recongression and the application to the project. Has the recking wender and the application to the project. Has the recking ventor supplied a rigidly, enumerously specific to their geometry their velocities the effective wind areas they accorde in the congress force, the which we are done in should be assumed to be a single.	essional Engineer of Record Has the project engineer verified whather the local wind pressure from the whole functions to project calculations exceeds the module specification for state, locating? Now the project engineer verified that the mechanical attachment scheme meets or exceeds the applicable annexum mechanical attachment scheme meets or exceeds the applicable annexum mechanical attachment scheme meets or exceeds the applicable annexum mechanical attachment recommendation? Size Appendix 80 from the project engineer verified that including practice incorporate of "surrent inrigations" identified in the

RMI Solar PV Resilience Checklist:

- Roof-top pre-inspection.
- Wind load inputs/assessments.
- Design and specification for mechanical fasteners.
- Engineering pre-conditions.
- Resilience of other hardware.



David Barrett - MPhil, MSc. CEM®





- Besides hardware and software compliance, the utility or regulator may require administrative compliance including:
 - Generation interconnection studies.
 - Schedule and procedures for all tests to be performed periodically by the Generator and System Operator.
 - Emergency plan.
 - Communication and reporting plan.
 - Schedule of responsibilities specifying the ownership and the responsibilities for Operation an Maintenance as jointly agreed by the System Operator and SPV Generator.
 - Generator maintenance schedules.
 - Regulator inspection reports, manufacturer's certifications, municipal approvals etc.





Thank you for your attention.



David Barrett, ENBAR Consulting +876 342 9996 (m) +876 366 2454 (m) dbarrett2@gmail.com