

Questions and comments to marketcall@saxobank.com

Disclaimer

The slides here that accompany the podcast will occasionally mention financial instruments that are not tradable for all retail clients, depending on the relevant appropriateness test. Financial instruments mentioned can range from low to high risk, and our thoughts on the market should not be viewed as investment recommendations, but inspiration and information to gain a better understanding of current market dynamics.



US equity market sees choppy session. TSLA and AAPL new cycle lows.



Saxo equity themes performance overview

Sorted on month-to-date return (updated as of 3 January 2023)

Theme	1D	1W	MTD	YTD	1Y	5Y
E-commerce	1.5	1.6	2.0	2.0	-55.3	28.2
China consumer & technology	1.4	0.8	1.4	1.4	-18.7	75.0
Gaming	0.8	1.8	_ 1.3	1.3	-26.4	77.8
China's little giants	1.1	2.0	1.1	1.1	-33.7	157.7
Logistics	0.1	-0.8	0.8	0.8	-6.3	100.6
Defence	-0.4	0.2	0.7	0.7	22.8	59.4
MSCI EM (USD)	0.7	0.5	0.7	0.7	-19.7	-8.9
Travel	0.0	0.0	0.3	0.3	-17.4	-16.2
Financial trading	0.0	0.8	0.3	0.3	-21.8	93.7
Women in leadership	-0.1	0.2	0.2	0.2	-20.6	89.1
Cyber security	0.1	2.7	0.1	0.1	-32.1	123.1
Mega Caps	-0.1	0.7	0.0	0.0	-23.8	96.9
MSCI World (USD)	-0.1	0.0	-0.1	-0.1	-18.4	32.1
India (GDRs)	-0.2	1.8	-0.2	-0.2	-9.9	47.6
Green transformation	-0.6	2.6	-0.4	-0.4	-55.0	147.4
Energy storage	-1.1	0.8	-0.4	-0.4	-38.8	312.8
Payments	-0.8	1.8	-0.5	-0.5	-40.3	41.8
Semiconductors	-0.8	0.2	-0.6	-0.6	-34.1	110.5
Renewable energy	-1.2	-1.1	-0.8	-0.8	-3.0	336.4
NextGen medicine	-1.2	2.7	-0.9	-0.9	-41.2	187.8
Nuclear power	-1.2	-0.5	-1.0	-1.0	-1.0	139.0
Commodities	-2.0	-2.9	-1.9	-1.9	21.9	87.6
Bubble stocks	-2.8	1.9	-2.8	-2.8	-55.5	122.4

Source: Bloomberg and Saxo



Slide 2 | Saxo Market Call | 04 January 2023

Tesla is the big story in equities...





FX: USD all over the map yesterday, AUD boosted on China coal story.

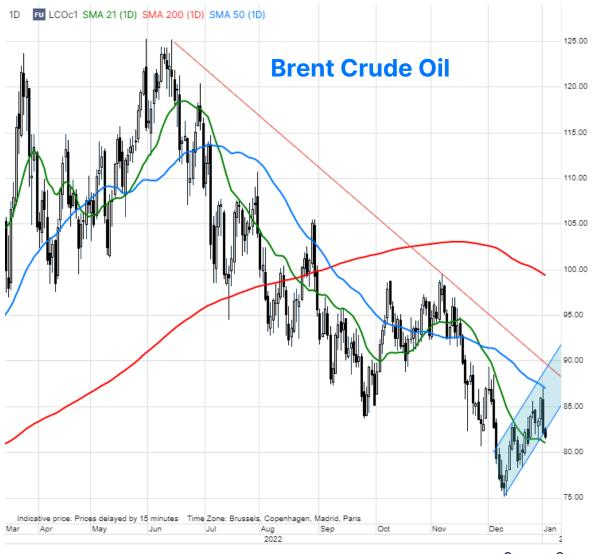


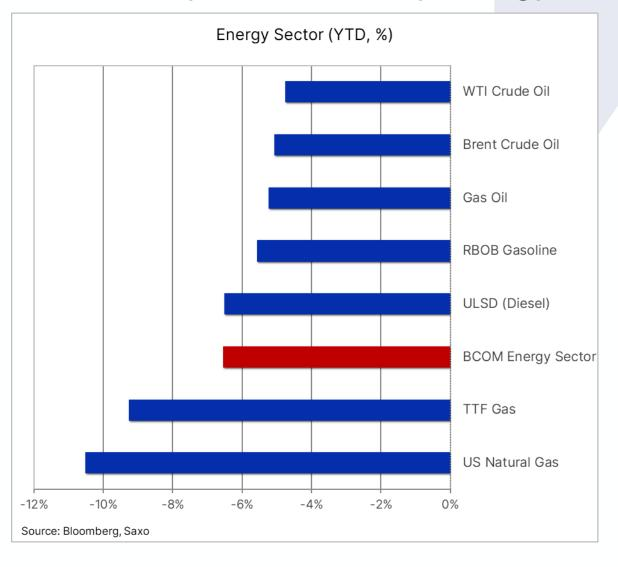
FX Boaı	rd - Tre	review of the 210 FX + CNH								SAXO BANK			
Aggregate	EUR	USD	CNH	JPY	GBP	CHF	AUD	CAD	NZD	SEK	NOK	XAU	XAG
Trends ->	0.3	-1.0	2.6	6.1	-2.0	0.3	1.8	-2.0	-0.9	-2.3	-2.5	4.9	3.7
2D Change	-1.2	1.0	1.8	1.1	0.4	-0.8	0.7	0.1	-0.4	-0.4	-2.3	2.9	0.8
5D Change	-1.7	0.2	2.5	3.2	0.1	-1.1	1.8	-0.6	-0.3	-0.6	-3.0	2.8	-0.4
↑ Mom		0.12	2.0		0.12		2.0	0.10			3.0	2.0	
I MOIII	entum												
Trend readi	ngs for las	t five wee	ks										
Date	EUR	USD	CNH	JPY	GBP	CHF	AUD	CAD	NZD	SEK	NOK	XAU	XAG
4-Jan	0.3	-1.0	2.6	6.1	-2.0	0.3	1.8	-2.0	-0.9	-2.3	-2.5	4.9	3.7
3-Jan	0.9	-1.0	2.0	5.9	-2.1	0.5	0.8	-1.9	-0.9	-2.0	-1.8	3.8	3.4
2-Jan	1.6	-2.0	0.8	5.0	-2.4	1.1	1.0	-2.1	-0.5	-1.9	-0.3	2.0	2.9
30-Dec	1.9	-2.0	0.4	3.9	-2.3	1.3	0.7	-2.0	-0.1	-1.7	0.0	1.9	3.2
29-Dec	2.0	-1.4	0.0	2.9	-2.2	1.9	0.3	-1.4	0.1	-1.7	-0.2	1.9	3.3
28-Dec	2.1	-1.2	0.1	2.9	-2.2	1.4	-0.1	-1.4	-0.6	-1.7	0.5	2.1	4.1
27-Dec	2.4	-1.4	0.3	4.3	-2.2	1.0	-0.6	-1.3	-1.3	-2.1	1.0	1.6	3.8
26-Dec	2.5	-1.2	0.2	5.3	-1.8	0.9	-1.0	-2.0	-1.1	-2.4	0.7	1.9	4.0
23-Dec	2.4	-1.2	-0.1	5.9	-1.8	1.4	-1.5	-2.4	-1.2	-2.1	0.6	2.6	4.6
22-Dec	2.2	-1.4	-0.1	6.3	-1.6	2.0	-2.2	-3.1	-1.2	-1.3	0.9	2.1	4.1
21-Dec	2.0	-1.9	0.2	5.5	-1.1	2.3	-2.5	-3.5	0.0	-1.2	0.6	0.8	2.8
20-Dec	2.3	-2.0	0.5	4.2	-0.2	2.2	-2.9	-4.1	1.4	-1.0	0.2	0.8	3.5
19-Dec	2.6	-1.8	0.5	0.8	0.1	2.1	-2.2	-4.5	2.5	-0.1	0.4	0.2	4.2
16-Dec	2.6	-2.2	0.5	0.6	0.6	1.7	-2.0	-5.1	2.7	0.3	0.7	1.0	5.4
15-Dec	2.4	-3.0	-0.1	0.0	1.4	1.8	-1.0	-5.5	2.6	1.2	0.8	1.4	5.3
14-Dec	1.4	-4.0	-0.5	0.6	2.3	0.8	0.3	-6.2	3.6	1.7	0.5	1.1	5.1
13-Dec	1.3	-3.5	-0.1	0.6	2.3	0.7	0.2	-6.1	4.3	1.4	-0.6	1.8	5.0
12-Dec	1.4	-2.8	0.8	0.6	2.6	0.9	-0.4	-6.2	4.4	1.2	-1.9	1.3	4.1
9-Dec	1.4	-3.1	1.1	1.4	2.2	0.7	-0.3	-6.7	4.6	1.0	-2.1	1.2	3.5
8-Dec	1.6	-3.1	1.5	1.7	2.2	0.4	-1.0	-6.5	4.3	1.0	-1.8	0.7	3.2
7-Dec	1.4	-3.0	1.7	2.4	2.4	0.3	-1.7	-6.8	4.4	0.8	-1.6	0.7	3.9
6-Dec	1.2	-3.2	1.3	2.7	2.3	0.2	-1.8	-6.6	4.2	0.7	-0.8	1.5	4.7
5-Dec	1.0	-3.9	0.3	3.3	2.5	-0.3	-1.4	-6.4	4.4	0.5	0.4	1.4	3.5
2-Dec	0.4	-4.5	-1.5	4.0	2.3	-0.4	-0.4	-6.1	4.9	0.5	1.5	0.2	2.2
1-Dec	0.4	-4.1	-1.7	2.9	1.9	-0.2	0.4	-5.4	4.3	0.4	1.9	0.0	0.8



Slide 4 | Saxo Market Call | 04 January 2023

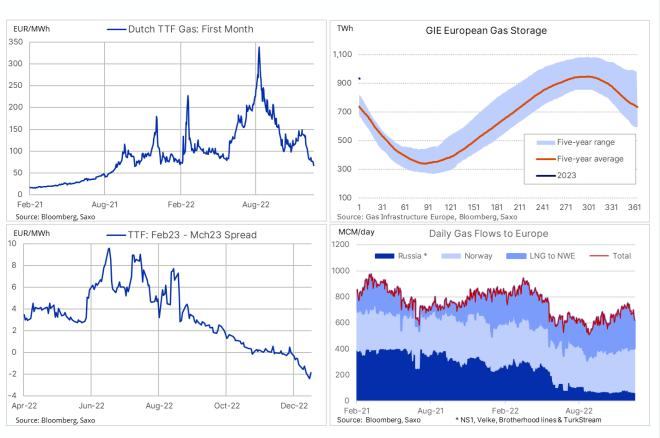
Commodity sector (ex. XAU, XAG, XPT) suffer early losses lead by energy

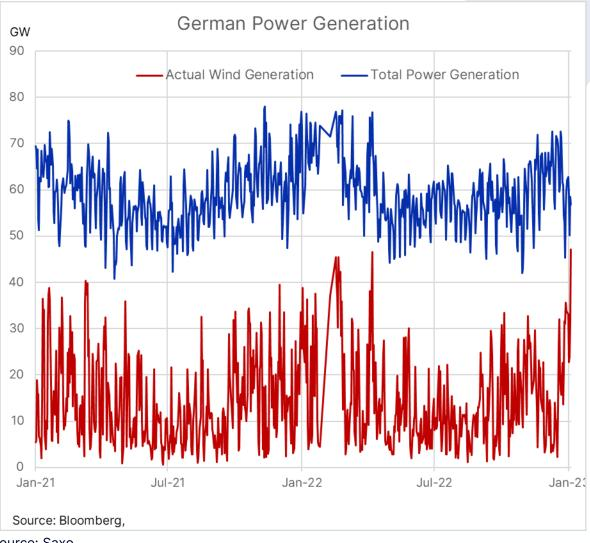






EU gas slumps below €70 on mild weather and production from renewables





Source: Saxo



Earnings Watch

Thursday: Walgreens Boots Alliance, Conagra Brands, Lamb Weston, Constellation Brands, RPM International

Friday: Naturgy Energy



2019 Y

2020 Y~

2021 Y

Current/LTM

2023 Y Est

2024 Y Est

In Millions of USD



Macro – calendar highlights

Today's Calendar Highlights (all times GMT)

0745 - France December Flash CPI

0815-0900 - Eurozone final December Services PMI

0930 – UK Nov. Consumer Credit/Mortgage Approvals

1500 - US Dec. ISM Manufacturing

1500 – US Nov. JOLTS Jobs openings

1900 - US FOMC Minutes

2130 – API's Weekly Crude and Fuel Inventory Report

0145 - China Dec. Caixin Services PMI

Upcoming Calendar Highlights (all times GMT)

THU: US Dec. ADP Payrolls Change, US Nov. Trade Balance

FRI: Eurozone Dec. CPI, Canada Dec. Employment Data, US Dec. Average Hourly Earnings, US Dec. Nonfarm Payrolls Change, US Dec. Unemployment Rate, US Dec. ISM Services

Longer term calendar highlights

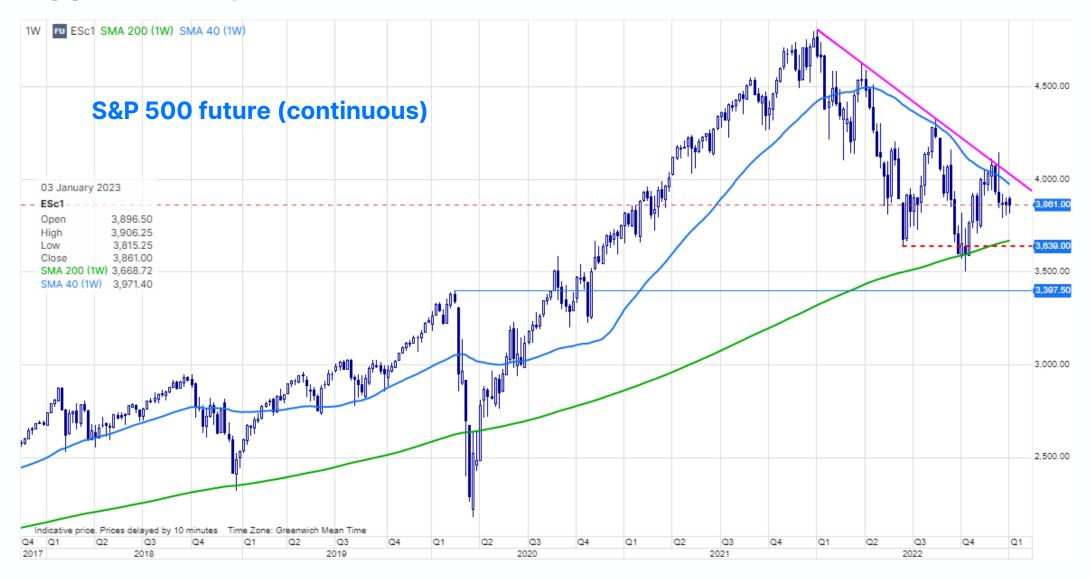
Jan 18 - Bank of Japan Meeting

Feb 1 – FOMC Meeting

Feb 2 – ECB Meeting, BoE Meeting



Appendix: 5-year chart of S&P 500 Index





Appendix: Where do you find the equity theme baskets?

