



MONTHLY HOUSING MARKET UPDATE

For media inquiries, please contact George McCabe with B&P Public Relations at (702) 325-7358 or gmccabe@bpadlv.com



Housing Snapshot



Units Sold

3,178

V -3.8%

Median Price Units Sold

\$425,000

+23.2%

New Listings

2,196

▼ -8.8%

Median Price
New Listings

\$435,000

+24.3%

Units Available

2,251

V -30.5%

Effective Availability

0.7 Months

-27.7%



Units

Condo/ Townhouse Units # Units Sold

827

+4.4%

Median Price
Units Sold

\$242,000

+30.1%

New Listings

609

▼ -1.0%

Median Price
New Listings

\$245,000

+25.7%

Units Available

387

▼ -66.4%

Effective Availability

0.5 Months

▼ -67.9%

Notes: Growth rates are compared to the prior year. Availability reflects inventory excluding those with offers.



Market Statistics



Single-Family Units



Condo/Townhouse Units

	Current Value December 2021	Growth From November 2021	Growth From December 2020	Current Value December 2021	Growth From November 2021	Growth From December 2020
Units Sold						
No. of Units Sold	3,178	-2.9%	-3.8%	827	-4.1%	+4.4%
Median Price of Units Sold	\$425,000	+1.2%	+23.2%	\$242,000	+0.8%	+30.1%
Average Price of Units Sold	\$506,537	+1.2%	+13.5%	\$267,617	+5.5%	+32.6%
New Listings						
No. of New Listings	2,196	-23.0%	-8.8%	609	-14.8%	-1.0%
Median Price of New Listings	\$435,000	+0.0%	+24.3%	\$245,000	+0.4%	+25.7%
Average Price of New Listings	\$559,509	+0.0%	+17.8%	\$259,997	-3.1%	+20.4%
Availability (Including Offers)						
No. of Units Available	5,710	-17.2%	-23.5%	1,322	-13.8%	-36.6%
Median Price of Units Available	\$460,000	+1.1%	+26.0%	\$245,000	+0.0%	+28.9%
Average Price of Units Available	\$713,220	+4.2%	+27.8%	\$288,777	+0.7%	+27.7%
Availability (Excluding Offers)						
No. of Units Available	2,251	-19.8%	-30.5%	387	-21.8%	-66.4%
Median Price of Units Available	\$545,000	+2.1%	+38.0%	\$245,000	-0.8%	+32.4%
Average Price of Units Available	\$936,485	+6.1%	+31.8%	\$341,356	+5.3%	+50.9%
Effective Months of Availability	0.7	-17.4%	-27.7%	0.5	-18.5%	-67.9%
Time on Market for Units Sold	December 2021	November 2021	December 2020	December 2021	November 2021	December 2020
0 - 30 days	75.1%	76.8%	66.9%	79.7%	79.8%	57.7%
31 - 60 days	15.1%	14.5%	17.4%	10.9%	11.0%	19.4%
61 - 90 days	5.9%	5.1%	7.2%	5.3%	5.3%	10.9%
91 - 120 days	2.0%	2.4%	3.0%	2.2%	2.4%	4.4%
121+ days	1.9%	1.2%	5.5%	1.9%	1.4%	7.6%

See notes, methodology and definitions on page 10.

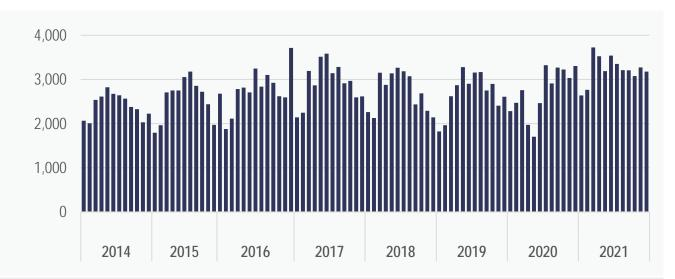


Single-Family Market Trends



3,178 Units

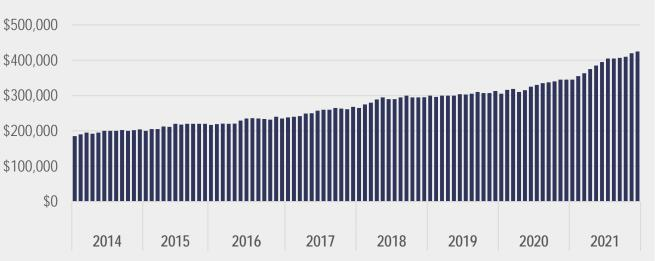
-2.9% vs. Prior Month -3.8% vs. Prior Year





\$425,000

+1.2% vs. Prior Month +23.2% vs. Prior Year



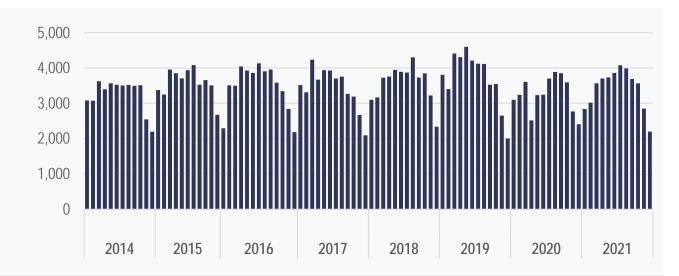


Single-Family Market Trends



2,196 Units

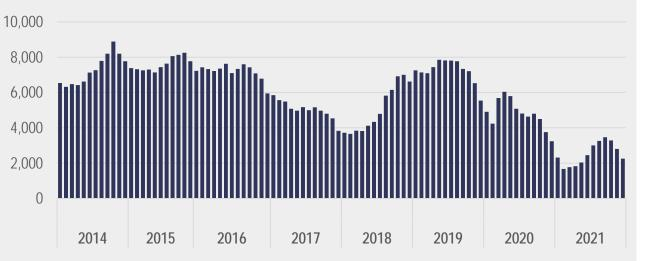
-23.0% vs. Prior Month -8.8% vs. Prior Year





2,251 Units

-19.8% vs. Prior Month -30.5% vs. Prior Year



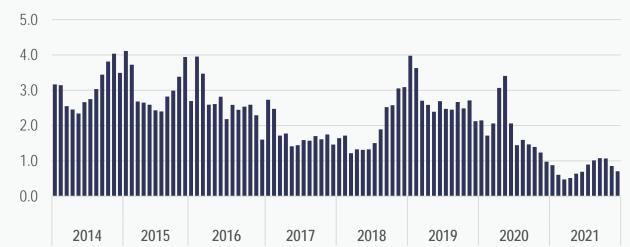


Single-Family Market Trends



0.7 Months

-17.4% vs. Prior Month -27.7% vs. Prior Year

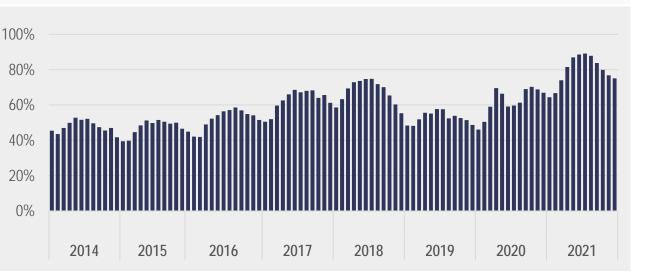




Time on Market: 30 Days or Less

75.1% of Closings

76.8% vs. Prior Month 66.9% vs. Prior Year



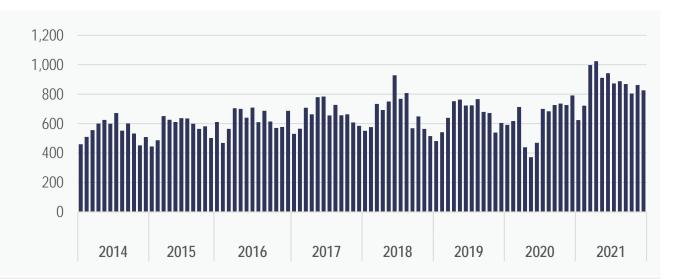


Condo/Townhouse Market Trends



827 Units

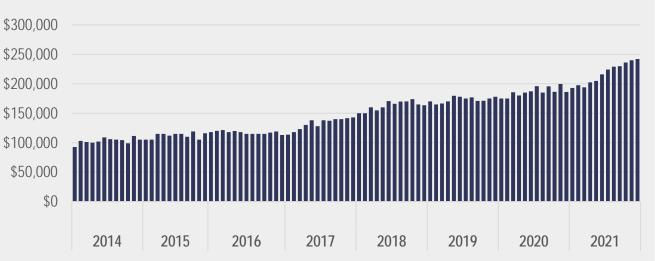
-4.1% vs. Prior Month +4.4% vs. Prior Year





\$242,000

+0.8% vs. Prior Month +30.1% vs. Prior Year



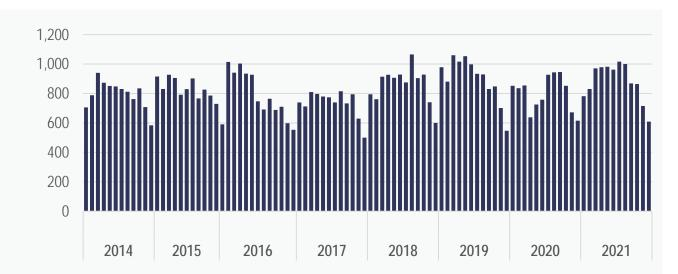


Condo/Townhouse Market Trends



609 Units

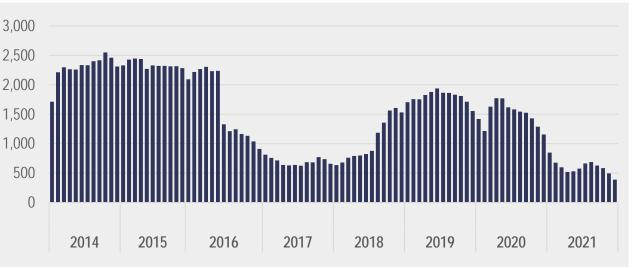
-14.8% vs. Prior Month -1.0% vs. Prior Year





387 Units

-21.8% vs. Prior Month -66.4% vs. Prior Year



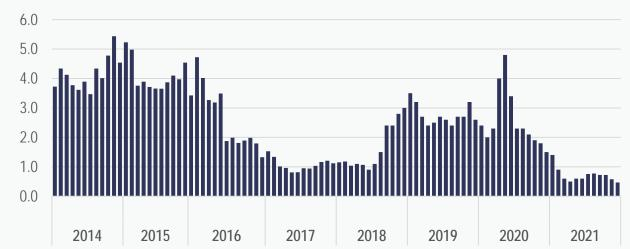


Condo/Townhouse Market Trends



0.5 Months

-18.5% vs. Prior Month -67.9% vs. Prior Year

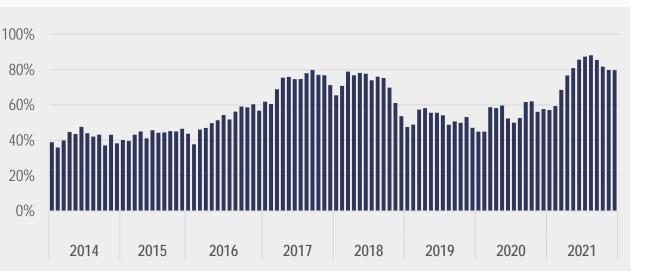




Time on Market: 30 Days or Less

79.7% of Closings

79.8% vs. Prior Month 57.7% vs. Prior Year





Notes, Methodology and Definitions

Source: LAS VEGAS REALTORS® // (702) 784-5000 // 6360 S. Rainbow Blvd.; Las Vegas, NV 89118

www.lasvegasrealtor.com

Territorial Jurisdiction: Clark, Nye, Lincoln and White Pine Counties, Nevada, and such other areas as from time to time may be allocated to

the LVR by the Board of Directors of the National Association of REALTORS®

Media Contact Information: George McCabe, B&P Public Relations // (702) 325-7358 // gmccabe@bpadlv.com

Methodology and Disclaimer: This data is based on information from the LAS VEGAS REALTORS® (LVR) Multiple Listing Service (MLS). This

information is deemed reliable but is not guaranteed. MLS collects, compiles and distributes information about homes listed for sale by its subscribers who are real estate agents. MLS subscription is available to all real estate agents licensed in Nevada, but is not available to the general public. Not all licensed agents subscribe to the MLS. MLS does

not include all new homes available or listings from non-MLS agents, nor does it include properties for sale by owner.

Definitions:

Units Sold: Actual closings/recordings (not contracts) during the reporting period

New Listings: Units that were initially listed in the MLS for sale during the reporting period

Availability: The number of units available at the end of the reporting period

Availability Including Offers: Units listed as available that have pending or contingent offers in place

Availability Excluding Offers: Units listed as available that do not have any pending or contingent offers in place

Effective Months of Inventory: Reflects the number of units available (excluding offers) divided by the number of sales during the reporting period

REALTO NEAR PRACTICES

LVR Board of Directors

2021



Aldo M. Martinez



Brandon Roberts
PRESIDENT-ELECT



Jillian Batchelor



Yared Rivera



Tom Blanchard
IMMEDIATE PAST PRESIDENT



Wendy DiVecchio
CHIEF EXECUTIVE OFFICER



Lee Barrett DIRECTOR



Christina Chipman DIRECTOR



Shawn Cunningham DIRECTOR



Stephanie Grant DIRECTOR



Randy Hatad DIRECTOR



George Kypreos DIRECTOR



Petra Latch CALV PRESIDENT



Shane Nguyer DIRECTOR



Shanta Patton DIRECTOR



Merri Perry DIRECTOR

About LVR

LVR was founded in 1947 and provides its more than 15,000 local members with education, training and political representation. The local representative of the National Association of REALTORS®, LVR is the largest professional organization in Southern Nevada. Each LVR member receives the highest level of professional training and must abide by a strict code of ethics.



6360 S. Rainbow Blvd. Las Vegas, Nevada 89118 (702) 784-5000

www.LasVegasRealtor.com

