

JRC TECHNICAL REPORTS

Weak signals in Science and Technologies in 2021

Technologies at a very early stage of development that could impact the future

Olivier Eulaerts, Geraldine Joanny, Sotiris Fragkiskos, Marcelina Grabowska, Stefano Brembilla, Davide Rossi, Gabriel Nicula, Sergio Perani



This publication is a Technical report by the Joint Research Centre (JRC), the European Commission's science and knowledge service. It aims to provide evidence-based scientific support to the European policymaking process. The scientific output expressed does not imply a policy position of the European Commission. Neither the European Commission nor any person acting on behalf of the Commission is responsible for the use that might be made of this publication. For information on the methodology and quality underlying the data used in this publication for which the source is neither Eurostat nor other Commission services, users should contact the referenced source. The designations employed and the presentation of material on the maps do not imply the expression of any opinion whatsoever on the part of the European Union concerning the legal status of any country, territory, city or area or of its authorities, or concerning the delimitation of its frontiers or boundaries.

Contact information

Email: <u>JRC-TIM-SUPPORT@ec.europa.eu</u>

https://www.timanalytics.eu

EU Science Hub

https://joint-research-centre.ec.europa.eu

JRC 129501

EUR 31171 EN

PDF ISBN 978-92-76-55597-1 ISSN 1831-9424 <u>doi:10.2760/700257</u> KJ-NA-31-171-EN-N

Luxembourg: Publications Office of the European Union, 2022

© European Union, 2022



The reuse policy of the European Commission documents is implemented by the Commission Decision 2011/833/EU of 12 December 2011 on the reuse of Commission documents (OJ L 330, 14.12.2011, p. 39). Unless otherwise noted, the reuse of this document is authorised under the Creative Commons Attribution 4.0 International (CC BY 4.0) licence (https://creativecommons.org/licenses/by/4.0/). This means that reuse is allowed provided appropriate credit is given and any changes are indicated.

For any use or reproduction of photos or other material that is not owned by the European Union, permission must be sought directly from the copyright holders. The European Union does not own the copyright in relation to the following elements:

- Cover page illustration: $\ensuremath{\mathbb{C}}$ Alex - stock.adobe.com

How to cite this report: Eulaerts et al., Weak signals in Science and Technologies in 2021, Publications Office of the European Union, Luxembourg, doi:10.2760/700257, JRC129501

Contents

Αb	strac	t	. 1		
Ac	know	ledgements	. 2		
1	Intro	oduction	. 3		
2	Weak Signals				
	2.1 Engineering & Physics				
	2.2 Information & Communication technologies				
	2.3	Materials	25		
	2.4	Agriculture & Environment	35		
	2.5 Medicine and Biotechnology				
	2.6	Societal issues	52		
	2.7	Energy	57		
3	Met	hodology	65		
	3.1	Data	65		
	3.2	Detection of raw weak signals	65		
		66			
	3.3	Selection of relevant weak signals	66		
Lis	st of f	figures and tables	73		

Abstract

Early identification of today's emerging technologies is key for the design of new policies by policymakers, who need to be made aware of potentially disrupting technologies or scientific development as early as possible to develop well-fitted policies that secure both a stable business environment for industrial actors and a safe and secure society for citizens to live in.

This report is the third annual report on weak signals in technology and science published by the Joint Research Centre and presents a list of 93 weak signals in 2021. These early signs of emerging technologies or products were detected using text mining, clustering techniques and scientometric indicators applied on a corpus of peer-reviewed scientific publications (Scopus).

These 93 weak signals have been grouped in seven topics and online thematic dashboards are available to the user to further explore the weak signals.

Some observations can be made on the weak signals detected this year. First, Europe has been found to contribute significantly, in terms of scientific publications, to weak signals related to ICT, Societal issues, Medicine and Biotechnology, Agriculture & Environment.

For weak signals related to Engineering & Physics, the leadership of European organisations is not as strong but the EU is still well positioned when it comes to scientific publications in roughly half of the weak signals (e.g. for atomic scale manufacturing, spectrometry, twistronics or autonomous surface ships).

When it comes to weak signals related to Energy and Materials, Chinese organisations are clearly leading in terms of numbers of scientific publications. Nonetheless, Europe contributes significantly to 8 of the 29 signals (e.g. Calcium batteries, Multi energy grid, Nickelate superconductors or Twisted layer graphene).

Finally, looking at the patenting activity for the weak signals shows that the number of patents applications by European organisations is systematically behind those of China and the US. This is observed even for topics in which Europe has a clear leading role in scientific publications. Although some additional quality indicators could be considered to nuance this observation (differences in the quality of applications in different jurisdictions, extensions to additional territories, number of patents retrieved actually too low to draw a significant conclusion, software not patentable in Europe, etc.), this nevertheless confirms the trend that has been observed in the two previous JRC weak signal reports¹ i.e. that European R&D organisations active in the development of the reported weak signals are less prone to patent early-stage research and technologies than Chinese or US-based organisations.

-

¹ See references 9,10 and 11.

Acknowledgements

The authors would like to thank Ralf Herold, Ana Cruz, Barbara Zietek and Philip Hines from the Horizon Scanning, Regulatory Science and Innovation Task Force at the European Medicines Agency for their contribution to this report.

1 Introduction

Technology emergence

Considering the societal and market disruption potential related to the emergence of new technologies, their early identification is of strategic importance for the design of new policies at European and national levels². In a time of accelerating technological change and hyperconnectivity, early awareness of potentially disrupting technologies or scientific development gives indeed policy makers more time to design well-fitted policies that secure both a stable business environment for industrial actors and a safe and secure society for citizens to live in^{3,4}. In addition, the early design of policies that encourage and frame the development of emerging technologies can lead to new knowledge and new markets⁵. It is therefore not surprising that forward-looking activities have taken a growing role in policy-making processes since the 1990's⁶. Among other methods, technology foresight has gained a lot of momentum, mirroring the increasing pace of technological innovation and its deepening penetration into our daily life. In particular, technology foresight is central to support policy-making mechanisms in areas impacted by the development of these new technologies and innovations, which today is de facto most policy areas

Technology foresight aims at the early identification of emerging scientific and technological issues as its aim is to capture the development trends and frontier areas of future science and technology. Traditionally, technology foresight is performed through qualitative processes involving scientists, technologists, futurologists, and other experts. In the last decade, there has been a staggering interest among academics in the identification of emerging technologies through the use of data⁷. In that context, scientometric techniques are often considered to perform technology foresight⁸. Indeed, while historically scientometric methods have been mainly used in order to trace back academic journal citation, they can also be used nowadays to not only understand the past but also to forecast the future⁹. Scientometrics analyses are often performed using bibliometrics techniques as it allows the measurement of texts and information and enable researchers to explore, organize and analyse large amounts of data to identify 'hidden patterns' ¹⁰. Bibliometrics techniques are based on applying mathematical and statistical methods to scientific publications, books and other media of communication ¹¹ are used extensively in the quest for detecting emerging technologies ^{12,13}.

2 Bakhtin, P., Saritas, O., Chulok, A. et al. Trend monitoring for linking science and strategy Scientometrics 111, 2059–2075 (2017).

³ Martin, B.R., Technology Analysis & Strategic Management, Volume 7, Issue 2, 1 January 1995, Pages 139-168, Foresight in Science and Technology.

⁴ Henry Small, Kevin W. Boyack, Richard Klavans, Identifying emerging topics in science and technology, Research Policy, Volume 43, Issue 8, 2014, Pages 1450-1467.

⁵ Martin, B. R. (1995). Foresight in science and technology. Technology Analysis and Strategic Management, 7(2), 139–168.

⁶ I. Miles, The development of technology foresight: a review, Technol. Forecast. Soc. Change, 77 (9) (2010), pp. 1448-1456.

⁷ Rotolo, D., Hicks, D., & Martin, B. R. (2015). What is an emerging technology?. Research policy, 44(10), 1827-1843.

⁸ Daim, T. U., Rueda, G., Martin, H., & Gerdsri, P. (2006). Forecasting emerging technologies: Use of bibliometrics and patent analysis. Technological forecasting and social change, 73(8), 981-1012.

⁹ Morris, S., DeYong, C., Wu, Z., Salman, S., & Yemenu, D. (2002). DIVA: a visualization system for exploring document databases for technology forecasting, Computers & industrial engineering, 43(4), 841-862.

¹⁰ M.J. Norton, Introductory concepts in information science; Information Today Inc., for the American Society for Information Science, Medford, NJ: 2000, v, 127, [3] pp.

¹¹ Pritchard A., Statistical bibliography or bibliometrics?, Journal of Documentation, 25 (4) (1969), pp. 348-349

¹² John Mingers, Loet Leydesdorff; A review of theory and practice in scientometrics, European Journal of Operational Research, Volume 246, Issue 1, 2015, Pages 1-19.

Other scientometric approaches use for example patent databases to detect the emergence and maturation of technologies^{14,15}, text mining of online news articles from the Web¹⁶, network analysis^{17,18}, the use of information extracted from internet¹⁹, other alternative data sources like social media²⁰, or mixed approaches e.g. combining citations indicators and count of online clicks on scientific publications platforms to determine the prominence of scientific topics²¹. The recent contest organised by the Georgia Institute of Technology, where contestants applied more than 19 different scientometric techniques to predict highly active research topics using 10 years of scientific publications, shows how dynamic the field of data-driven technology foresight is today²².

Technological foresight at JRC

Within the European Commission, the Joint Research Centre, acting at the interface between science and policy making, is the main provider of technological foresight studies to policy makers. At JRC, technological foresight is a multidisciplinary activity and combines a "qualitative" approach, involving expert's opinions, and a data-driven "quantitative" approach involving hard data analysis.

Through its "qualitative" foresight activities, the JRC brings together relevant experts and stakeholders to develop anticipatory knowledge and collect insights on possible alternative futures. As many policy fields have a technological component, these scenarios for the future are used to support policy-makers with long-term implications and opportunities on technological development²³.

Broad and granular scanning of technology development are usually performed through qualitative foresight. In the spirit of Foresight 2.0 which foster complementary approaches to foresight studies²⁴, JRC started to develop in 2018 an in-house quantitative process for technology foresight. This data-oriented approach aims at detecting early signs of emerging technologies or of scientific developments (weak signals²⁵) using a mix of text mining

- 13 Abercrombie, R.K., Udoeyop, A.W. & Schlicher, B.G. A study of scientometric methods to identify emerging technologies via modeling of milestones. Scientometrics 91, 327–342 (2012).
- 14 Changyong Lee, Ohjin Kwon, Myeongjung Kim, Daeil Kwon, Early identification of emerging technologies: A machine learning approach using multiple patent indicators, Technological Forecasting and Social Change, Volume 127, 2018, Pages 291-303.
- 15 Liu, S. J., & Shyu, J. (1997). Strategic planning for technology development with patent analysis. International journal of technology management, 13(5-6), 661-680.
- 16 Janghyeok Yoon, Detecting weak signals for long-term business opportunities using text mining of Web news, Expert Systems with Applications, Volume 39, Issue 16, 2012, p. 12543-12550.
- 17 Huang, L., Chen, X., Ni, X., Liu, J., Cao, X., & Wang, C. (2021). Tracking the dynamics of co-word networks for emerging topic identification. Technological Forecasting and Social Change, 170, 120944.
- 18 Fefie Dotsika, Andrew Watkins, Identifying potentially disruptive trends by means of keyword network analysis, Technological Forecasting and Social Change, Volume 119, 2017, p.114-127, ISSN 0040-1625,
- 19 Dirk Thorleuchter, Dirk Van den Poel, Weak signal identification with semantic web mining, Expert Systems with Applications, Volume 40, Issue 12, 2013, Pages 4978-4985, SSN 0957-4174.
- 20 X. Zhou et al., "Identifying and Assessing Innovation Pathways for Emerging Technologies: A Hybrid Approach Based on Text Mining and Altmetrics," in IEEE Transactions on Engineering Management, vol. 68, no. 5, pp. 1360-1371, Oct. 2021.
- 21 https://joint-research-centre.ec.europa.eu/system/files/2018-06/fta2018-paper-b3-rota.pdf
- 22 Alan L. Porter, Denise Chiavetta, Nils C. Newman, Measuring tech emergence: A contest, Technological Forecasting and Social Change, Volume 159, 2020.
- 23 See for example the 2022 Strategic Foresight Report "Twinning the green and digital transitions in the new geopolitical context" at https://ec.europa.eu/info/strategy/strategic-planning/strategic-foresight/2022-strategic-foresight-report_en#documents
- 24 Schatzmann, J., Schäfer, R. & Eichelbaum, F. Foresight 2.0 Definition, overview & evaluation. Eur J Futures Res 1, 15 (2013).
- 25 Mari Holopainen, Marja Toivonen, Weak signals: Ansoff today, Futures, Volume 44, Issue 3, 2012, Pages 198-205,

techniques and scientometric indicators applied on a corpus of peer-reviewed scientific publications or patents^{26,27,28}. More information about the process can be find in Chapter 3 of the present report.

In addition to the weak signals reports published in 2019 and 2020^{29,30,31}, weak signals of technology emergence detected through this data driven process have also been used to feed various foresight processes in the Commission and related institutions (see for example the two public reports on border control technologies³² and horizon scanning for nuclear safety and security³³).

Tool and data

The 93 weak signals presented in this report are the result of a detection process ran by the JRC during the first quarter of 2022 on a corpus of peer-reviewed scientific publications using TIM Trends³⁴. This software combines text mining techniques with computational and data visualisation means and has been specifically designed by JRC to detect weak signals of emerging technologies or new scientific topics.

The weak signals were detected by analysing data from the Scopus collection of scientific publications (from 1996 to 2020), following a methodology combining text mining, scientometrics and domain knowledge (read more about the methodology in section 3). Domain knowledge for the weak signals related to biotechnologies, medicine and health was provided by the European Medicine Agency. It is important to note that the list of weak signals is not exhaustive and may also contain signals that will never lead to new technologies or innovations.

Dashboards

Thematic dashboards are available online for deeper exploration of the weak signals, through visualisations based on the collection of documents (peer-reviewed scientific publications, patents and EU funded research projects) associated to each of them. The dashboards offer many features to quickly grasp the main characteristics of each signal: what the signal is about, which organisations are active in the field, what countries are involved, what is the dynamics and the trajectory of the research, etc. The dashboard have been set up in the TIM Technology system³⁵ and can be accessed here:

²⁶ G. Joanny, S. Perani, O. Eulaerts, Detection of disruptive technologies by automated identification of weak signals in technology development. Proceedings of the ISSI, International Society for Scientometrics and Informetrics (2019), pp. 2644-2645.

²⁷ A. Moro, E. Boelman, G. Joanny, J.L. Garcia, A bibliometric-based technique to identify emerging photovoltaic technologies in a comparative assessment with expert review, Renewable Energy, 123 (2018), pp. 407-416

²⁸ A. Moro, G. Joanny, C. Moretti, Emerging technologies in the renewable energy sector: a comparison of expert review with a text mining software, Futures, 117 (2020), Article 102511

²⁹ Eulaerts O., Joanny G., Giraldi J., Fragkiskos S., Perani S., Weak signals in Science and Technologies - 2019 Report, EUR 29900 EN, Publications Office of the European Union, Luxembourg, ISBN 978-92-76-12386-6.

³⁰ Eulaerts O., Joanny G., Perani S., Weak signals in Science and Technologies 2019 - Analysis and recommendations, EUR 30061 EN, Publications Office of the European Union, Luxembourg.

³¹ Eulaerts et al, Weak signals in Science and Technologies –Weak signals in 2020, EUR 30714 EN, Publications Office of the European Union, Luxembourg.

³² Eulaerts, O. and Joanny, G., Weak Signals in Border Management and Surveillance Technologies, EUR 31126 EN, Publications Office of the European Union, Luxembourg, 2022.

³³ Tanarro Colodron, J., Simola, K., Simic, Z., Cihlar, M., Gerbelova, H., Liessens, A. and Joanny, G., Horizon Scanning for Nuclear Safety, Security and Safeguards Yearly Report - 2020, EUR 30607 EN, Publications Office of the European Union, Luxembourg, 2021.

³⁴ TIM Trends is a tool of the TIM analytics suite developed by JRC. Link to TIM analytics website: https://knowledge4policy.ec.europa.eu/text-mining/topic/tim_analytics_en

³⁵ https://www.timanalytics.eu/TimTechPublic/main.jsp?dataset=s_1507

Engineering & Physics:

https://www.timanalytics.eu/TimTechPublic/dashboard/index.jsp#/space/s 1857

Information and Communication technologies:

https://www.timanalytics.eu/TimTechPublic/dashboard/index.jsp#/space/s 1853

Materials: https://www.timanalytics.eu/TimTechPublic/dashboard/index.jsp#/space/s_1856

Agriculture & Environment:

https://www.timanalytics.eu/TimTechPublic/dashboard/index.jsp#/space/s_1852

Medicine & Biotechnology:

https://www.timanalytics.eu/TimTechPublic/dashboard/index.jsp#/space/s 1858

Societal issues:

https://www.timanalytics.eu/TimTechPublic/dashboard/index.jsp#/space/s 1854

Energy:

https://www.timanalytics.eu/TimTechPublic/dashboard/index.jsp#/space/s 1855

Analysis & Visualisations

Scientific publications, patents and EU projects are retrieved for each weak signal and key data and indicators are calculated. Visualisations are provided for each individual signal and for all the signals belonging to the same topic.

- At weak signal level


Three visualisations are presented for each weak signals (see figure 1):

The Word cloud of relevant keywords allows to quickly grasp the important concepts related to the weak signal. Fifty keywords are generated by TIM's language processing algorithms to represent the set of documents as a whole. The size of the keywords in the cloud measures the "relevance" of the term in the set (see annex for the calculation of the relevance).

The Distribution of documents shows the distribution of documents retrieved for the weak signal with (X,Y)=(years,#documents). The sharper and higher the peak in the last 3 years, the most intense the weak signal is. The same colour code is used for all the weak signals: Blue = Scientific publications; Orange = Patents; Green = EU projects.

The List of main organisation provides the most active organisations for each weak signal. The number next to the organisation name is the number of documents in which the organisation was the entity of the author of a scientific publication, applicant of a patent or beneficiary of an EU project. The country in which the entity is located is also shown.

Figure 1: Visualisations at Weak Signal level



- At topic level

Three visualisations are shown at topic level: two radar charts that allow to compare the signals together, and a double histogram comparing publishing and patenting between territories.

The first visualisation (figure 2 left) is a radar chart that shows four dimensions related to the characteristics of each signal: activeness; number of articles; number of patents and persistence.

Activeness is considered as a proxy for signal novelty. This indicator is defined as the ratio between the number of documents retrieved for a certain period and the total number of documents retrieved for the total period 1996-2021. The indicator displayed here is activeness[2019-2021] and corresponds to the ratio [#documents published during the period 2019-2021] / [#documents published during the period 1996-2021]. A high activeness score means that a high percentage of documents have been published during the recent selected period, and are therefore new and active.

Number of articles and *number of patents* indicate the intensity of research and market closeness respectively. They simply correspond to the number of documents for each type retrieved in the period 1996-2022.

Persistence indicates for how long the signal has being studied or researched. This indicator is calculated by counting the number of years for which documents relating to the signal were retrieved.

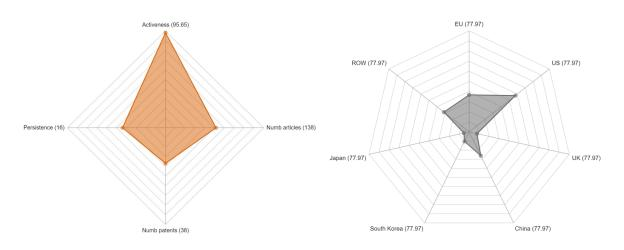
The maximum value for each of the axis of the first visualisation is the absolute maximum for said axis among all the signals for the topic considered. Figure 2 (left) shows a typical shape for a weak signal.

The second visualisation (figure 2 right) shows the contribution of various territories (contribution of organisations located in these territories). 7 axis are used to show the contributions from: EU, US, China, South Korea, UK, Japan, and the rest of the world (ROW).

For example, a contribution of 45% from Japan means that there is at least one organisation from Japan in 45% of the documents related to the signal.

A different choice has been made for the maximum value of each axis in the territories radar: the maximum value for each axis is the absolute maximum value for any of the countries considered. In the example used here, the maximum value for each of the axis is 77.97%, which is the value for US for one of the weak signal in this topic. It is also important to note that because of documents with international collaboration, the sum of the contributions from each country might exceed 100% (as there might be several organisations from various territories involved in one publication or patent).

Figure 2: Visualisations at topic level



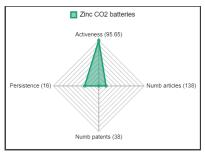
Radar visualisation of weak signal characteristics

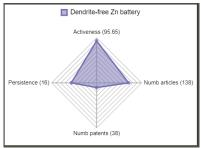
Radar visualisation of WS territorial contributions

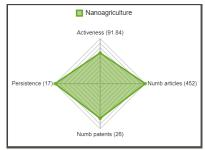
The use of radar visualisations introduces a geometrical element in the analysis of weak signals, which might be the first step towards automated graph analysis where variations of shapes with time would be monitored and trigger alarms when significant changes is observed. In particular, the visualisation using four indicators characteristic of a weak signal (figure 2 left) might be used in that perspective. Although all shapes and forms are observed, three main types of shapes can be distinguished (see figure 3):

- narrow flat triangles (high activeness, relatively low persistence, relatively low number of scientific publications and patents), that could be associated to very early weak signals;
- broad flat triangles (high activeness, average persistence and number of articles, low number of patents), which describes weak signals in development for some time:
- diamonds (a high or relatively lower activeness, high persistence, number of articles and number of patents), mainly associated with "older" weak signals with intense R&D over the last years, typical of very promising technologies where patenting goes in parallel with publishing, or even precedes publishing.

Figure 3: Typical shapes for radar visualisation Weak Signal

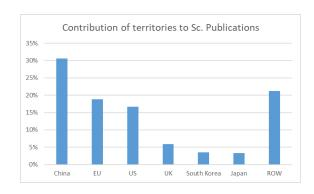


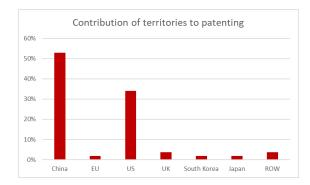




A **third visualisation** (figure 4) at topic level completes the picture by showing the contributions of the same territories separately to publishing scientific articles and to patenting. Because patents from both individuals and organisations have been taken into account, and because the overall number of patents is usually small for weak signals, any conclusion made on patenting numbers should be made with caution and should at most be considered as indicating a mere emerging trend.

Figure 4: Visualisations at topic level "From publishing to Patenting"





2 Weak Signals

93 weak signals have been detected and grouped in 7 topics: Engineering & Physics, Information and Communication Technologies (ICT), Materials, Agriculture & Environment, Medicine and Biotechnology, Societal issues, and Energy. This grouping has been made by looking at most populated journal categories for each weak signal.

Numerous weak signals related to neural networks and SARS-coV-2 have also been detected but have not been considered for the purpose of this report. The following pages briefly present the weak signals for each topic.

Figure 5: List of the weak signals by topic

Medicine & Biotechnology

BiSCaO antiseptics CELMoDs for cancer Chemodynamic therapy **CRISPR** based diagnostics Direct RNA sequencing DIY artificial pancreas eCIRP Facial genotyping FAPI PET/CT Firibastat Flash radiotherapy Flualprazolam Heritable human genome editing Inebilizumab Intravascular Lithotripsy Mavacamten Molnupiravir Nanocatalyst cancer therapy Soluble immune checkpoints Spatial and temporal omics Urobiome

Engineering & Physics

Atomic scale manufacturing
Autonomous surface ship
Gas chromatography-ion mobilit
Nanoparticle exsolution
Optoelectronic synapses
Passive radiative cooling
Rotating detonation rocket engine
Space-air-ground integrated networks
Spintronic terahertz emitter
Twistronics

Materials

Eutectogel High entropy carbides Hybrid nanofluid Ionic skin Kagome superconductors Martian concrete Monolayer MA2Z4 Monolayer tellurene Mxenes aerogels Mycelium-based materials Nb2CTx mxene Nickelate superconductor Organohydrogel Quantum metasurfaces twin graphene Twisted bilayer graphene ultrawide bandgap semiconductor V2CTx Mxene

Energy

Aqueous Al ion batteries
Calcium batteries
Dendrite-free Zn battery
Hydrovoltaics
Mg metal batteries
Multi-energy microgrids
Potassium metal batteries
Sodium CO2 batteries
Zinc CO2 batteries
Zinc-organic batteries
Zinc ion capacitor

ICT

3D multi-object tracking Cognitive digital twin Directed Acyclic Graph blockchain DNS-over-HTTPS Dual blockchain Earable computing Edge artificial intelligence **External Human-Machine Interfaces** Few-shot object detection Fog robotics Health chatbot Human digital twin Internet of space things Programmable wireless environments Unpaired image translation Versatile video coding Wireless time sensitive network

Agriculture & Environment

Agrophotovoltaics
Biomass chemical looping gasification
Interfacial solar evaporators
Microplastics removal
Nanoagriculture
Nanofertilisers
Plasma agriculture
Plastic chemical upcycling

Societal issues

Al ethics
Fake news detection
Green Al
Misinfodemics
Peer-to-peer energy trading
Real world clinical outcome

2.1 Engineering & Physics


Dashboard:

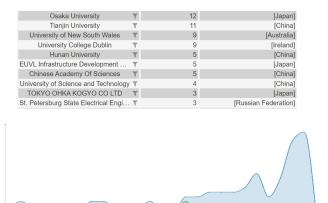
https://www.timanalytics.eu/TimTechPublic/dashboard/index.jsp#/space/s 1857

Atomic scale manufacturing

This concept has a large potential to disrupt technical field where the performance of materials are important. In atomic scale manufacturing, single atoms and molecules are precisely positioned to form flawless products

Figure 6: Visualisations for Atomic scale manufacturing






Autonomous surface ships

Autonomous ships are the future of the maritime transport industry, promising to overcome conventional vessels in terms of performance, safety and environmental impact. Many challenges remain for researchers before they become a reality, e.g. collision avoidance, GPS tracking reliability, or safe docking mechanism.

Figure 7: Visualisations for Autonomous surface ships



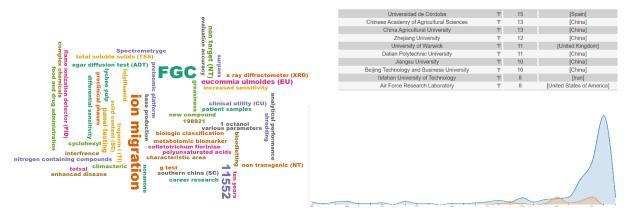
[Norway]	29	T	Norwegian University of Science and Technology
[Netherlands]	25	т	Delft University of Technology
[China]	24	T	Wuhan University of Technology
[Poland]	19	T	Gdynia Maritime University
[China]	19	T	Dalian Maritime University
[Finland]	15	T	Aalto University
[Norway]	8	T	STIFTELSEN SINTEF
[United States of America]	8	T	Massachusetts Institute of Technology
[South Korea]	8	T	Korea Maritime and Ocean University
[Norway]	7	T	Kongsberg Group



Gas chromatography-ion mobility spectrometry

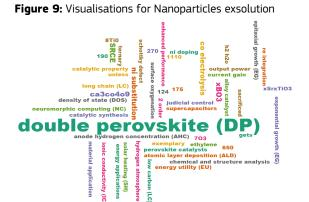
GC-IMS is an emerging technique which seems particularly adapted to detect volatile organic components down to parts per billion (ppb) or even parts per trillion (ppt).

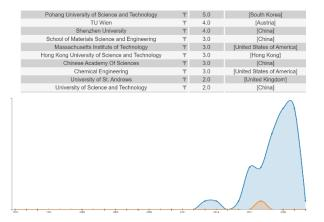
Figure 8: Visualisations for Gas chromatography-ion mobility spectrometry



Nanoparticles exsolution

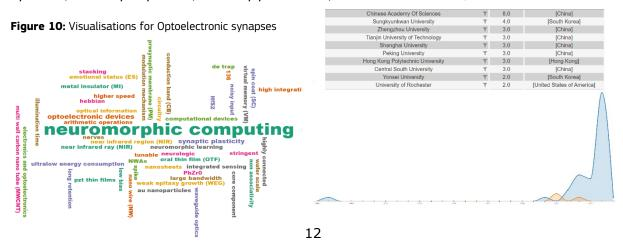
is a promising novel and time efficient method to build catalyst surface with a high degree of precision. It is emerging in recent years in the field of surface catalysis, in particular for applications in fuel cells.





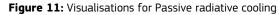
Optoelectronic synapses


These devices aim at mimicking biological synapses for applications in neuromorphic engineering, a new interdisciplinary subject that takes inspiration from biology, physics, mathematics, computer science, and electronic engineering to design artificial neural systems. Research in optoelectronic synapses is paving the way to disrupting technologies (e.g. vision systems, head-eye systems, auditory processors, autonomous robots).

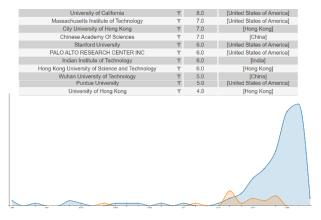


Passive radiative cooling

is a promising strategy for saving energy that enables the cooling of the ambient temperature by synchronously reflecting sunlight and dissipating heat to the ultracold outer space through the atmospheric transparency window.






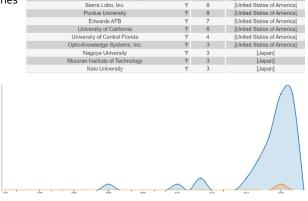


Rotating detonation rocket engines

Conventional propulsion systems for rockets have reached a plateau in performance. Rotating detonation engines technology is emerging as one of the most promising alternative, with increased thermodynamic performances that may significantly enhance current capabilities of existing rocket platforms.



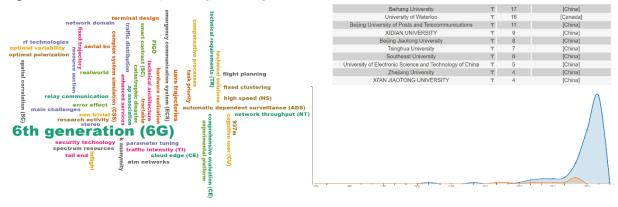




Space-air-ground integrated network

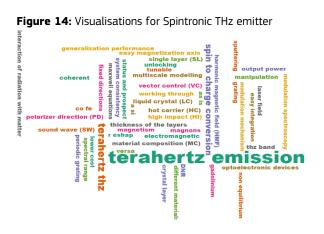
These networks integrate satellite systems, aerial networks, and terrestrial communications in a promising architecture that will provide ubiquitous and ultra-reliable network connectivity.

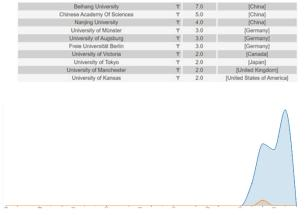
Figure 13: Visualisations for Space-air-ground integrated network



Spintronic terahertz emitter

Terahertz emission technology, i.e. the ability to generate and manipulate broadband chiral terahertz waves, shows great potential applications in e.g. material imaging, terahertz sensing, non-linear spectroscopy, diagnosis and security. The existing methods, however, often suffer from low efficiency, narrow bandwidth, or poor flexibility, and research on spintronic THz emitters is picking up in the recent years.

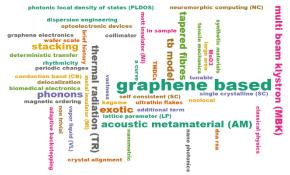


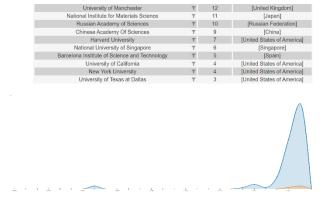


Twistronics

is a contraction of the words twist and electronics and is a new area of research studying how angle modifications (the twist) between layers of two-dimensional materials change their electrical properties and electronic behavior.







Radar Weak Signal

9 out of the ten weak signal in Engineering & Physics have a very high activeness. This is the case even for the three diamond-shaped signals: Autonomous Surface Ships, Gas Chromatography Ion Mobility Spectrometry, and Passive Radiative Cooling. We also observe a high persistence for these three signals, meaning that there is being research on these topics for many years but there is also a clear peak of R&D activity in the last years, reflecting a renewed interest for the technique or the technology leading to an acceleration of R&D. One of the weak signals, Atomic scale manufacturing, has an relatively low activeness (44), but still exhibits some characteristics of a weak signal, and was considered for this report due to the possible future impact of this manufacturing technique.

Activeres (932)

Persistence (25)

Numb patents (71)

Numb patents (71

Figure 16: Radar Weak Signal for Engineering and Physics

Radar Territories

The EU is relatively well positioned in five of the weak signals (atomic scale manufacturing, gas chromatography ion mobility spectrometry, nanoparticles exsolution, spintronic terahertz emitters, twistronics) and leading in autonomous surface ships, with China or US leading in the development of all the other weak signals.

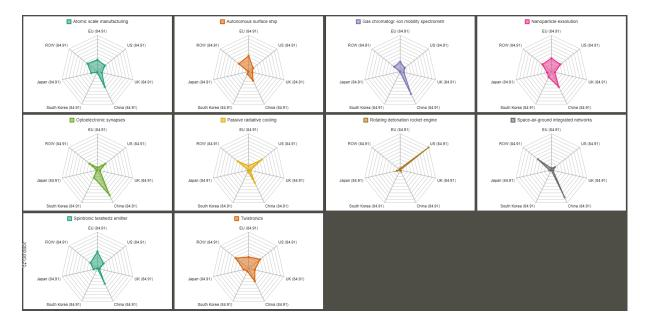


Figure 17: Radar territories for Engineering and Physics

From publishing to patenting

It appears clearly that the while Europe contributes strongly to scientific publications, of which 20% involve at least one R&D organisation from EU, the situation for patenting is very different, with China and the US strong leading in filing patents.

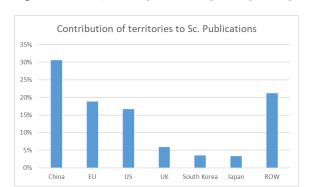
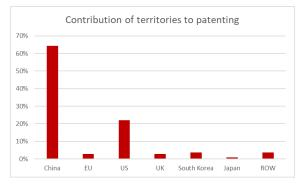


Figure 18: From publishing to Patenting for Engineering and Physics



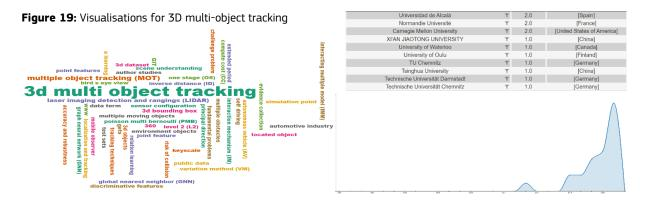
2.2 Information & Communication technologies

Dashboard:

https://www.timanalytics.eu/TimTechPublic/dashboard/index.jsp#/space/s 1853

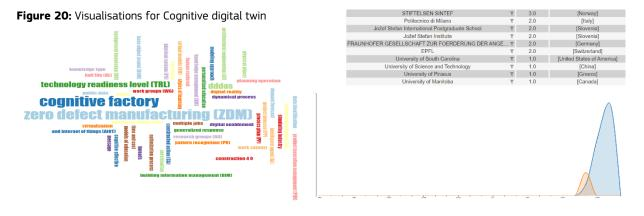
3D multi-object tracking

Robust and reliable 3D multi-object detection and tracking is an essential technological component for many applications in today's world like in autonomous driving, surveillance technologies, person tracking, autonomous robots, etc.



Cognitive digital twin

This technology is the next stage of advancement of the concept of digital twin which aim at producing virtual replica of physical systems. Digital twins provide models and data for design, production, operation, diagnostics, and autonomy of machines and products. Cognitive digital twins will transform traditional digital twins into smart and intelligent agents that can access, analyze, understand, interpret and react to particular situations or physical states.

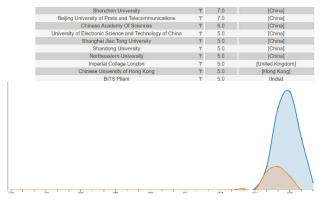


Directed Acyclic Graph

is an emerging distributed ledger technology. While some see it as an alternative to blockchain, others see it more as an enabler. The two technologies differ in both the ledger structures and consensus mechanisms.







DNS over HTTPS

Is a protocol recently introduced to address the privacy concerns of exchanging plain text DNS messages over potentially malicious transit network. HTTPS is used to encrypt DNS messages, making the traffic indistinguishable from regular encrypted Web traffic, rendering active disruption by transit networks difficult.

Figure 22: Visualisations for DNS over HTTPS






Dual blockchain

Blockchain technologies support the evolution of the Internet of Things by providing a secure way for communication between IoT devices. Dual blockchain architectures are explored to improve IoT security e.g. the safety of communication and transactions or the compression methods for storing data.

Figure 23: Visualisations for Dual blockchain




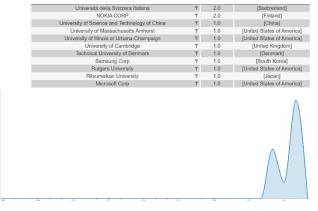
T	1.0	[China]
T	1.0	[China]
T	1.0	[China]
T	1.0	[India]
T	1.0	[India]
T	1.0	[Australia]
T	1.0	[Australia]
T	1.0	[China]
T	1.0	[Italy]
T	1.0	[Australia]
	T T T T T T T T T T T T T T T T T T T	T 1.0



Earable computing

This new research field looks into the future of wearable devices, and is developing new hardware, software, and apps that will run on earable platform (earphones). The capabilities of such devices would include sensing human behaviour, acoustic augmented reality, digital assistants whispering of just-in-time information, tracking user motion and health.






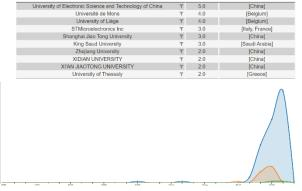
Edge artificial intelligence

(SP)

Edge AI brings the decentralization of data and computing to a new level, providing for the functioning of AI on edge devices. Intelligence at the edge alleviates privacy concerns related to the streaming and storing of data to the cloud, it enables real-time fast operations on devices at the edge, and it brings AI services to remote areas, using edge devices to compensate poor networking infrastructures.

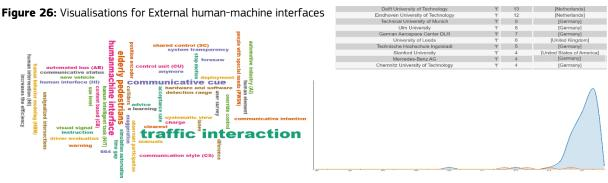
(RC)





External Human-Machine Interfaces

One challenge to make autonomous driving a reality is the interaction between autonomous vehicles and other users of road infrastructures (pedestrians, bikers, skateboarders, etc.). External Human-Machine interfaces (eHMIs) are currently investigated to compensate for the communication problems that may arise between autonomous vehicles and other users.

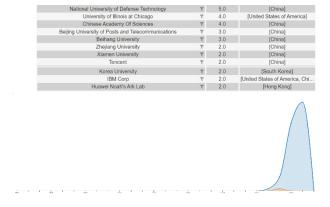


Few-shots object detection

Localizing objects is a key step in object detection tasks in autonomous systems (vehicles, robots, etc.). High accuracy in localisation requires object-level annotations and are unable to detect objects of unknown categories. Few-shot object detection is a new method that aims at developing detectors that can detect and adapt to previously unseen objects with scarce or indirect annotated examples.

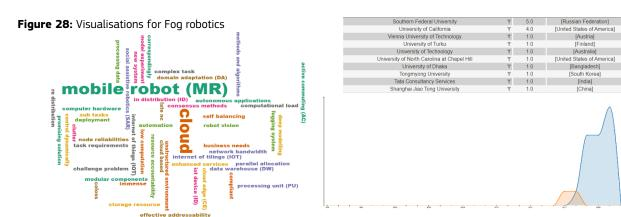






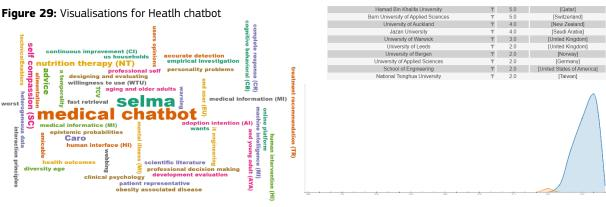
Fog robotics

is an emerging research area in the field of robotics that applies the concept of fog computing to robots. In addition to using computation capacities through cloud services, which can be costly in terms of network communication usage, robots are connected to each other and to devices at the edge, pushing part of the computation and memory needs on them.



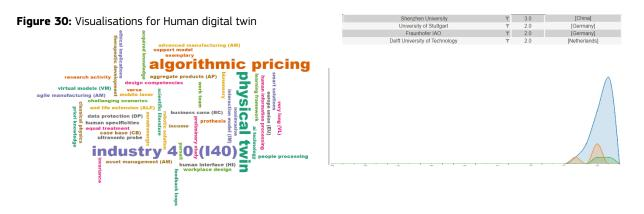
Health chatbots

are increasingly used in the field of Health and trigger research on various aspects: health data security and health data privacy, patients perception and acceptance, metrics for chatbot evaluation, health ethics, automation of diagnosis, etc.



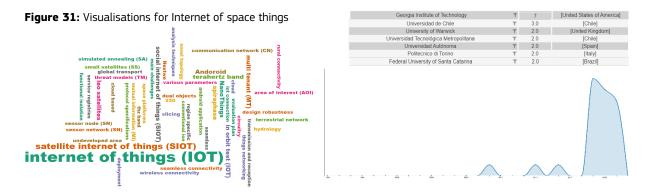
Human digital twin

Digital twins are virtual representations that serve as real-time digital equivalent of physical objects or processes, with the aim to support decision making. When applied to humans, digital twins are representations of individuals and dynamically reflect their properties (physiological status, life style, health status, etc.). Human digital twin technology is driving a radical transformation in the fields of medicine and public health, bringing highly personalised treatments and interventions in the future.



Internet of space things

is an extension of the "traditional" Internet of Things concept which is based on using satellites to serve terrestrial devices and aims at integrating the space segment into the global Internet of Things (IoT) infrastructure.



Programmable wireless environment

Programmable intelligent surfaces have triggered a lot of research interest over the last years. They hold the promise of green(er) wireless communication. They will have real-time reconfigurable properties to beamform wireless signals to desired destinations.

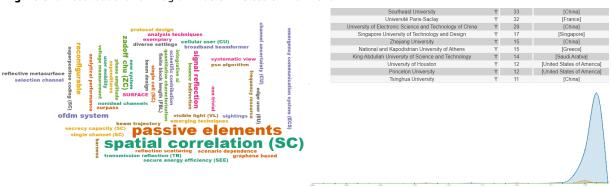
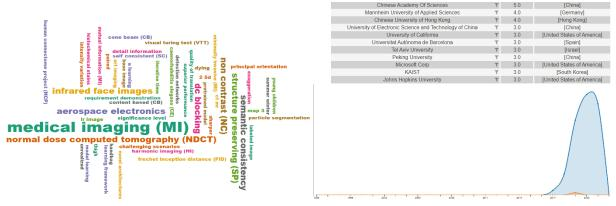


Figure 32: Visualisations for Programmable wireless environment

Unpaired image-to-image translation

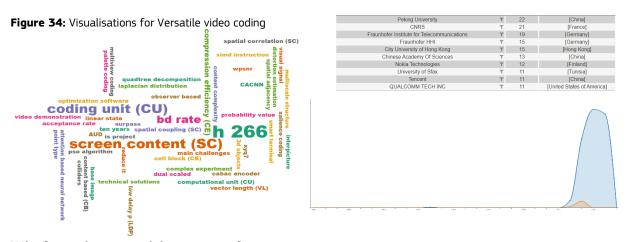
is a class of vision and graphics problems where the goal is to translate an image from a source domain to a target domain in the absence of paired examples. It is a promising technique to e.g. accelerate and reduce the cost of medical imaging interpretation.

Figure 33: Visualisations for Unpaired image-to-image translation



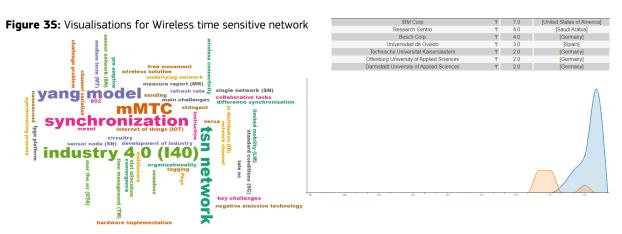
Versatile video coding

is the most recent international video coding standard that brings significant bit-rate reductions (around 50%) for the same subjective video quality, compared to its predecessor HEVC. Finalised in July 2020, VVC is now being implemented in devices and chipsets, explaining the peak of research papers on this technology.



Wireless time sensitive network

In industrial environments, multiple devices need to exchange data with latency down to 1ms. Time-sensitive networking over wireless networks are being developed to allow such low latency communication.



Radar Weak Signal

All of the weak signals have a very high activeness. 9 of the weak signals in ICT have very similar shapes: small number of articles and patents, low or average persistence, and very high activeness. Those are typical characteristics of technologies in a very early stage of development. 5 weak signals stand out: Directed acyclic graphs (with a relatively high number of patents (37)); Edge artificial intelligence (some patents ad high persistence); External human-machine interface (high persistence); Programmable wireless environment (High number of patents, high persistence); Versatile video coding (very high number of articles).



Figure 36: Radar Weak Signal for ICT

Radar Territories

Europe is well-positioned or even leading in many of the weak signals relate to ICT. The US and China are often prominent players in the ICT weak signals.

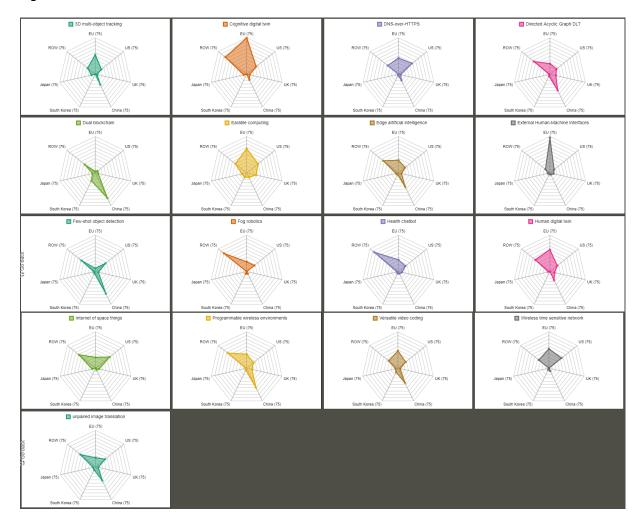
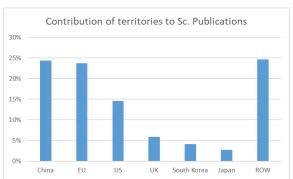


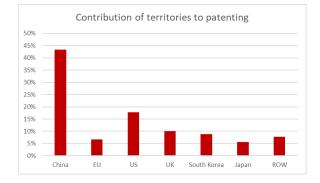
Figure 37: Radar Territories for ICT

From publishing to patenting

Looking into the contributions of the main territories to scientific publication on the one hand, and patenting on the other hand, shows that Europe is indeed strong when it comes to publishing but is lagging behind in patenting. The fact that software inventions cannot be protected by patents at the European patent office might explain partially the low patenting of Europe in the ICT domain.



 $\textbf{Figure 38:} \ \textbf{From publishing to Patenting for ICT}$



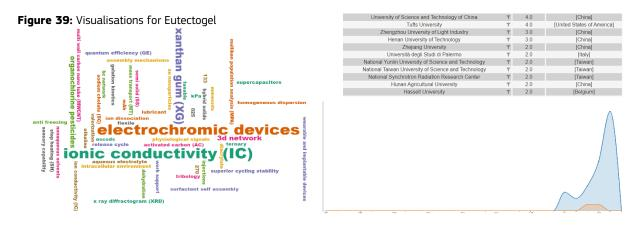
2.3 Materials

Dashboard:

https://www.timanalytics.eu/TimTechPublic/dashboard/index.jsp#/space/s 1856

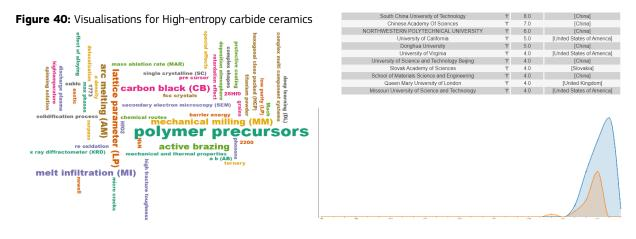
Eutectogel

Made of deep eutectic solvent, eutectogels are promising self-adhesive, stretchable, nonvolatile, and biocompatible materials meant to surpass traditional gels (hydrogels, ionogels). They have applications in flexible electronic devices such as wearable sensors or biopotential electrodes for precise health monitoring.




High-entropy carbide ceramics

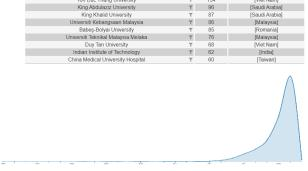
have recently attracted significant attention due to their interesting surface and electronic properties which allow for various structural and functional applications like for example in batteries, capacitors, magnetic resonance imaging, targeted drug delivery, microelectronics, biocompatible coatings, etc.



Hybrid nanofluids

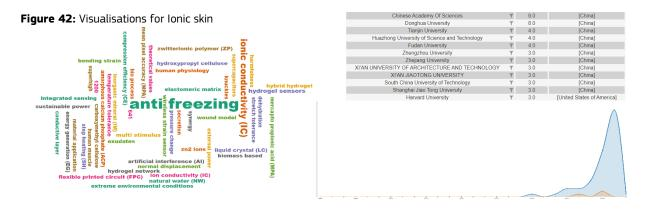
With the advent of nanotechnologies came the necessity to develop fluids with high-performance thermal transport properties for heat transfer and lubrication. Hybrid nanofluids, which are composites mixture of metallic, polymeric or non-metallic nano-sized powder with a base fluid, have higher heat transfer and better lubrication power than pure fluids.





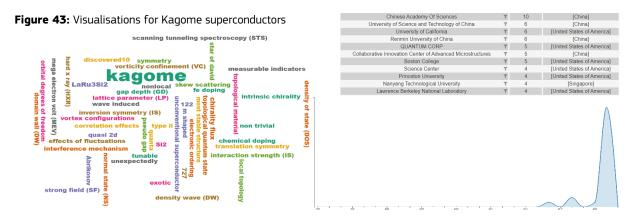
Ionic skin

is being developed to overcome the limitations of hydrogels used for example in stretchable wearable electronics and soft robots (freezing, dehydration, weak adhesion). Ionic skins are meant to have high toughness, high stretchability, excellent stability, superior anti-freezing capability, and strong surface adhesion, thus opening the way for new developments in advanced electronics.



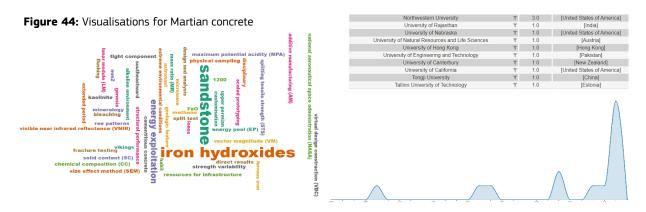
Kagome superconductors

Superconductors with kagome lattices are known for over 40 years. Recently though, certain kagome superconductors have been found to exhibit an unusual behaviour that has relaunched some interest for these materials.



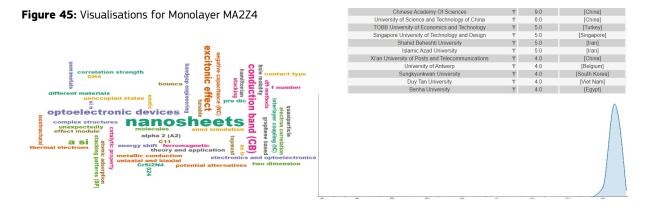
Martian concrete

As the perspective for Humanity to install long-term living infrastructures on planet Mars becomes a possibility, research on building materials for Martian applications has discretely started. Among possible materials, concrete made with Martian components is being investigated.



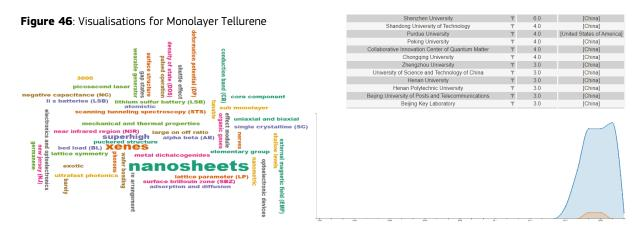
Monolayer MA2Z4

The recent synthesis of 2D MoSi2N4, with remarkable mechanical, thermal, optical, and electronic properties, has triggered a surge of interest for the new family of two-dimensional materials MA2Z4 (e.g. MoSi2N4, WSi2N4, NbSi2N4, VSi2N4, VSi2P4).



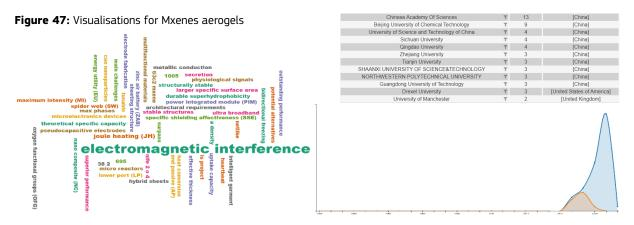
Monolayer Tellurene

Is a new emerging two-dimensional material whose unique optoelectronic properties and behaviour holds promises for applications in e.g. photoelectronic devices or energy harvesting devices.



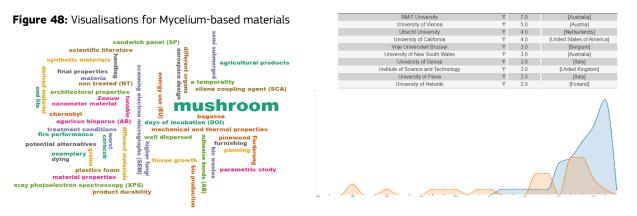
Mxenes aerogels

are ultralight 3D structures with applications in many fields like catalysis, stretchable electronics, supercapacitors, hydrogen storage.



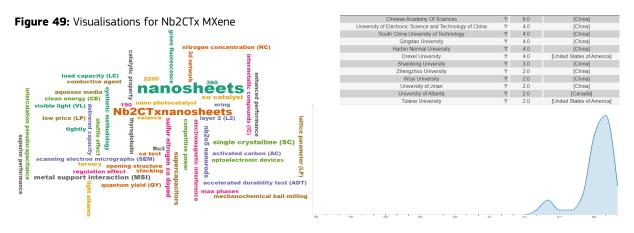
Mycelium-based materials

are new composite materials based on the mycelium of fungus. These are novel green materials that could replace plastic films and sheets, synthetic foams and plastics, and semi-structural materials (e.g., paneling, flooring, furniture, decking). Some clinical trials have also explored their use for wound healing, showing the potential for biomedical applications.



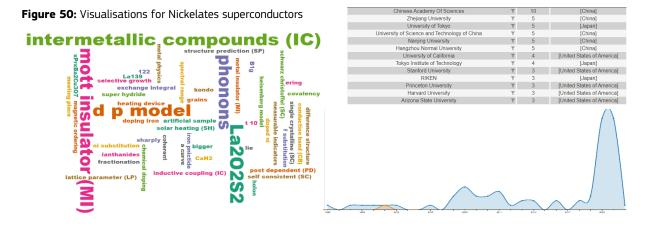
Nb2CTx MXene

are new types of MXenes based on Niobium carbides. Mxenes are two-dimensional nanostructured inorganic compounds with unique properties and potential applications in the design of batteries, supercapacitors, new composites, antennas, optoelectronics, chemical sensing, catalysis etc.



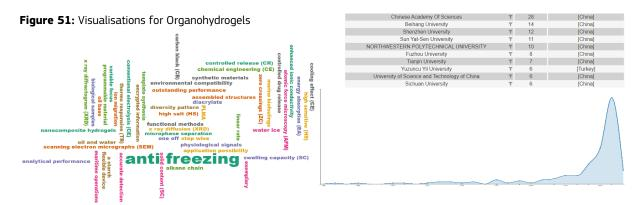
Nickelates superconductors

is a novel class of superconductors discovered in 2019. Because of their similarities with Cuprates semiconductors, they provide a great opportunity to finally reveal the mechanisms of High-Tc superconductivity, which remain unclear for more than 30 years now. This class of superconductors also open new roads for research on nickel-based superconductivity.



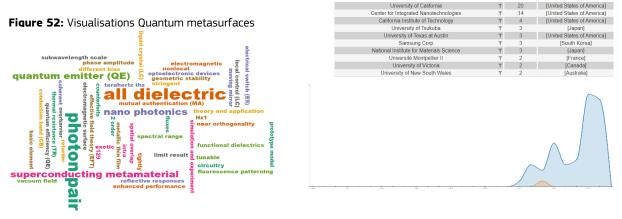
Organohydrogels

Hydrogels have many applications but lose moisture or solvent in open environment, which induces a decrease in volume and an increase in hardness. They also lose flexibility at lower temperature due to water freezing. Organic materials are introduced into hydrogels to form organohydrogels that could maintain their properties at high and low temperatures with the view to use them in stretchable electronics, biosensors, as intelligent coating materials, etc.



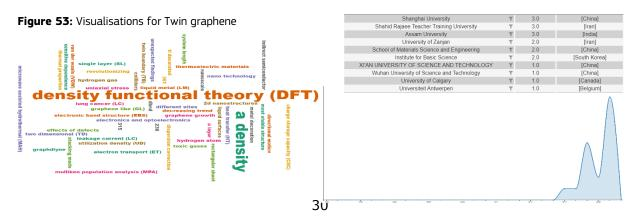
Quantum metasurfaces

Metasurfaces have been widely investigated in the past decade for creating the next-generation multifunctional flat-optics devices, and they have now reached a mature stage where applications are now flourishing (e.g. light bending, EM wave modifications, metalenses, etc.). Some of the research efforts looks into how metasurfaces can be used for quantum applications i.e. the manipulation of matter at a quantum level.



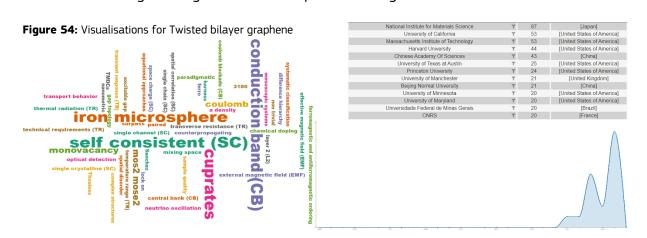
Twin graphene

is a novel two-dimensional semiconducting allotrope carbon material that has a modified energy band, giving to the material unique electron transport properties, which will lead to potential applications in the fields of energy storage, spin transport or photoluminescence.



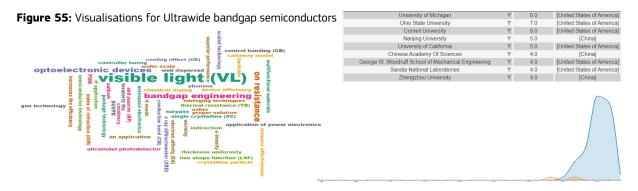
Twisted bilayer graphene

is a new material that differs from plain bilayer graphene by having an angle between the two layers. Surprisingly, the angle between the two layers modifies the electronic behaviour of the material e.g. making the material superconducting.



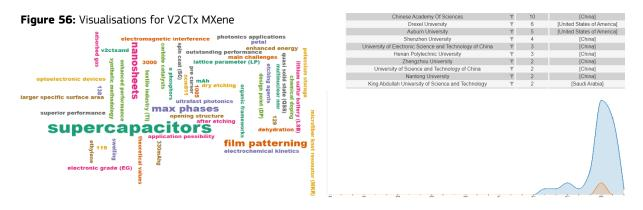
Ultrawide bandgap semiconductors

have wider bandgap than traditional semiconductors and have promising potential applications in radio frequency and high-power electronics, optoelectronics, quantum electronics, and for electronics submitted to harsh environmental conditions.



V2CTx MXene


are new types of MXenes based on Vanadium carbides. Mxenes are two-dimensional nanostructured inorganic compounds with unique properties and potential applications in the design of batteries, supercapacitors, new composites, antennas, optoelectronics, chemical sensing, catalysis etc.



Radar WS

12 of the weak signals share the similar shape of a very sharp triangle pointing to the left, characteristic of high activeness, low number of patents and articles, and low persistence. The weak signal about "Hybrid nanofluid" and, to a lesser extent, the one on "Twisted layer graphene", have a high number of articles, high activeness, and high persistence, leading to a broad flat triangle. Two other signals have a slightly different shape (left triangle) with a relatively low number of articles and high persistence: nickelate superconductors and organohydrogel. Finally, two weak signals have a relatively high number of patents: mycelium-based materials and High entropy carbides.

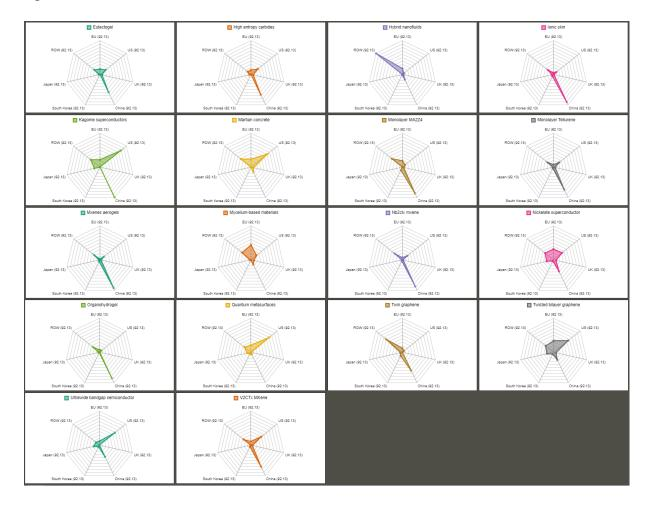
Figure 57: Radar Weak Signal for Materials



Radar Territories

The leadership of China in emerging materials cannot be contested, with a massive contribution in 10 of 17 weak signals and co-leadership with the US in two weak. Europe is well-positioned in 4 of the WS: Martian concrete, Mycelium-based materials, Nickelate superconductors and Twisted layer graphene.

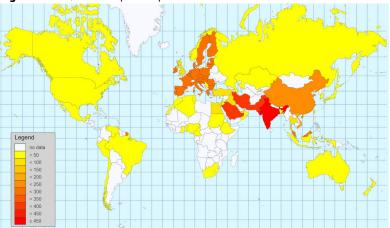
Figure 58: Radar Territories for Materials



From publishing to patenting

Looking at all the weak signals together, one can see that China, EU, and the US contribute to 10-15% of the scientific publications and patents, with the rest of the territories contributing up to 50%. This is not what is usually observed for weak signals and is actually caused by one particular weak signal: "hybrid nanofluid" which has a high activeness but also a very high number of articles (~1850 articles). As the views are relative to the topic (so to the 16 weak signals), and as many of the weak signals have a low number of articles, "hybrid nanofluids" is skewing the visualisations. Countries like Saudi Arabia, India, Malaysia are very active on this topic and are pushing up the proportion for "ROW".

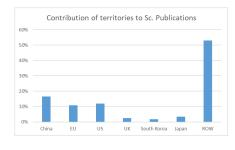
Figure 60: EU/world map for "hybrid nanofluids"

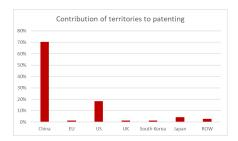


Looking at the contribution of territories for all the weak signals except for "hybrid nanofluids", one can observe that China and the US are indeed leading in terms of number of scientific publications for weaks signals in materials, with respective contributions up to 30% and 25%. Europe contributes in 15% of the scientific publications, but when it comes to patents, is far behind China and the US.

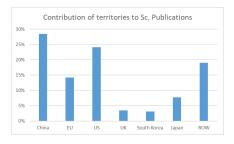
Figure 61: From publishing to Patenting for Materials

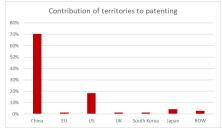
For all weak signals





For all weak signals except "hybrid nanofluids"





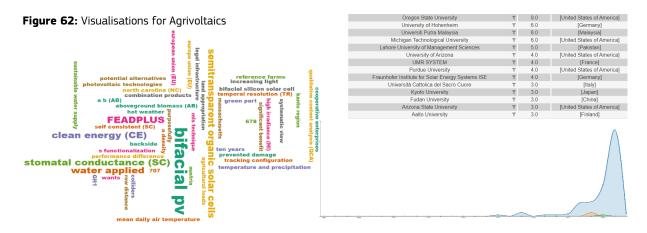
2.4 Agriculture & Environment

Dashboard:

https://www.timanalytics.eu/TimTechPublic/dashboard/index.jsp#/space/s 1852

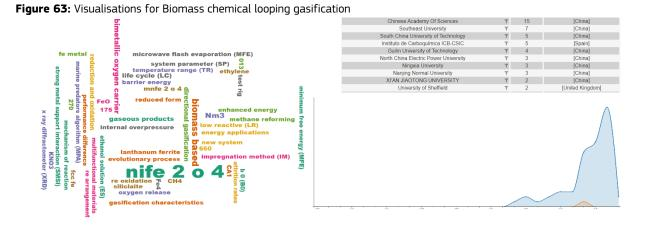
Agrivoltaics

Is the symbiotic spatial combination of photovoltaics installations and agriculture. The challenge is to optimise the energy harvest by crops and photovoltaic cells, which are competing for energy from the sun.



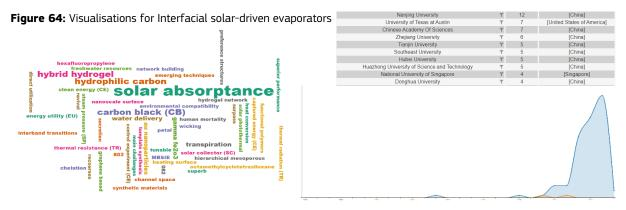
Biomass chemical looping gasification

Biomass is one of the most promising renewable energy sources. Chemical looping gasification of biomass is a novel approach that allows to use biomass in various applications. It is considered a suitable pathway to produce valuable products from biomass among biomass conversion processes.



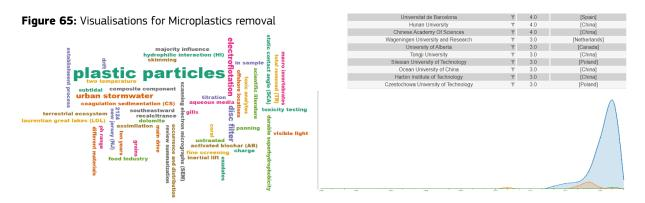
Interfacial solar-driven evaporators

are efficient, sustainable, and low-cost devices for producing clean water. Research is ongoing to enhance overall performance by using new materials or new system architecture, but also to solve some issues related to scaling up such as the stability of evaporation performances or the reliability for long-term operations.



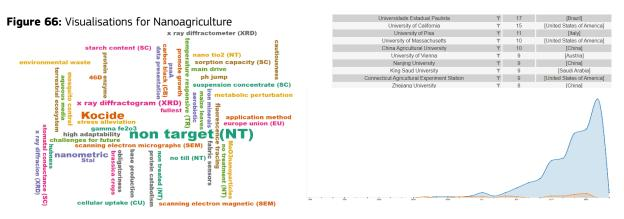
Microplastics removal

Microplastics are a threat for the environment and a big challenge for the future. Researchers are investigating possible physical, chemical or biological removal options. Good results have been achieved in laboratory but many of these options still lack efficiency in real environmental conditions.



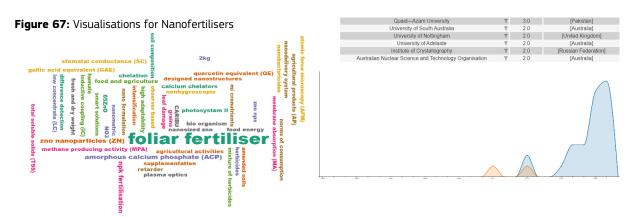
Nanoagriculture

is a relatively new approach that aims at addressing current issues in agriculture and to meet future challenges. It includes the use of nano-biotechnology and nanomaterials in agriculture, nanofertilisers, nanopesticides, nanosensors, etc. Researchers are developing new products and processes, and are also studying the effect of using nanomaterials on human and animal health and the environment.



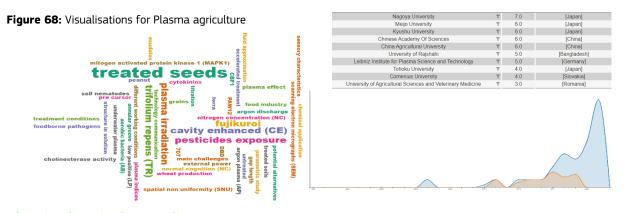
Nanofertilisers

is a weak signal associated to nanoagriculture. Scientists are converting fertilizers into their nano-size version, which improves their efficacy. Research is needed to achieve reliable industrial processes and to evaluate the impact of nanofertilisers on the food chain and the environment.



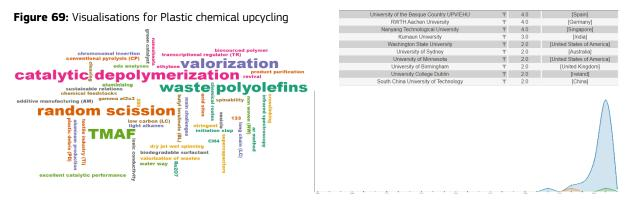
Plasma agriculture

describes the use of plasma treatments in seed processing for agricultural purposes. In this type of treatments, seeds are subjected to pre-sowing treatments to improve the timeliness and uniformity of the germination. Various plasma treatments have proven to be efficient at laboratory scale, reporting enhanced plant growth, improved stress tolerance, and improved antimicrobial resistance, but scaling-up in real conditions as yet to be achieved.



Plastic chemical upcycling

Upcycling of plastics is meant to complement plastics recycling by offering a way to transform plastic waste into higher-value products and contribute to reduce the environmental burden of plastic on the environment. Various conversion methods (e.g. pyrolysis, gasification, photoreforming) are currently under development and scaling up.



Radar WS

Six of the 8 weak signals have a similar shape, with a high activeness, a relatively low number of articles and patents, and average persistence (Agriphotovoltaics, Biomass chemical looping gasification, interfacial solar evaporation, microplastics removal, nanofertilisers, plastic chemical upcycling). For the weak signal on plasma agriculture, we can observe that there are already some patents registered. Although the distribution of documents corresponds to a weak signal, activeness is clearly lower than for the other six (activeness 19-22 of 53) because of higher persistence (so more documents published before 2019). The same analysis is valid for the weak signal on nanoagriculture (activeness 19-22 of 62) which has a diamond shape due to its longer persistence, relatively high number of patents and scientific publications, and a high activeness, making it the strongest of the weak signals for this topic.

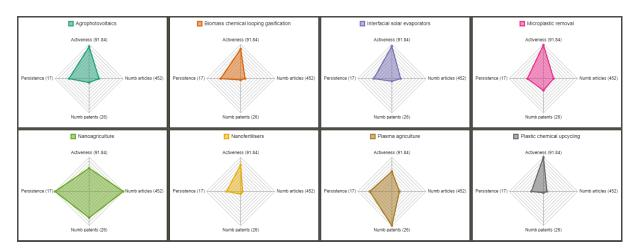


Figure 70: Radar Weak Signal for Agriculture & Environment

Radar Territories

One can observe that Europe is strong in the weak signals on agrophotovoltaics, microplastics removal, nanofertilisers, plasma agriculture. The only WS for which Europe is clearly lagging behind is the one related to interfacial solar evaporators. The US seems to have, on average, a lower interest in this category of topics.

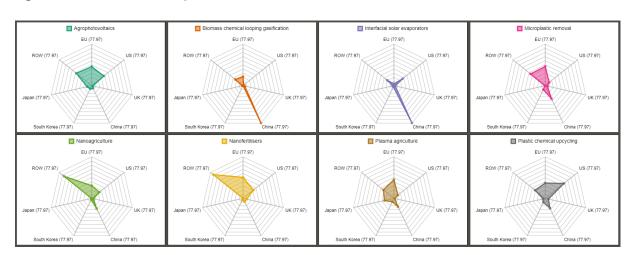


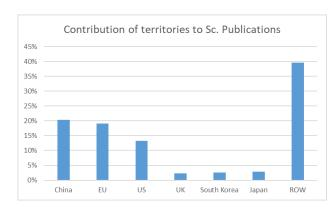
Figure 71: Radar Territories for Agriculture & Environment

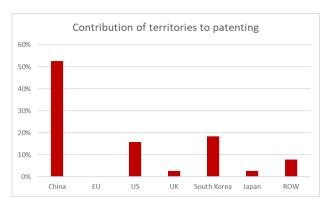
From publishing to patenting

While European organisations lead with Chinese organisations in scientific publications for weak signals in agriculture and environment, they are clearly not translating this research into patents. Similarly to what is observed for WS in materials, one weak signal (nanoagriculture) pushes up the contribution of the ROW, mainly because of the massive contribution from India to this WS.

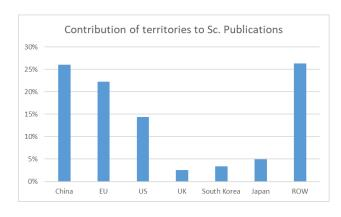
Figure 72: From publishing to Patenting for Agriculture & Biotechnology

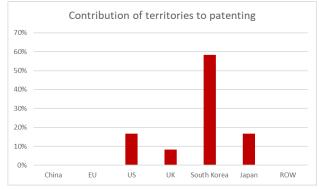
For all weak signals





For all weak signals except "nanoagriculture"





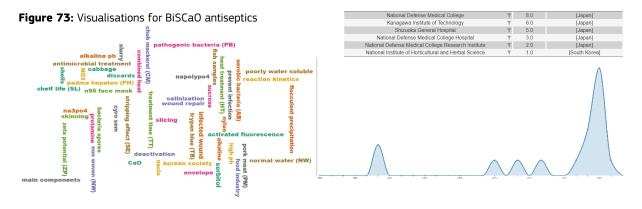
2.5 Medicine and Biotechnology

Dashboard:

https://www.timanalytics.eu/TimTechPublic/dashboard/index.jsp#/space/s 1858

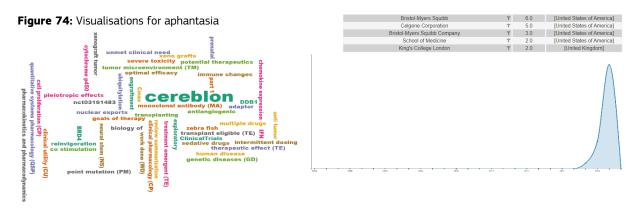
BiSCaO antiseptics

are new antiseptics obtained by heating scallop shells. They exhibit a wide microbicide activity and their production is potentially cheap and environmentally-friendly.



CELMoDs for cancer

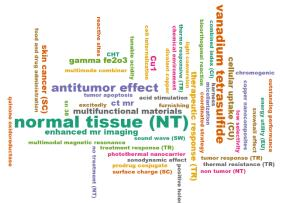
Cereblon E3 ligase modulation (CELMoD) drugs are a new generation of compounds with antitumor activity that are being tested in the treatment of cancers, in particular in multiple myeloma therapy.

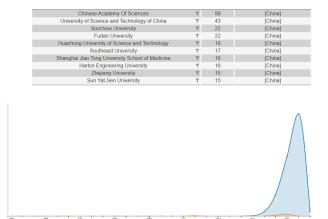


Chemodynamic therapy

is a new cancer therapy that relies on a Fenton-type chemical reaction that convert endogenous hydrogen peroxide into cytotoxic hydroxyl radical (•OH) to destroy tumor cells.


Figure 75: Visualisations for Chemodynamic therapy





CRISPR-based diagnostics

Because of the capability of the CRISPR-CAS system to target specific gene, applications as rapid, highly-sensitive, and very specific diagnostic tools is being explored.

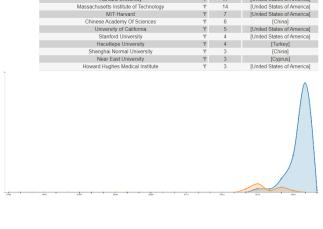


pcr

molecular tecl

cas13a

e authorization (EUA) single copy (SC)
viral load (VL) model systems
biomedical research
multipurpose




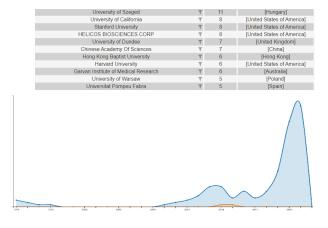
Direct RNA sequencing

is a promising technology that, when combined with protein nanopore sensing, can provide precise mapping of pre-translational mature RNA, single-molecule resolution maps of RNA modifications and a better understanding of the RNA cycle.

(EID)

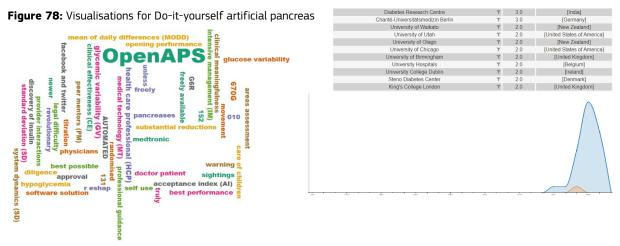
Figure 77: Visualisations for Direct RNA sequencing





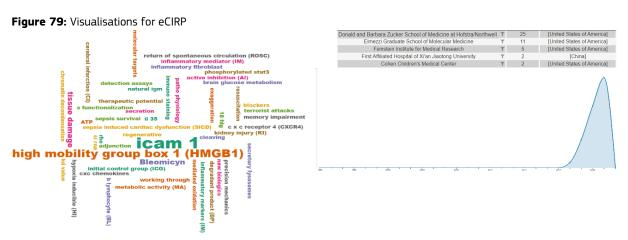
Do-it-yourself artificial pancreas

To compensate for the slow pace of development of diabetes management technologies, a growing number of patients with this disease are building their own DIY systems to dose and deliver insulin.



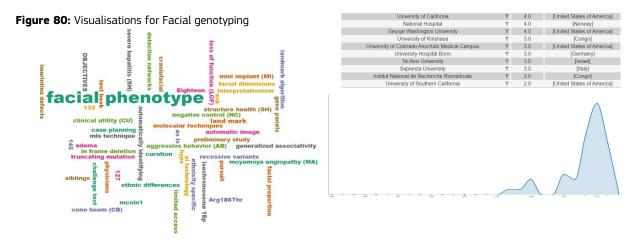
eCIRP

or Extracellular Cold-Inducible RNA-binding Protein, is a protein that has a role in the inflammation mechanism and therefore in diseases such as Alzheimer. Its role has been discovered recently and the protein is therefore a promising target for new drugs.



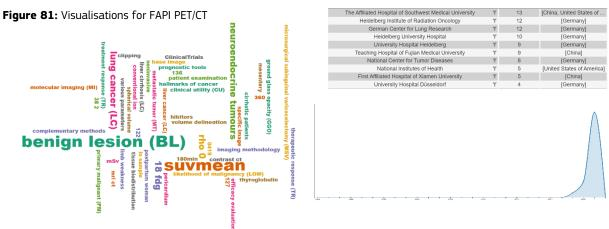
Facial genotyping

aims at using modern machine learning algorithms on facial photographs to evaluate the probably of the subject to have a genetic syndrome.



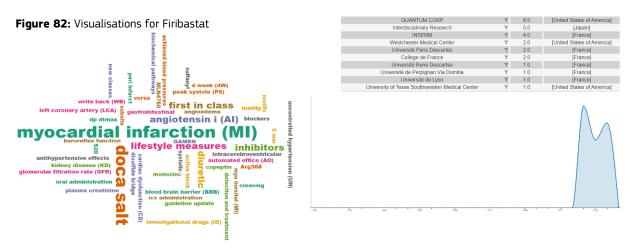
FAPI PET/CT

Fibroblast activation protein (FAP) is overexpressed in the case of epithelial tumors. Using radiolabelled FAP inhibitors allows for better imagery than what can be obtained by using more traditional markers like FDG, and therefore allow for better diagnostic and more precise treatment.



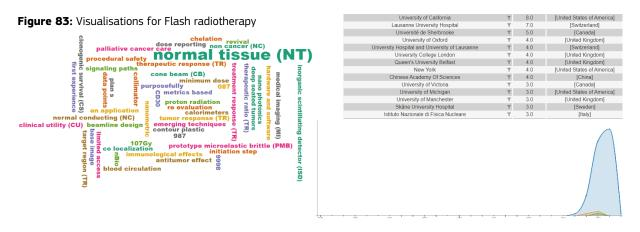
Firibastat

a brain aminopeptidase A inhibitor, is a promising new compound that may be efficient in achieving blood pressure control in patients with resistant hypertension.



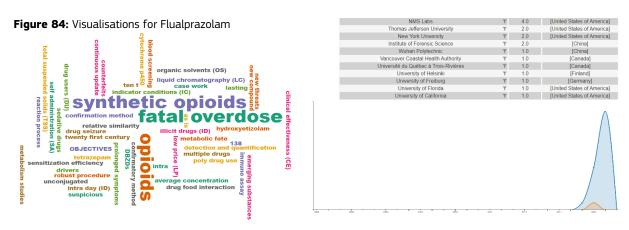
Flash radiotherapy

is a new potentially breakthrough technology in the treatment of cancer. It uses ultra-high doses radiation for a shorter irradiation time, which seeks to minimize the toxicity for healthy tissues while still inducing apoptosis on malignant tissues.



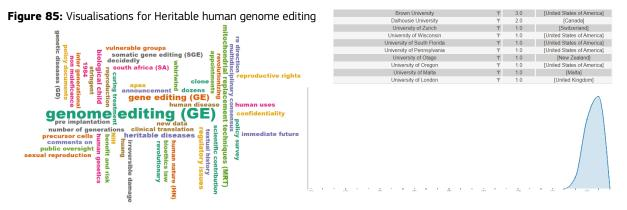
Flualprazolam

is a novel designer benzodiazepine, a class of chemical compounds characterised by a constant emergence of new slightly modified compounds. These novel psychoactive substances pose health challenges to legislators and the public health system. Flualprazolam has quickly gained attention as a new sedative drug with severe adverse effects.



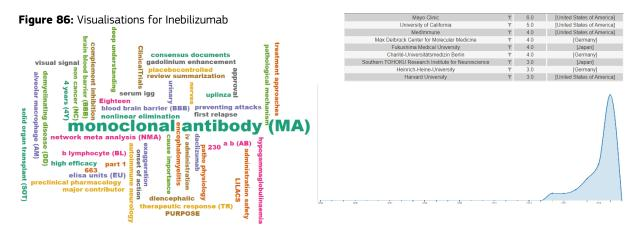
Heritable human genome editing

With the advent of modern genome editing techniques like CRISPR-Cas, interventions on the genome of gametes and embryos are now possible and could contribute to eradicate deadly genetic diseases and genetic orphan diseases. Heritable human genome editing raises a vast number of social, ethical and political issues.



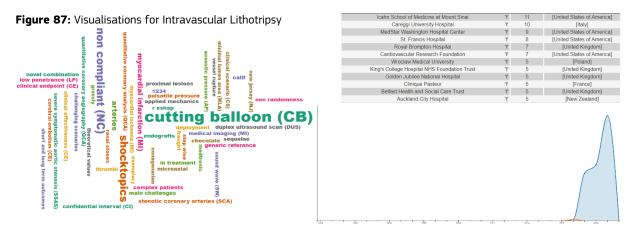
Inebilizumab

is a new drug that brings new promising perspectives in the treatment of neuromyelitis optica spectrum disorder, a rare inflammatory central nervous disease.



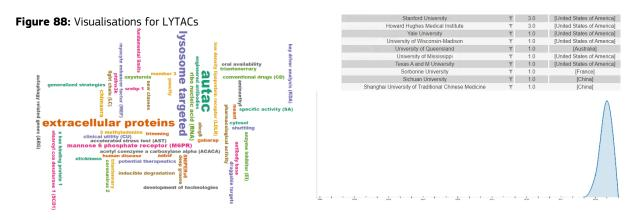
Intravascular Lithotripsy

is a new technique for treating severely calcified lesions that uses acoustic shockwaves to fracture the calcific plaques, improving luminal dimension gain and vessel expansion.



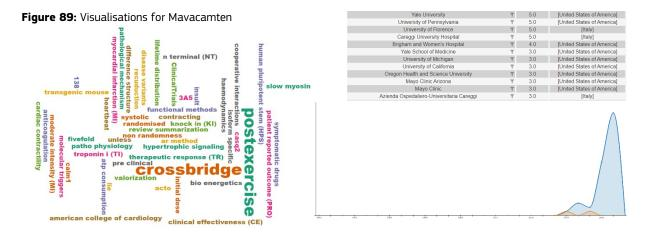
Lysosome TArgeting Chimaeras (LYTACs)

Targeted protein degradation is a relatively new technique to eliminate disease-causing undruggable proteins. LYTACs is the latest tool for targeted protein degradation that makes use of the lysosome degradation pathway. In particular, it targets extracellular proteins and proteins attached to the membrane.



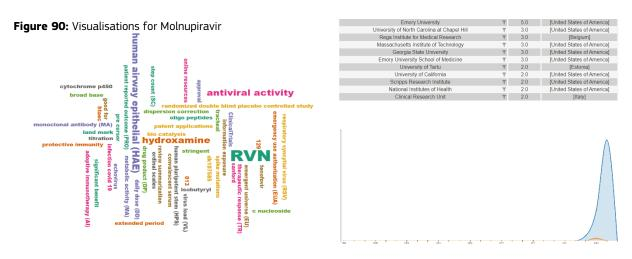
Mavacamten

is an inhibitor of cardiac myosin ATPase that is currently under development and testing as an oral medicine under development to treat symptomatic obstructive hypertrophic cardiomyopathy, for which there are no efficient treatment options.



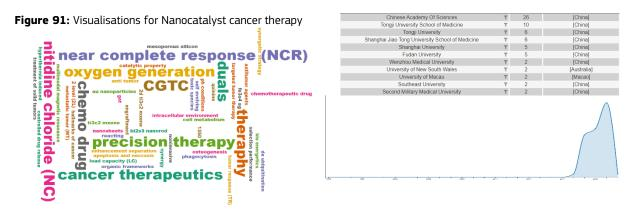
Molnupiravir

is a prodrug metabolised in the body as a mutagenic ribonucloside (active ribonucleoside triphosphate) and concentrates in genomes of RNA viruses during replication. The action mechanism is known as viral error catastrophe: the ribonucloside is incorporated into the RNA, leading to the accumulation of errors in the viral genome and the inhibition of replication. In the EU, it is being used to treat COVID-19 after EMA issued a pre-authorization for emergency use last year.



Nanocatalysts cancer therapy

Nanocatalytic medicine is emerging as a highly promising strategy for cancer therapeutics. It enables the suppression of tumors by generating toxic agents within tumors through catalytic reactions, without using traditional highly toxic and nonselective chemical drugs.

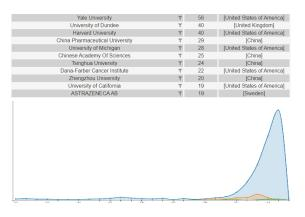


PROteolysis TArgeting Chimaeras (PROTACs)

are bifunctional molecules combining a ligand targeting a protein of interest and a ligand for binding to an E3 ubiquitin ligase. They are one of the tools used in targeted protein degradation, which is a relatively new technique to eliminate disease-causing undruggable proteins.

Figure 92: Visualisations for PROTACs




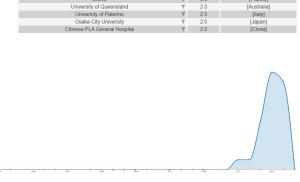


Soluble immune checkpoints

Immune checkpoints are cell membrane-bound systems of receptors and ligands able to switch on or off immune cell functions. A new form of soluble immune checkpoints has been discovered. They consist in biologically active molecules that participate to the regulation of immune responses. Applications in prognosis and prediction of response to therapy and in immunotherapy to fight cancer are being explored.

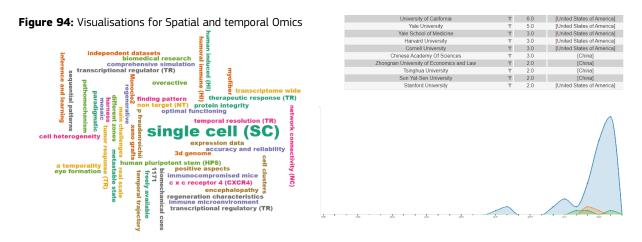
Figure 93: Visualisations for Soluble immune checkpoints





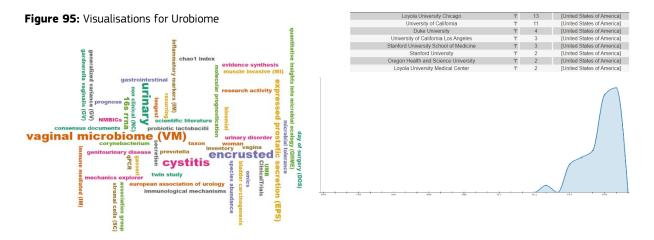
Spatial and temporal Omics

These new methods, also called pseudo time single cell analysis, are useful to detect inter and intra cellular differences in omics across distances or time. It allows for example to map the differences in proteins or RNA respectively produced in different parts of a tumour or produced across time as cells differentiate. These new methods are important for measuring and understanding the variations of different types of molecules during the course of a disease.



Urobiome

Studying the microbiome living in human urinary tract could potentially help understanding better a wide range of diseases like kidney or lower urinary tract diseases. Research is ongoing to understand the role of the microbes constituting the core urobiome of an individual.



Radar WS

Most of the radar visualisations for weak signals in Medicine and Biotechnology look alike: a sharp and flat triangle characteristic of high activeness, relatively low number of publications, and low persistence. 3 signals have different characteristics: Direct RNA sequencing, which is a technique that is explored for many years (the signal nevertheless has a relatively high activeness); CRISPR based diagnostic, which has a relatively more patents than the other signals; and Chemodynamic therapy which has a relatively high number of scientific publications and patents, compared to the other weak signals.



Figure 96: Radar Weak Signal for Medicine & Biotechnology

Radar Territories

European organisations contribute significantly to most of the weak signals in Medicine and Biotechnology Moreover, in most of those, the contribution is very balanced with the relative contribution of the US. In general, those are also topics in which China doesn't seem to have much interest. Some extreme country distributions are observed for BisCaO antiseptic, Chemodynamic Therapy, Nanocatalyst Cancer Therapy and eCIRP, for which one of the territories produced almost all of the documents retrieved (Japan, China, China and US respectively), with the other territories (including EU) contributing anecdotally.

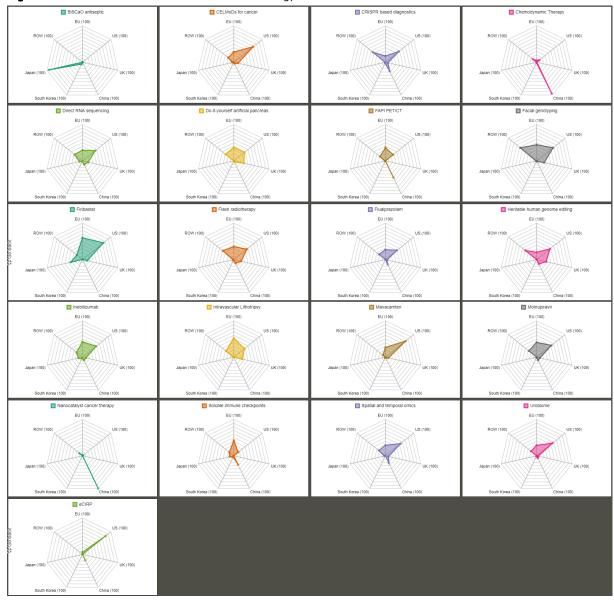
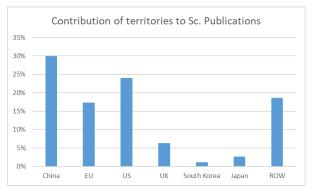


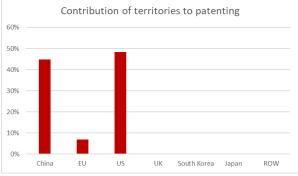
Figure 97: Radar Territories for Medicine & Biotechnology

From publishing to patenting

Again, while contributing to 17% of the scientific publications for the weak signals in Medicine and Biotechnology (China and US respectively at 30% and 24%), European organisations contribute to only 7% of the patents, leaving most of the patents to Chinese and US based organisations.

Figure 98: From publishing to Patenting for Medicine & Biotechnology





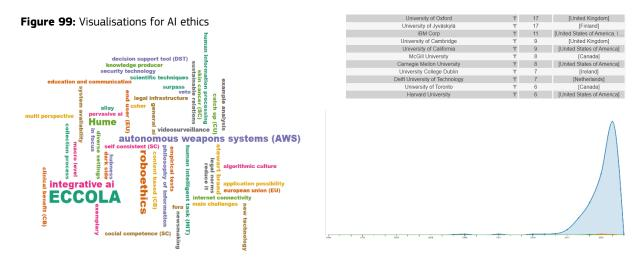
2.6 Societal issues

Dashboard:

https://www.timanalytics.eu/TimTechPublic/dashboard/index.jsp#/space/s_1854


AI ethics

Fast advances in Artificial Intelligence (AI), coupled to advances in robotics, will bring major disruptions in our Society. All the processes, systems, supply chains that underlie the functioning of our Society are increasingly dependent on digital technologies that integrate AI to various levels. The spreading of AI to digital systems raises ethical questions that the research community is currently addressing.



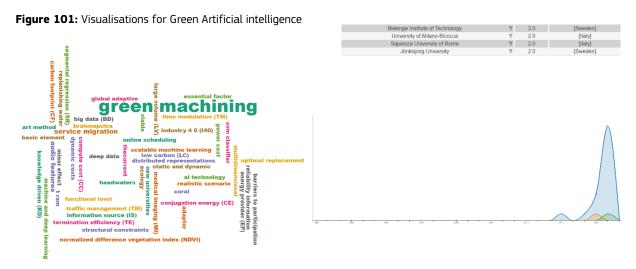
Fake news detection

Not surprising considering some recent events, research related to fake news and misinformation has rapidly increased in the last few years. Scientists from various fields are looking at means to detect fake news and track their propagation on social media.



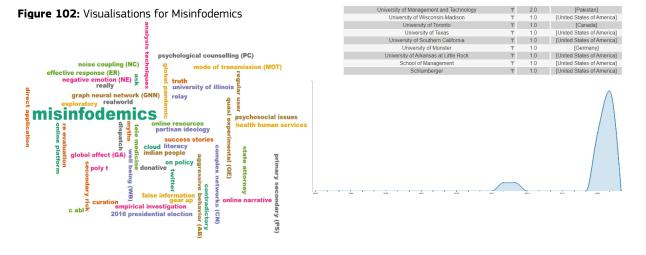
Green Artificial Intelligence

is a new research topic covering two dimensions: reduce the resource consumption of systems using artificial intelligence and explore how artificial intelligence can be used in processes and systems to decrease resources consumptions overall.



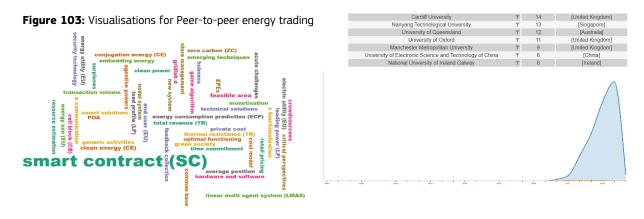
Misinfodemics

Since the onset of Sars-Cov2 in 2019, fake news and disinformation about the virus and the pandemic have been flourishing on social and sometimes more traditional media. But disinformation on epidemics was also observed for other events (e.g. measles cases US 2016 or Ebola in 2014-16). Research on the impact of such disinformation campaigns on health and society and on how to mitigate this impact is picking up.



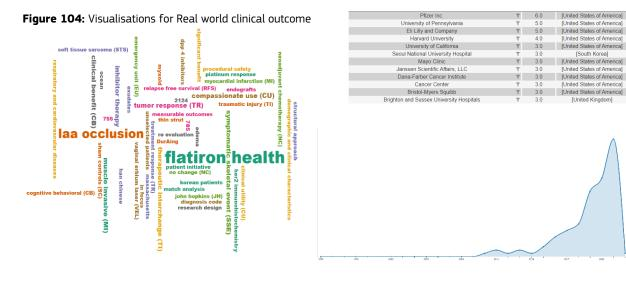
Peer-to-Peer energy trading

The current shift towards distributed energy resources implies that electricity generation and intermediary storage elements (like batteries) are distributed as well. This call for a new business model in which consumers have also become prosumers, generating and consuming energy. A peer-to-peer energy trading mechanism where prosumers interact (and transact) directly is being investigated.



Real world clinical outcome

This signal is actually strong, but it was evaluated as very important by the European Medicine Agency during their review. Real world clinical outcomes are safety and effectiveness data on medicines obtained from patient data collected outside random clinical trials, such as data provided by electronic health records. This data is of increasing importance for the development of medicines but also for their regulation, pricing and reimbursement as it can give insights into the effectiveness in a variety of clinical and patient populations an context.



Radar WS

All six of the weak signals have high activeness and very few patents. All ethics, Fake news detection, Real world clinical outcome have a high persistence. Combined with high activeness, this means that these topic are being discussed for a long time in scientific publications but that there is a recent surge in the number of publications. Green All and Misinfodemics have similar shapes: very new topics with a small number of publications. The weak signal on Real world clinical outcome has a particular shape, with very high persistence, high activeness, and a relatively low number of articles (115).

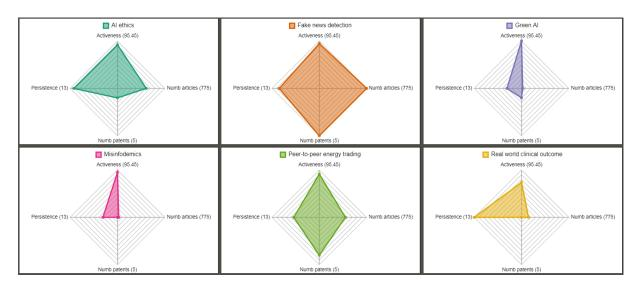


Figure 105: Radar Weak Signal for Societal issues

Radar Territories

Europe is well-positioned in weak signals related to societal issues, leading in a few of them. China, as observed in previous reports, is not very active in weak signal related to social sciences.

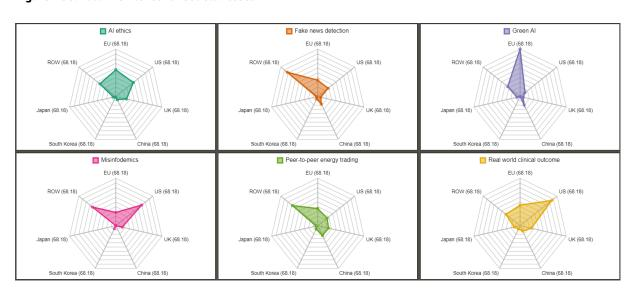
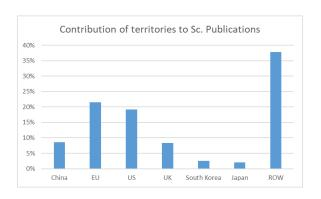


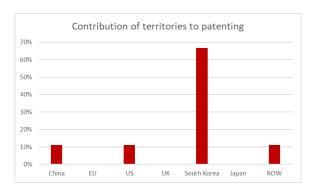
Figure 106: Radar Territories for Societal issues

From publishing to patenting

The dominance of European, Chinese, and US based organisations is less marked for weak signals on societal issues, with organisations from the rest of the world (mainly from India and Australia) contributing significantly to scientific publications. While Europe is not involved in patenting for the 6 weak signals, it must be noted that only 8 patents have been retrieved for all of the signals and the contribution to patenting should not be taken here has a concrete indication. Also, the particular nature of the topics makes it natural that very few patents were found.

Figure 107: From publishing to patenting for Societal issues





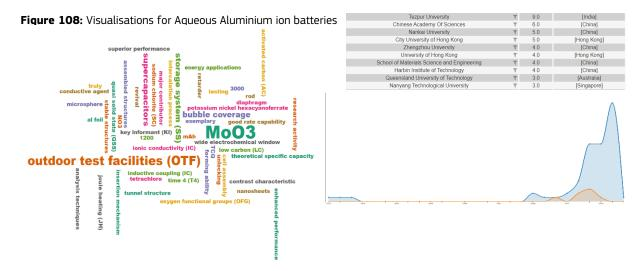
2.7 Energy

Dashboard:

https://www.timanalytics.eu/TimTechPublic/dashboard/index.jsp#/space/s 1855

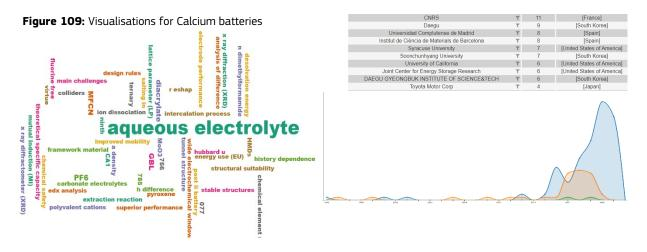
Aqueous Aluminium ion batteries

Because of their low manufacturing costs, superior safety, and flexibility, aqueous energy storage systems have attracted a lot of attention in the recent years and are the key to the widespread usage of wearable electronics. Among these aqueous energy storage systems, the aqueous Al ion battery is a promising candidate.




Calcium batteries

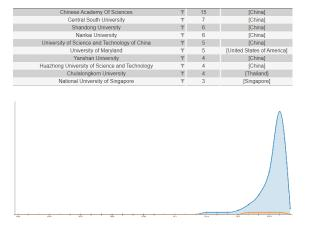
is considered as one of the most promising post-lithium era ion battery, mainly because of abundance of Calcium on Earth, the high volumetric capacity of multivalent ion batteries compared to monovalent metal batteries, and the low reduction potential of the couple Ca2+/Ca. Some recent advances related to the Calcium anode have triggered an increase in research on Calcium rechargeable batteries.



Dendrite-free Zinc battery

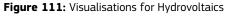
Rechargeable aqueous Zinc batteries are promising for portable electronic equipment and large-scale energy storage due to their high energy density and low manufacturing costs. However, their practical application has been put to a halt by the poor reversibility of Zinc anodes, mainly due to the growth of dendrites and other interfacial interfering reactions. Researchers are exploring how to produce dendrite-free Zinc batteries.



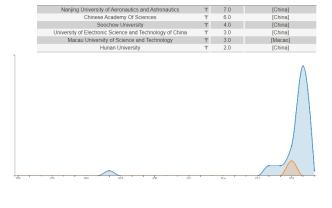


Hydrovoltaics

is the word coining a recently discovered phenomenon i.e. the generation of electricity induced by the evaporation of water that was interacting with nanostructured materials like graphene. Research to transform this effect observed in laboratory into a renewable source of electricity is still in its infancy, but could potentially lead to some disrupting innovations.







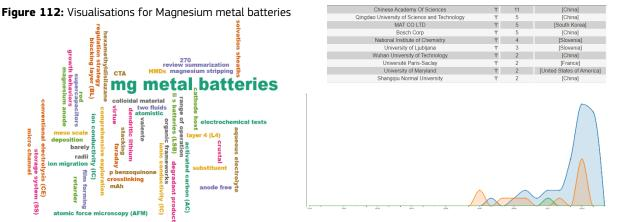
Magnesium metal batteries

are regarded as another promising alternative to lithium-ion batteries due to their high theoretical capacity, relatively high potential, and also due to the natural abundance of magnesium. Research is ongoing to bring Mg battery closer to commercial applications, notably on the corrosive nature of magnesium electrolytes, the irreversibility of the passivation of surfaces, and the lack of suitable cathode materials.






(AC)

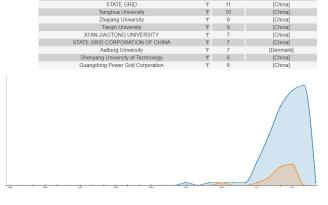


Multi-energy microgrids

In the recent years, multi-energy microgrids have emerged as platform for connecting multiple terminal resources and multiple distributed components for energy production, conversion, and storage. Using this type of grids allows to form a network of connected and optimized multiple energy sources, with the goal to minimize energy waste.

Figure 113: Visualisations for Multi-energy microgrids




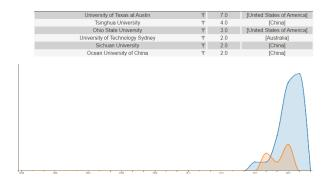


Potassium metal batteries

are promising energy storage devices with a theoretical high energy density and low manufacturing cost. Research is ongoing to tackle the two main challenges preventing this type of batteries to become a reliable technology: eliminating the dendrites growth issue and achieving a stable electrode/electrolyte interface.



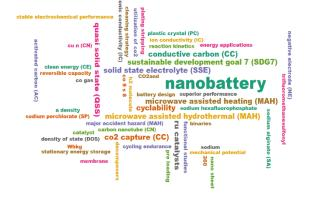


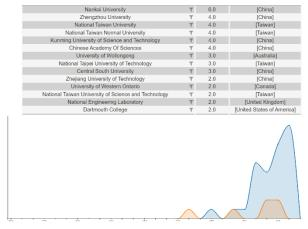


Sodium CO2 batteries

Rechargeable Na-CO2 batteries are promising energy storage devices with high theoretical energy density that use earth-abundant Sodium and CO2. Solutions are currently being explored for solving poor electrochemical performance and short durability. Batteries with cathode made of CO2 are also of potential interest for the exploration of Mars, where CO2 makes 96% of the atmosphere.

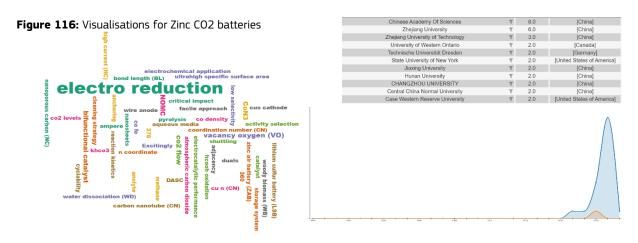
Figure 115: Visualisations for Sodium CO2 batteries





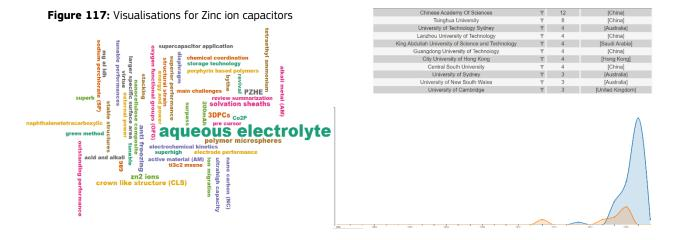
Zinc CO2 batteries

Rechargeable Zinc CO2 batteries are promising energy storage devices with high theoretical energy density that uses earth-abundant Zinc and CO2. Providing they become commercial viable, this type of batteries will allow to deal with greenhouse gas effect while providing alternative to lithium ion batteries.



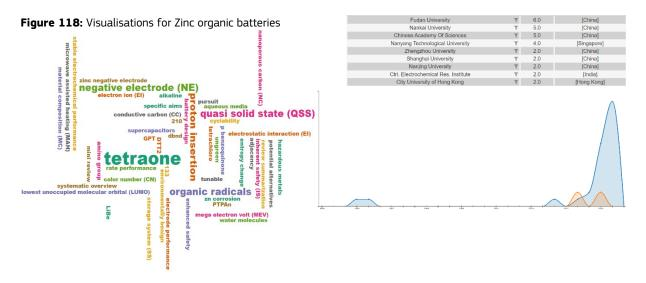
Zinc ion capacitors

are emerging high-performance hybrid capacitors that have great advantages: high-energy-power density, abundance of zinc, low production costs and high safety.



Zinc organic batteries

Zn-organic batteries are recently attracting attention of researchers, which are trying to alleviate their low energy density and corrosion and dendrites formation problems. Here too, the abundance of Zinc on the planet and their safety makes them good candidates for the next generation of batteries.



Radar WS

Three types of weak signals in Energy can be distinguished: narrow triangles (high activeness, relatively low persistence, relatively low number of scientific publications and patents), broad triangles (high activeness, average persistence and number of articles, low number of patents), and diamonds (which have a lower activeness and many more patents).

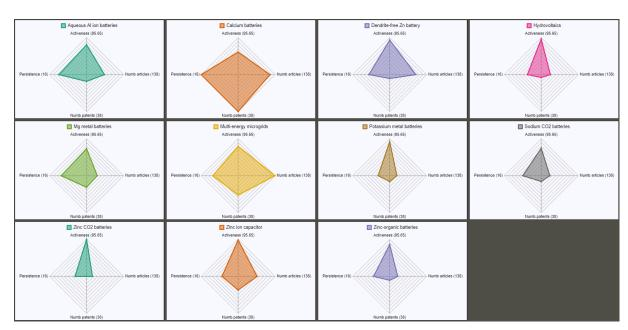


Figure 119: Radar Weak Signal for Energy

Radar Territories

Europe is well-positioned for Calcium batteries, Magnesium metal batteries, multi energy grid, and to a lesser extend in Zinc CO2 batteries. However, China is leading in most of the weak signals.

Dendrite-free Zn batter

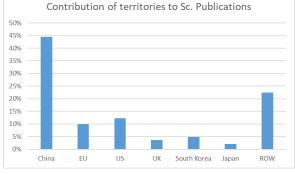
Figure 120: Radar Territories for Energy

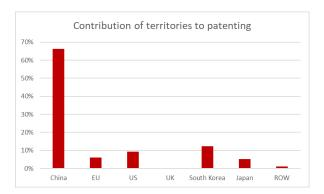
From publishing to patenting

Chinese organisations contribute massively to scientific publications for the weak signals in Energy, which reflects in patenting where also most of the patents originate from China.



Figure 121: From publishing to Patenting for Energy





3 Methodology

3.1 Data

For the purpose of this report, scientific publications are considered as a proxy of early technological development. The assumption is that a weak signal of technological development in a certain domain will see a sudden increase in the number of publications (see figure 122).

The Scopus database of scientific publications from Elsevier (covering 01/1996 to 12/2021) was used for the detection of weak signals. Scopus is Elsevier's abstract and citation database and covers nearly 36,377 scientific journals from approximately 11,678 publishers, of which 34,346 are peer-reviewed journals in top-level subject fields such as life sciences, social sciences, physical sciences and health sciences. The methodology applied for this exercise combines text mining, scientometrics and domain/topic knowledge.

3.2 Detection of raw weak signals

The approach is to automatically build sets of documents that represent as many concepts included in the data as possible. Indicators are then calculated on those sets to filter for the most emerging ones.

Building the sets of documents

The sets are built by automatically querying the Scopus database for concepts from a text-mining generated dictionary. The creation of the dictionary is a crucial step in this process. The dictionary of multi-words concepts is generated from a corpus of documents using text mining techniques. Single and compound words as well as acronyms are extracted from titles, abstracts and keyword fields in the reference corpus. To capture the recent vocabulary used in scientific publications, documents from the last seven years (2015-2021) of the Scopus database are used as corpus (~11 million scientific publications). The extracted words are then processed to group instances of the same concept, remove inconsistencies in e.g. spelling or word choice, rank the concepts by relevance and store them in a dictionary. For the 2021 round of weak signal detection, the resulting dictionary was composed of 7.884.935 concepts, each of them subsequently used in an automated query process that builds an equivalent number of sets containing scientific publications ranging from 1996 to 2021³⁶.

Detection of raw weak signals

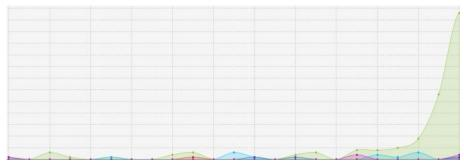
After the creation of the sets of documents – each of them representing a "concept" – a custom-built indicator called "activeness" is used to sort these sets. This indicator is defined as the ratio between the number of documents retrieved for a certain period and the total number of documents retrieved for the period 1996-2021. For example, activeness[2019-2021] corresponds to the ratio [#documents published during the period 2019-2021] / [#documents published during the period 1996-2021]. A high activeness score means that a high percentage of documents has been published during the selected period. The following activeness indicators have been used to detect the weak signals from the list of sets: activeness[2017-2021], activeness[2019-2021] and activeness[2020-2021]. The sets are ordered by decreasing activeness for further evaluation.

_

³⁶ Detecting weak signals implies looking into the past to verify novelty.

The sets containing scientific articles with a high activeness are considered as raw weak signals i.e. they might be related to emerging topics in science or emerging technologies.

Figure 122: Typical shape of a weak signal on a graph #documents (Y-axis) Vs years (X-axis).



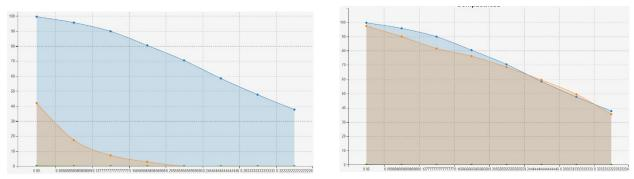
3.3 Selection of relevant weak signals

Filtering before reconstruction

Various filters are used to refine the list of raw weak signals, which inevitably also contains false positives. These filters are based on size of the sets of documents, manual detection or semantic proximity.

First, a simple filter is applied to reject sets that do not reach a certain minimum number of documents (the trigger was put on 5 documents for the present exercise). Manual filtering is also used to reject sets resulting from errors in the original corpus (e.g. spelling mistakes). A more elaborated filtering relying on "semantic compactness" is used to reject weak signals containing documents that are not similar from a semantic perspective. Weak signals pertaining to different conceptual areas but with one or two semantic concepts in common are not considered (e.g. documents related to a conference where the only common term between the documents is the name of said conference). As shown in figure 123, "compactness" in TIM shows the percentage of documents (y axis, from 0 to 100%) that have at least 10 documents within the similarity threshold on the x-axis. In the figure below, one can see the compactness graph for two sets of documents (orange curves): "Metallic nanoparticles in food" on the left, "Tenebrio Molitor" (an insect) on the right. The orange curve is always compared to two other curves, for reference: a blue curve based on a very compact set, and a green curve based on randomly collected scientific publications.

Figure 123: Typical shapes for a non-compact (left) and a compact set of documents (right)



Compactness helps to understand how similar the documents within the sets are. For some f the sets, a higher variability of topics is expected in the documents (resulting in articles less similar and therefore a lower compactness, as exemplified on the left for "Metallic

nanoparticles in food") and for some others the similarity among documents is expected to be higher (when the topic is narrower, like for "Tenebrio Molitor" on the right, resulting in a higher compactness). One can observe that the compactness (orange curve) is very different for the two sets. The graph are to be interpreted as follow. For "Metallic nanoparticles in food" (left), 40% of the documents in the set have at least ten documents with whom semantic distance is smaller than 0,05 (which is a very low semantic similarity). For Tenebrio Molitor (right), 95% of the documents are within that similarity range. The second points on the left graph is located at (0.15,16): only 16% of the documents have at least 10 documents similar when the threshold is increased to 0.15 of semantic similarity. For the graph on the right, the second point is at (0.15, 90): 90% of the documents have at least 10 documents that are similar with a threshold at 0.15. the same for the other points on the graphs.

In other words, the higher and more horizontal the orange curve is, the more compact the set of documents is i.e. the more it is composed by semantically similar documents. The faster the orange curve goes to zero, the less compact the set of documents is i.e. the more diverse the documents are. To compute these compactness curves, each document in the set is first compared to the other documents using cosine similarity. A minimum value of cosine distance under which two documents are not considered similar is then fixed:

- If cosine similarity > threshold, the two documents are similar
- If cosine similarity < threshold, the two documents are not similar This threshold was fixed at 0.35 for the present exercise.

A document that is not similar to at least 10 other documents is considered as an outlier relatively to the other documents in the set. See annex below for more information on semantic similarity in TIM.

Reconstruction in TIM Technology

To finalise the selection, new sets of articles are created for the promising raw weak signals in the TIM Technology system, which, in addition to scientific publications, also contains patents and EU R&D grants.

This "reconstruction" consists in optimising the search queries to increase the recall of documents and to further validate the list of signals. Because of the semantic nature of the process, it may be that what was considered as a weak signal appears to be a strong signal i.e. a trend or an issue known for long. A typical example is a technology for which a new word, or new semantic concept appears after a few years: although the technology is not new, the concept is new and it might be detected in the weak signal process. Other examples of such false positive include typos or specific conference names. This reconstruction in TIM Technology may appear as a tedious process, but it is the unfortunate price to pay for a highly sensitive process. Various features support the optimisation of the search queries: relevant keywords, clustering of articles, documents gram, compactness, document list and online access.

The full list of search queries can be found in figure 129 at the end of this report.

Relevant keywords

The relevant keywords function in TIM is used to rapidly spot keywords that although relevant to the set of documents considered are not related to the weak signals. In other words, scanning through the list of relevant keywords allows to spot the keywords related to outliers i.e. articles recalled by the search query but not related to the topic of the weak signal.

The relevance of the keywords are calculated as follow. First a bag of concepts is built, containing concepts with a rank associated to each of them. The bag of concepts can be calculated at the level of individual documents or for a group of documents. In the case of relevant keywords, it is the bag of concepts for the set of documents. For each of these concepts, the Inverse Document Frequency (IDF) is calculated, where

$$IDF = log \frac{number of docs with concept}{total number of docs}$$

The idea behind the IDF calculation is that more weight is given to the terms that are rarer. To calculate the rank:

Rank = frequency
$$\times$$
 IDF \times mod_field


where frequency is the number of times the concept appears in set of documents and mod_field is a modifier that gives more or less weight to the terms depending on where they are found (title, abstract or keyword). In the specific case of relevant keywords, the modifier is calculated as follows: Title: 1 Abstract: 0.5 Keyword: 2. This is made so that the "important" words are attributed a higher rank.

Clustering

This functionality is useful to rapidly spot the composition of a collection of documents. Outliers can be quickly identified; the search query is then modified accordingly. The clustering is the grouping of a set of documents in such a way that documents in the same group (called a cluster) are more similar (in some sense) to each other than to those in other groups (clusters).

In figure 124, each node represents a cluster of documents. The documents that are inside a cluster are considered to be similar to each other, i.e. they have a cosine similarity higher than the threshold (set here at 0.35). The name of the cluster – or label of the node – is the keyword that is the most relevant in the cluster of documents.

Figure 124: Clusters for the set "Zinc oxide nanoparticles".



Document gram: is a graphic representation of the semantic distance (or similarity) between documents in a set of documents. It is another way of taking a quick glance at the composition of a document collection. It allows to spot easily outlier articles and detect the keywords that should be used to exclude them.

Figure 125: example of document gram for the set of documents on the weak signal "Zinc oxyde nanoparticles".

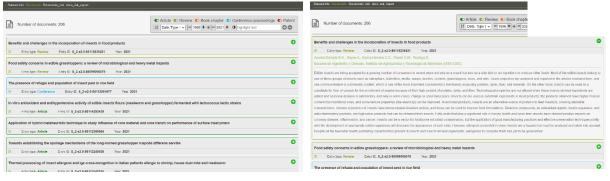


Each node represents a document in the set. An edge between two nodes is present if the cosine similarity between the two document vectors is higher than the threshold (the threshold is set by default at 0.35). The size of the edge is proportional to the cosine similarity between the pair of documents. The size of the node represents the number of documents that are similar (over a specific threshold).

Document list and online access

In some cases, access to the articles composing the set of documents for a weak signal is needed to fine tune the search queries used to reconstruct the signals in TIM Technology. TIM's document list presents the main information about each document in a set and offers, whenever possible, to access directly to the articles online. Final access to the full version of the articles will of course depend on the access right of the user.

Figure 126: Document list and online access.



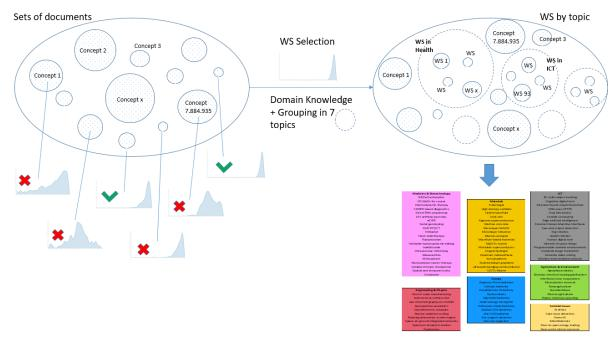
Domain knowledge

Domain knowledge can be used to further select the weak signals of relevance for a particular scientific area or policy field. For the present round of detection, domain knowledge related to biotechnologies, medicine and health was provided by the European Medicine Agency, whose experts highlighted which weak signals were the most relevant relative to their technical knowledge and policy remit.

Grouping in 7 topics

Using the main journal categories to which the documents of each weak signals belong, a grouping of the 93 weak signals has been made to facilitate the readability of the report. Many of the weak signals are of course cross topics.

Figure 127: Selection of the weak signals



Few words on the semantic distance in TIM

Several features in TIM are using the semantic similarity between documents e.g. clustering, document gram or compactness. This similarity that is measured is similarity in the meaning (semantic, beyond lexicographical): similarity is defined over a set of documents and the distance between documents is based on the likeness of their meaning or semantic content. Computationally speaking, semantic similarity can be estimated using statistical means such as a vector space model to correlate words and concepts. For each document a vector in a semantic space is computed. Vector operations can then be used to compare the vectordocuments with one another. Cosine similarity measures the similarity between two vectors of an inner product space. It is measured by the cosine of the angle between two vectors and determines whether two vectors are pointing in roughly the same direction. It is often used to measure document similarity in text analysis and is expressed as follow:

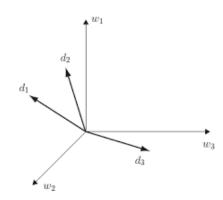
similarity =
$$\cos(\theta) = \frac{A \cdot B}{\|A\| \|B\|} = \frac{\sum_{i=1}^{n} A_i B_i}{\sqrt{\sum_{i=1}^{n} A_i^2 \sqrt{\sum_{i=1}^{n} B_i^2}}}$$

with A and B two vectors of terms and $cos(\theta)$ the $similarity = \cos(\theta) = \frac{A \cdot B}{\|A\| \|B\|} = \frac{\sum_{i=1}^{n} A_i B_i}{\sqrt{\sum_{i=1}^{n} A_i^2} \sqrt{\sum_{i=1}^{n} B_i^2}}$ With A and B two vectors of terms and cos(o) the similarity between them. A cosine value of zero means that the two document vectors are orthogonal (90 degrees) and have no similarity at all. A cosine value of 1 would mean that the angle

between the two vectors is 0 degrees and the document vectors are identical. The similarity metric between two documents calculated in TIM is therefore a value between 0 and 1.

Figure 128: Vectorial representation of a cosine distance measurement.

cosΘ(d1-d2)= semantic distance between d1 and d2



List of search queries used to reconstruct the weak signals in TIM

Figure 129: List of search queries.

Weak signals	Query
PROteolysis TArgeting Chimeras (PROTACs)	topic: ("PROteolysis TArgeting Chimeras" OR PROTAC)
mxenes aerogels	topic:("mxene aerogel"~2)
hydrovoltaics	topic:(hydrovoltaics)
Dendrite-free zn battery	topic:("dendrite free"~2 AND "zinc battery"~2)
organohydrogel	topic:("organohydrogel" OR "organo hydrogel"~2)
microplastic removal	topic:("microplastic removal"~2)
nanocatalyst cancer therapy	topic:(nanocatalytic AND (cancer OR tumor) AND therapy)
Zinc CO2 batteries	topic:("ZN CO2 batteries"~2 OR "zinc CO2 batteries"~2)
hybrid nanofluid	topic:"hybrid nanofluid"
Zinc ion capacitor	topic: "yorid Harioffold" topic:("zinc ion capacitor"^2)
Zinc-organic batteries	topic:("zinc organic batteries"~2 OR "zn organic batteries"~2)
-	
agrivoltaics	topic:(agrophotovoltaic OR agrivoltaic)
Flualprazolam	topic:Flualprazolam
plastic chemical upcycling	topic:(("chemical upcycling" AND (plastics OR polymer OR waste)) OR "plastic upcycling"~1 OR "polymer upcycling"~1)
Gas chromatogrion mobility spectrometr	topic:("gas chromatography-ion mobility spectrometry"~2)
rotating detonation rocket engine	topic:("rotating detonation rocket engine"~2)
eutectogel	topic:(eutectogel OR "deep eutectic solvent gel"~2)
interfacial solar evaporators	topic:(("interfacial solar evaporation"~2 OR "solar vapor generation"~2 OR "interfacial solar vapor generation"~2) AND
interradar sorar evaporators	(desalination OR "water purification"~2))
aqueous Al ion batteries	topic:("aqueous al batteries"~2 OR "aqueous aluminum batteries"~2) NOT ti:"non aqueous"
plasma agriculture	topic:("plasma agriculture"~2 OR "plasma seed treatment"~2)
V2CTx MXene	topic:("V2CTx MXene"~2)
Mg metal batteries	topic:("MG metal batteries"~2 OR "magnesium metal batteries"~2)
nb2ctx mxene	topic:("nb2ctx mxene"~3)
	topic:("calcium battery" OR "calcium ion battery" OR "calcium rechargeable batteries"~2 OR "CA rechargeable
calcium batteries	batteries"~2)
wireless time sensitive network	topic:("wireless TSN" OR "wireless time sensitive network"~2)
human digital twin	topic:("human digital twin"~2)
health chatbots	topic:("health chatbot"~2)
Earable computing	topic:("earable computing"~2)
Biomass chemical looping gasification	topic:("Biomass chemical looping gasification"~2)
cognitive digital twin	topic:("cognitive digital twin"~2)
programmable wireless environments	topic:("programmable wireless environments" OR ("intelligent surface" OR "programmable surface" OR "reconfigurable surface") AND wireless))
Internet of space things	topic:("Direct-to-Satellite IoT"~2 OR "DtS IoT" OR "Internet of Space Things" OR "internet of space IOS"~2)
DNS-over-HTTPS	topic:("DNS-over-HTTPS"~2)
unpaired image-to-image translation	topic:("unpaired image image translation"~2 OR "unpaired image translation"~2)
Directed Acyclic Graph DLT	topic:(("Directed Acyclic Graph" AND (blockchain OR "distributed ledger")) OR "DAG blockchain"~2 OR "DAG DLT"~2)
Directed Acyclic diaphi DE1	
green ai	topic:("green ai" OR "green artificial intelligence"~1 OR "green machine learning" OR "artificial intelligence resource efficiency"~2) NOT ti:quantum
Four shot object detection	
Few-shot object detection	topic:("Few-shot detection"~1 OR (FSOD AND object AND detection))
dual blockchain	topic:("dual blockchain" OR "double blockchain") NOT topic:("double spending")
edge artificial intelligence	topic:("edge artificial intelligence"~2) NOT topic:cutting
Sodium CO2 batteries	topic: ("NA CO2 batteries"~2 OR "sodium CO2 batteries"~2 OR "sodium carbon dioxide batteries"~2 OR "NA carbon dioxide
	batteries"~2)
Al ethics	topic:("Al ethics"~2)
Peer-to-peer energy trading	topic:("peer to peer energy trading"~2 OR "peer to peer energy market"~2)
misinfodemics	topic:(misinfodemics OR "misinformation epidemics"~2 OR "disinformation epidemics"~2)
space-air-ground integrated networks	topic:("space-air-ground integrated networks"~2)
fog robotics	topic:("fog robotics")
potassium metal batteries	topic:("potassium metal batteries"~2)
twisted bilayer graphene	topic:("twisted bilayer graphene")
ionic skin	topic:("ionic skin")
nanoparticle exsolution	topic:("nanoparticle exsolution"~2)
optoelectronic synapses	topic:("optoelectronic synapses"~2)
3D multi-object tracking	topic:("3D multi-object tracking"~2 OR "3D multi-object detection"~2)
autonomous surface ship	topic:(("autonomous surface ship"~2 OR "unmanned surface ship"~2 OR "autonomous vessels"))
·	topic:("atomic scale manufacturing"~2 OR "close to atomic scale manufacturing"~2 OR "sub 10nm manufacturing"~2
Atomic scale manufacturing	"atomic scale fabrication"~2 OR "close to atomic scale fabrication"~2 OR "sub 10nm fabrication"~2)
	topic:(("mycelium materials"~1 AND based) OR "mycelium material" OR ("mycelium composite"~1 AND based) OR
managlione have described	
mycelium-based materials	"mycelium composite") NOT topic:(biochemistry OR camemberti OR pasteurized OR accumulation OR flammulina OR Larch OR Paracoccidioidomycosis OR "white rot")
	Larch LIR Paracoccidioidomycocic (1R "white rot")
versatile video coding	topic:("versatile video coding")

Weak signals	Query		
Fake news detection	topic:("fake news detection"~2)		
Inebilizumab	topic:("inebilizumab")		
kagome superconductors	topic:("superconductors kagome"~3)		
nanofertilisers	topic:(nanofertiliser OR "nano fertiliser" OR "fertiliser nanoparticle"~2)		
Passive radiative cooling	topic:("passive radiative cooling")		
martian concrete	topic:("martian concrete"~2 OR marscrete)		
multi-energy microgrids	topic:("multi energy microgrid" OR "multi energy micro grid" OR "combined energy microgrid" OR "combined energy micro grid" "mixed energy microgrid" OR "mixed energy micro grid")		
spintronic terahertz emitter	topic:("spintronic terahertz emitter"~2)		
quantum metasurfaces	topic:("quantum metasurfaces"~2)		
nickelate superconductor	topic:((superconductor AND (NdNiO2 OR LaNiO2 OR SrNIO2 OR xSRxNIO2)) OR "nickelate superconductor"~2)		
external Human-Machine Interfaces			
high entropy carbides	topic:(("high-entropy carbide"~2 AND ceramics) OR ("high entropy ceramics"~2 AND carbides))		
nanoagriculture	topic:("nano* agriculture"~2 OR nanoagriculture OR nanofertiliser OR nanopesticides OR "nanobiosensor agriculture"~2)		
Soluble immune checkpoints	topic:"soluble immune checkpoint"		
CRISPR based diagnostics	topic:("CRISPR diagnostic"~2)		
Facial genotyping	topic:(Chark diagnostic 2) topic:(DeepGestalt OR "face2gene" OR "facial genotyping" OR "Computer aided facial analysis" OR (("dysmorphic recognition"~2 OR "dysmorphology analysis"~2 OR "facial analysis" OR "facial dysmorphology") AND ("computer aided" OR "machine learning" OR "algorithm") AND (phenotype OR genotype OR disease OR syndrome OR diagnosis)))		
Flash radiotherapy	topic:"Flash radiotherapy"		
Do-it-yourself artificial pancreas	topic:("DIY APS" OR "do-it-yourself artificial pancreas" OR "DIY artificial pancreas" OR "OpenAPS" OR "do-it-yourself APS")		
Firibastat	topic:firibastat		
eCIRP	topic:("extracellular cold inducible RNA binding protein" OR eCIRP)		
FAPI PET/CT	topic:("fapi pet ct" OR ("isotope labelled fibroblast activation protein inhibitor" AND pet AND ct))		
Urobiome	topic:("urinary tract microbiome" OR urobiome)		
CELMoDs for cancer	topic:(CELMoDs OR "Cereblon E3 ligase modulator")		
Direct RNA sequencing	topic:"direct RNA sequencing"		
Chemodynamic Therapy	topic:(("chemodynamic therapy" OR "CDT therapy") AND (cancer OR tumor))		
LYsosome-TArgeting Chimaeras (LYTACs)	topic:("lysosome targeting chimaera" OR lytac OR "lysosome targeting chimera")		
	topic:(("bioshell calcium oxide" OR biscao OR "bio shell calcium oxide" OR "heated Scallop Shell Powder") AND (antiseptic		
BiSCaO antiseptic	OR disinfectant OR sanitizer OR pathogen OR disinfection OR microbicidal OR bactericidal))		
Mavacamten	topic:mavacamten		
Molnupiravir	topic:(Molnupiravir OR "EIDD 2801" OR "MK 4482")		
Intravascular Lithotripsy	topic:"intravascular lithotripsy"		
Real world clinical outcome	topic: "real world progression free survival" OR "real world clinical outcome")		
Spatial and temporal omics	topic:("spatial omics" OR "temporal omics" OR "pseudo time single cell"~2)		
Heritable human genome editing	topic:("heritable human genome editing" OR (HHGE AND genome AND editing))		
Twistronics	topic:(rientable numail genome enting on (initial AND genome AND enting))		
Ultrawide bandgap semiconductor	topic:("ultrawide bandgap semiconductor"~2)		
ordawide bandgap serificonductor	topic:("monolayer tellurene"~2 OR "two dimensional tellurene"~2 OR "nanosheet tellurene"~2 OR "nanoplate		
Monolayer Tellurene	tellurene"~2 OR "mono layer tellurene"~2 OR "layered tellurene"~2)		
Monolayer MA2Z4	topic:((monolayer OR nanosheet OR "layered MoSi2N4"~2 OR "layered WSi2N4" OR "two dimensional" OR nanoplate OR "mono layer") AND (MoSi2N4 OR WSi2N4)) OR topic:(MA2Z4)		
Twin graphene	topic:("twin graphene")		

List of figures and tables

Figure	1: Visualisations at Weak Signal level	6
Figure	2: Visualisations at topic level	8
Figure	3: Typical shapes for radar visualisation Weak Signal	9
Figure	4: Visualisations at topic level "From publishing to Patenting"	9
Figure	5: List of the weak signals by topic	10
Figure	6: Visualisations for Atomic scale manufacturing	11
Figure	7: Visualisations for Autonomous surface ships	11
Figure	8: Visualisations for Gas chromatography-ion mobility spectrometry	12
Figure	9: Visualisations for Nanoparticles exsolution	12
Figure	10: Visualisations for Optoelectronic synapses	12
Figure	11: Visualisations for Passive radiative cooling	13
Figure	12: Visualisations for Rotating detonation rocket engines	13
Figure	13: Visualisations for Space-air-ground integrated network	13
Figure	14: Visualisations for Spintronic THz emitter	14
Figure	15: Visualisations for Twistronics	14
Figure	16: Radar Weak Signal for Engineering and Physics	15
Figure	17: Radar territories for Engineering and Physics	16
Figure	18: From publishing to Patenting for Engineering and Physics	16
Figure	19: Visualisations for 3D multi-object tracking	17
Figure	20: Visualisations for Cognitive digital twin	17
Figure	21: Visualisations for Directed acyclic graph	18
Figure	22: Visualisations for DNS over HTTPS	18
Figure	23: Visualisations for Dual blockchain	18
Figure	24: Visualisations for Earable computing	19
Figure	25: Visualisations for Edge artificial intelligence	19
Figure	26: Visualisations for External human-machine interfaces	19
Figure	27: Visualisations for Few-shots object detection	20
Figure	28: Visualisations for Fog robotics	20
Figure	29: Visualisations for Heatlh chatbot	20
Figure	30: Visualisations for Human digital twin	21
Figure	31: Visualisations for Internet of space things	21
Figure	32: Visualisations for Programmable wireless environment	21
_	33: Visualisations for Unpaired image-to-image translation	
_	34: Visualisations for Versatile video coding	22
Eigura.	35. Vigualizations for Wireless time consitive network	วว

Figure	36 :	Radar Weak Signal for ICT	23
Figure	37 :	Radar Territories for ICT	24
Figure	38:	From publishing to Patenting for ICT	24
Figure	39:	Visualisations for Eutectogel	25
Figure	40:	Visualisations for High-entropy carbide ceramics	25
Figure	41:	Visualisations for Hybrid nanofluids	26
Figure	42:	Visualisations for Ionic skin	26
Figure	43:	Visualisations for Kagome superconductors	27
Figure	44:	Visualisations for Martian concrete	27
Figure	45:	Visualisations for Monolayer MA2Z4	27
Figure	46:	Visualisations for Monolayer Tellurene	28
Figure	47:	Visualisations for Mxenes aerogels	28
Figure	48:	Visualisations for Mycelium-based materials	28
Figure	49:	Visualisations for Nb2CTx MXene	29
Figure	50:	Visualisations for Nickelates superconductors	29
Figure	51:	Visualisations for Organohydrogels	30
Figure	52 :	Visualisations Quantum metasurfaces	30
Figure	53:	Visualisations for Twin graphene	30
Figure	54:	Visualisations for Twisted bilayer graphene	31
Figure	55:	Visualisations for Ultrawide bandgap semiconductors	31
Figure	56:	Visualisations for V2CTx MXene	31
Figure	57 :	Radar Weak Signal for Materials	32
Figure	58 :	Radar Territories for Materials	33
Figure	60:	EU/world map for "hybrid nanofluids"	34
Figure	61:	From publishing to Patenting for Materials	34
Figure	62:	Visualisations for Agrivoltaics	35
Figure	63:	Visualisations for Biomass chemical looping gasification	35
Figure	64:	Visualisations for Interfacial solar-driven evaporators	36
Figure	65:	Visualisations for Microplastics removal	36
Figure	66:	Visualisations for Nanoagriculture	36
Figure	67:	Visualisations for Nanofertilisers	37
Figure	68:	Visualisations for Plasma agriculture	37
Figure	69:	Visualisations for Plastic chemical upcycling	37
Figure	70 :	Radar Weak Signal for Agriculture & Environment	38
Figure	71 :	Radar Territories for Agriculture & Environment	38
Figure	72:	From publishing to Patenting for Agriculture & Biotechnology	39

Figure	73: Visualisations for BiSCaO antiseptics	40
Figure	74: Visualisations for aphantasia	40
Figure	75: Visualisations for Chemodynamic therapy	41
Figure	76: Visualisations for CRISPR-based diagnostics	41
Figure	77: Visualisations for Direct RNA sequencing	41
Figure	78: Visualisations for Do-it-yourself artificial pancreas	42
Figure	79: Visualisations for eCIRP	42
Figure	80: Visualisations for Facial genotyping	42
Figure	81: Visualisations for FAPI PET/CT	43
Figure	82: Visualisations for Firibastat	43
Figure	83: Visualisations for Flash radiotherapy	43
Figure	84: Visualisations for Flualprazolam	44
Figure	85: Visualisations for Heritable human genome editing	44
Figure	86: Visualisations for Inebilizumab	44
Figure	87: Visualisations for Intravascular Lithotripsy	45
Figure	88: Visualisations for LYTACs	45
Figure	89: Visualisations for Mavacamten	45
Figure	90: Visualisations for Molnupiravir	46
Figure	91: Visualisations for Nanocatalyst cancer therapy	46
Figure	92: Visualisations for PROTACs	47
Figure	93: Visualisations for Soluble immune checkpoints	47
Figure	94: Visualisations for Spatial and temporal Omics	48
Figure	95: Visualisations for Urobiome	48
Figure	96 : Radar Weak Signal for Medicine & Biotechnology	49
Figure	97 : Radar Territories for Medicine & Biotechnology	50
Figure	98: From publishing to Patenting for Medicine & Biotechnology	51
Figure	99: Visualisations for AI ethics	52
Figure	100: Visualisations for Fake news detection	52
Figure	101: Visualisations for Green Artificial intelligence	53
Figure	102: Visualisations for Misinfodemics	53
Figure	103: Visualisations for Peer-to-peer energy trading	54
Figure	104: Visualisations for Real world clinical outcome	54
Figure	105 : Radar Weak Signal for Societal issues	55
Figure	106 : Radar Territories for Societal issues.	55
Figure	107: From publishing to patenting for Societal issues	56
Figure	108. Visualisations for Aguagus Aluminium ion hatteries	57

Figure 109: Visualisations for Calcium batteries
Figure 110: Visualisations for Dendrite-free Zinc battery
Figure 111: Visualisations for Hydrovoltaics
Figure 112: Visualisations for Magnesium metal batteries
Figure 113: Visualisations for Multi-energy microgrids
Figure 114: Visualisations for Potassium metal batteries
Figure 115: Visualisations for Sodium CO2 batteries
Figure 116: Visualisations for Zinc CO2 batteries
Figure 117: Visualisations for Zinc ion capacitors
Figure 118: Visualisations for Zinc organic batteries
Figure 119 : Radar Weak Signal for Energy
Figure 120 : Radar Territories for Energy
Figure 121: From publishing to Patenting for Energy
Figure 122: Typical shape of a weak signal on a graph #documents (Y-axis) Vs years (X-axis) 66
Figure 123: Typical shapes for a non-compact (left) and a compact set of documents (right)
Figure 124: Clusters for the set "Zinc oxide nanoparticles"
Figure 125: example of document gram for the set of documents on the weak signal "Zinc oxyde nanoparticles".
Figure 126: Document list and online access. 69
Figure 127: Selection of the weak signals
Figure 128: Vectorial representation of a cosine distance measurement
Figure 129: List of search queries

GETTING IN TOUCH WITH THE EU

In person

All over the European Union there are hundreds of Europe Direct centres. You can find the address of the centre nearest you online (eu/contact-eu/meet-us-en/).

On the phone or in writing

Europe Direct is a service that answers your questions about the European Union. You can contact this service:

- by freephone: 00 800 6 7 8 9 10 11 (certain operators may charge for these calls),
- at the following standard number: +32 22999696,
- via the following form: $\underline{\text{european-union.europa.eu/contact-eu/write-us}} \ \underline{\text{en}}.$

FINDING INFORMATION ABOUT THE EU

Online

Information about the European Union in all the official languages of the EU is available on the Europa website (european-union.europa.eu).

EU publications

You can view or order EU publications at <u>op.europa.eu/en/publications</u>. Multiple copies of free publications can be obtained by contacting Europe Direct or your local documentation centre (<u>european-union.europa.eu/contact-eu/meet-us_en</u>).

EU law and related documents

For access to legal information from the EU, including all EU law since 1951 in all the official language versions, go to EUR-Lex (eur-lex.europa.eu).

Open data from the EU

The portal <u>data.europa.eu</u> provides access to open datasets from the EU institutions, bodies and agencies. These can be downloaded and reused for free, for both commercial and non-commercial purposes. The portal also provides access to a wealth of datasets from European countries.

The European Commission's science and knowledge service Joint Research Centre **JRC Mission** As the science and knowledge service of the European Commission, the Joint Research Centre's mission is to support EU policies with independent evidence throughout the whole policy cycle. **EU Science Hub** joint-research-centre.ec.europa.eu @EU_ScienceHub **f** EU Science Hub - Joint Research Centre in EU Science, Research and Innovation EU Science Hub EU Science

Publications Office of the European Union