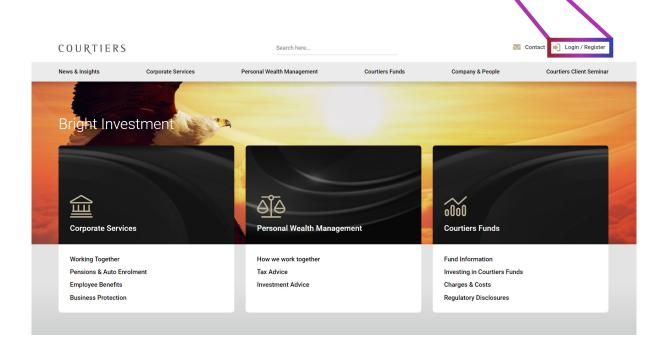


1. Visit courtiers.co.uk

2. Click login/register

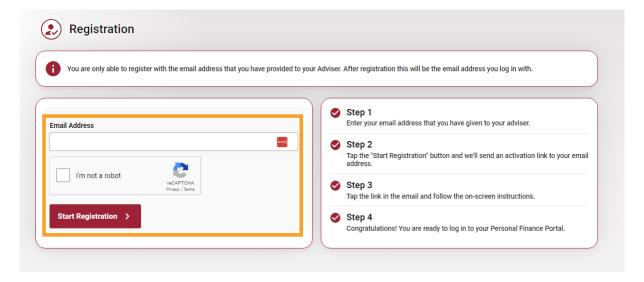




3. Hit the **Register now** button



4. Enter your **email address** (confirming you're not a robot) and hit **Start Registration**

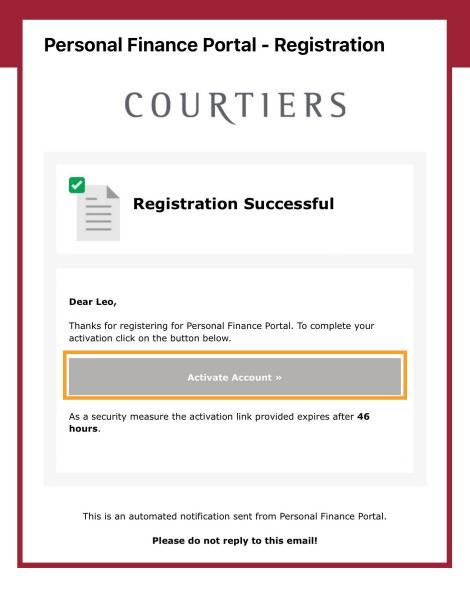


Your email address must be one you've given us previously.



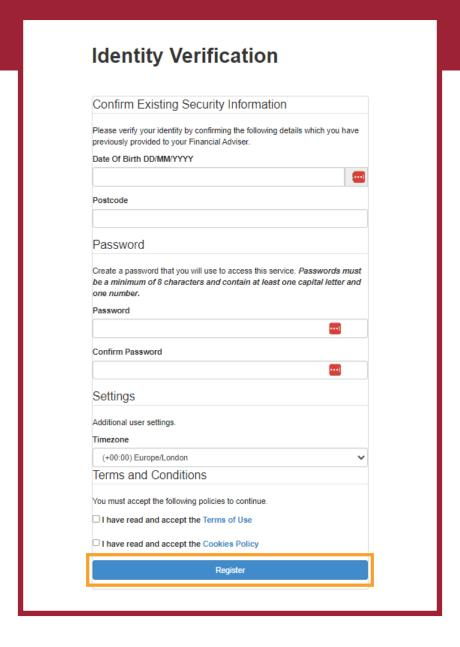
5. Check your email

6. Activate your account



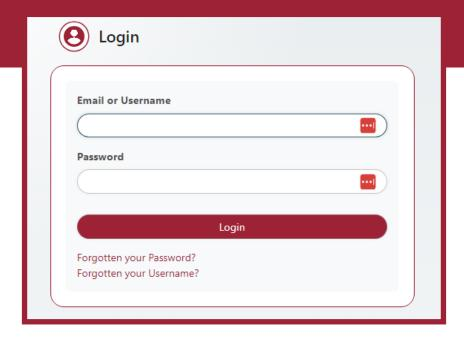


7. Verify your identity and hit Register





Congratulations! You can now login and explore the benefits of your new Personal Finance Portal









Additional Security



Optional and free – add Two-Factor Authentication





What is Two-Factor Authentication?

Two-Factor authentication (2FA) is a security feature that requires you to Authenticate your login each time with additional steps. It means that even if a third party acquires your login password, they won't be able to access your portal.

Using Two-Factor Authentication

To use 2FA you'll need an authenticator app for your smartphone. Free apps are available from various providers including Google Authenticator, DUO Authenticator or Microsoft Authenticator. While there are many other authenticator apps available, these are popular and don't cost money.

When you first access your Personal Finance Portal, you'll be asked to set up 2FA. Choose "Get Started" or "Remind me in a week" and, depending on your choice, the portal will guide you to complete 2FA setup or periodically offer you the option in future.



