

Storytime Friends WEATHER

Activity Pack for Monday, March 6

SUPPLIES: Cotton ball, grey yarn, yellow/silver/white/blue pipe cleaners, one brad, raindrop gems and glue

- 1. Cut out both circles. Push brad through center of white circle then lay on top of gray circle and push brad through center of it.
- 2. Sunny: take yellow piper cleaner and bend into a circle as shown, glue on top of sun.
- 3. Cold: take small piece of cotton to shape into foam and glue onto top of hot chocolate cup.
- 4. Windy: bend white and blue pipe cleaners into loose coils and glue them below windy cloud. Take a small piece of cotton and glue over top of end of pipe cleaners.
- 5. Cloudy: glue remaining cotton ball onto cloud.
- 6. Rain or Storm: glue on rain gems, then bend silver pipe cleaner into thunderbolt shape, glue it and the grey yarn on cloud. Let dry.
- 7. Turn the top circle each day to reflect Today's Weather Report.

How's the Weather Song

Sing the version that fits Today's Weather Report

How's the weather? (parent) **IT'S SUNNY.** (child) (repeat x2)

It's **SUNNY** today. (parent and child)

How's the weather? (parent) IT'S RAINY. (child) (repeat x2)

It's **RAINY** today. (parent and child)

How's the weather? (parent) **IT'S CLOUDY**. (child) (repeat x2)

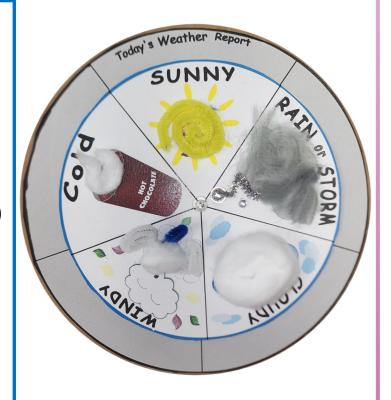
It's **CLOUDY** today. ((parent and child)

How's the weather? (parent) IT'S WINDY. (child) (repeat x2)

It's **WINDY** today. (parent and child)


How's the weather? (parent) IT'S COLD. (child) (repeat x2)

It's **COLD** today. (parent and child)



osceolalibrary.org

Checkout these weather books for kids!
























DID YOU KNOW? Despite their cotton-like appearance, clouds are made from billions of tiny droplets of water.