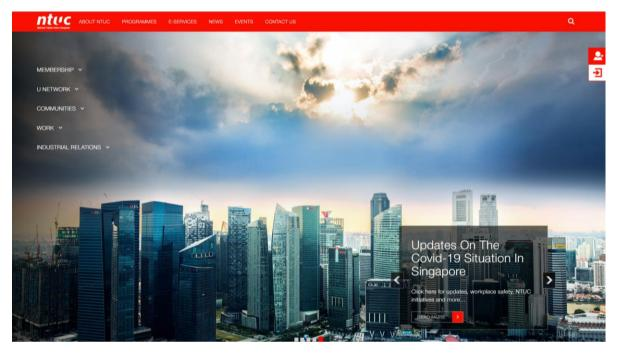


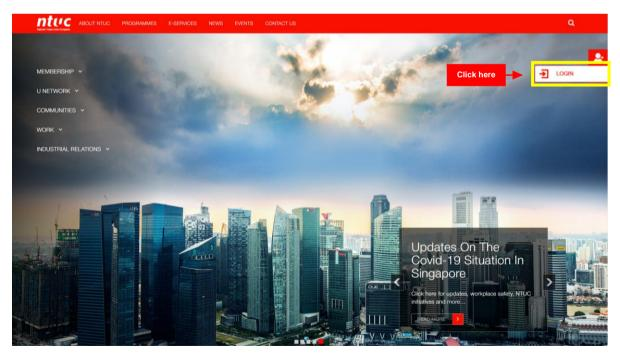
Step 1: Navigate to the site

- Navigate to U Portal here
- You will be directed to the homepage as shown below



Step 2: Login

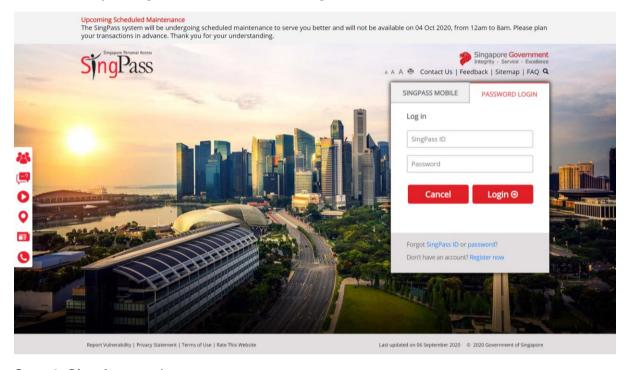
• Hover over the red arrow and click "LOGIN"





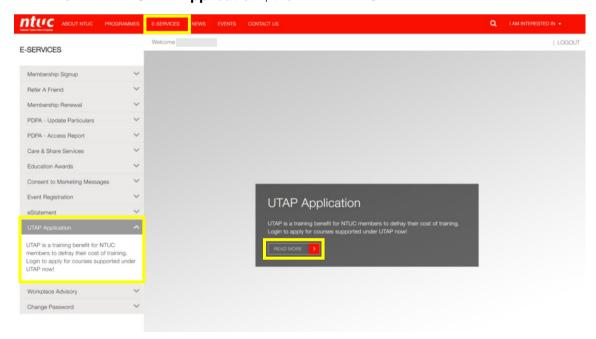
Step 3: Enter login details

- You will be directed to the SingPass login page
- Enter your login details and click on "Login"



Step 4: Sign-in complete

- Once you have logged in successfully, click on "E-SERVICES" at the top of the page, and you will be led to the page below
- Click onto "UTAP Application", then "READ MORE"

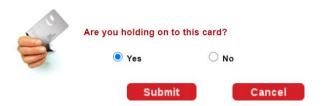




Step 5: Declaration of membership

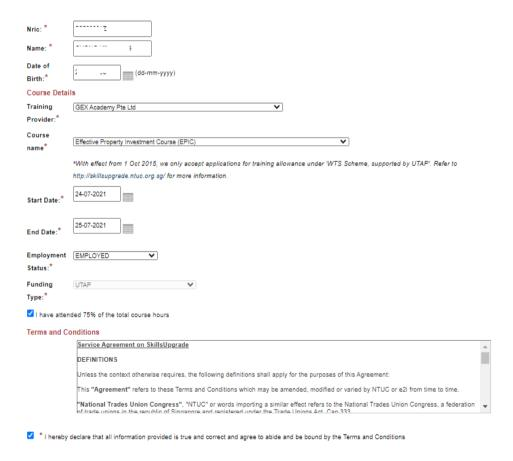
 You will be prompted to declare your membership. Click "Yes", followed by "Submit".

Membership Declaration



Step 6: Inputting required course details

- Training Provider: GEX Academy Pte. Ltd.
- Course name: Please select the specific course name based on the amount that you have initially paid for
- Click "Submit"

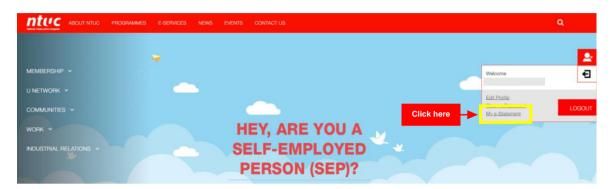


Please be informed that processing of claim will take about 4 to 6 weeks.



Checking your UTAP balance

To check on your UTAP Balance, click onto "My e-Statement" on the right side of the page after you have login



Your UTAP Balance will be reflected - below

